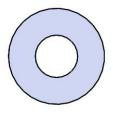


5/28/2019 Page 1 of 6

HARDWARE



3/8" x 1-1/4" MACHINE BOLT



3/8" FLAT WASHER



3/8" KEPNUT



5/28/2019 Page 2 of 6

ULTRA SITE PRODUCT SPECIFICATIONS

69S-HS6 6' CANTILEVER INGROUND MOUNT BENCH

Seat: Is fabricated from 1 ½" x ¼" flat steel strips. Reinforced with 1/4" thick support ribs. End Planks are made from 1-1/2" x 3-1/2" steel oval tubing.

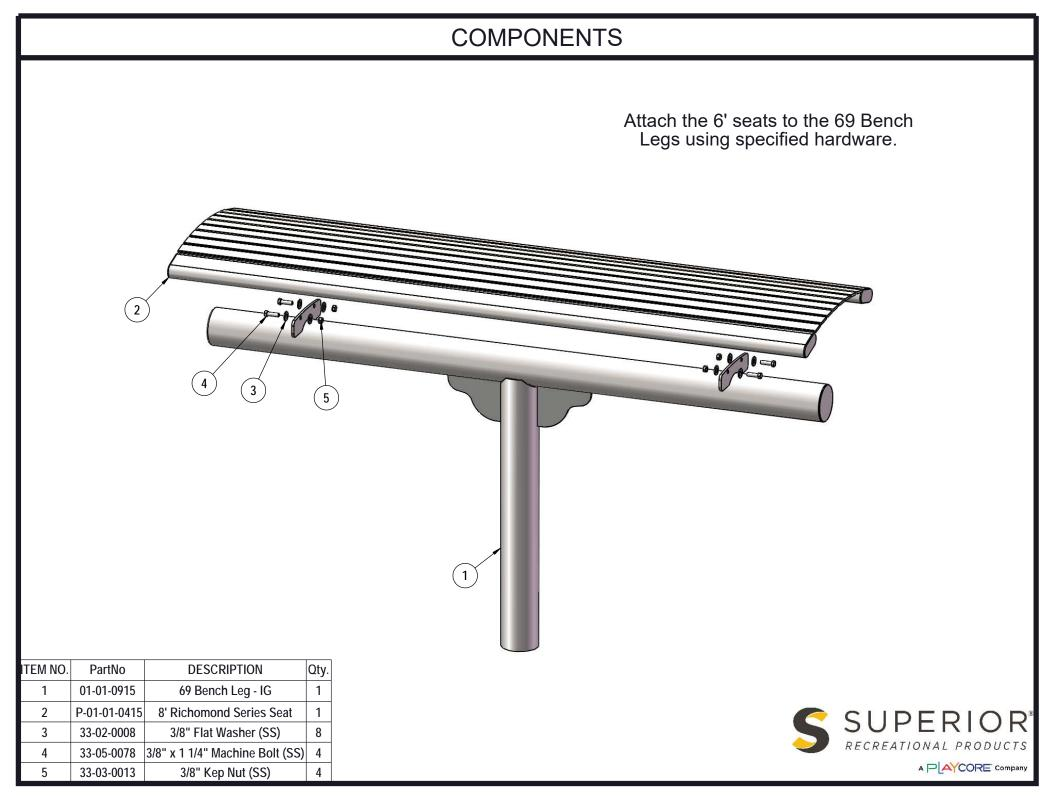
Frame: 4" diameter x 11 gauge structural steel tubing. Attachment plates are 1/4" thick flat steel. Surface Mount (SM) plates are made from 1/2" thick flat steel. All electrically MIG welded.

Coating: Steel is sandblasted to near white condition. Coated with zinc rich epoxy primer and top coated with electrostatic powder coat, oven cured.

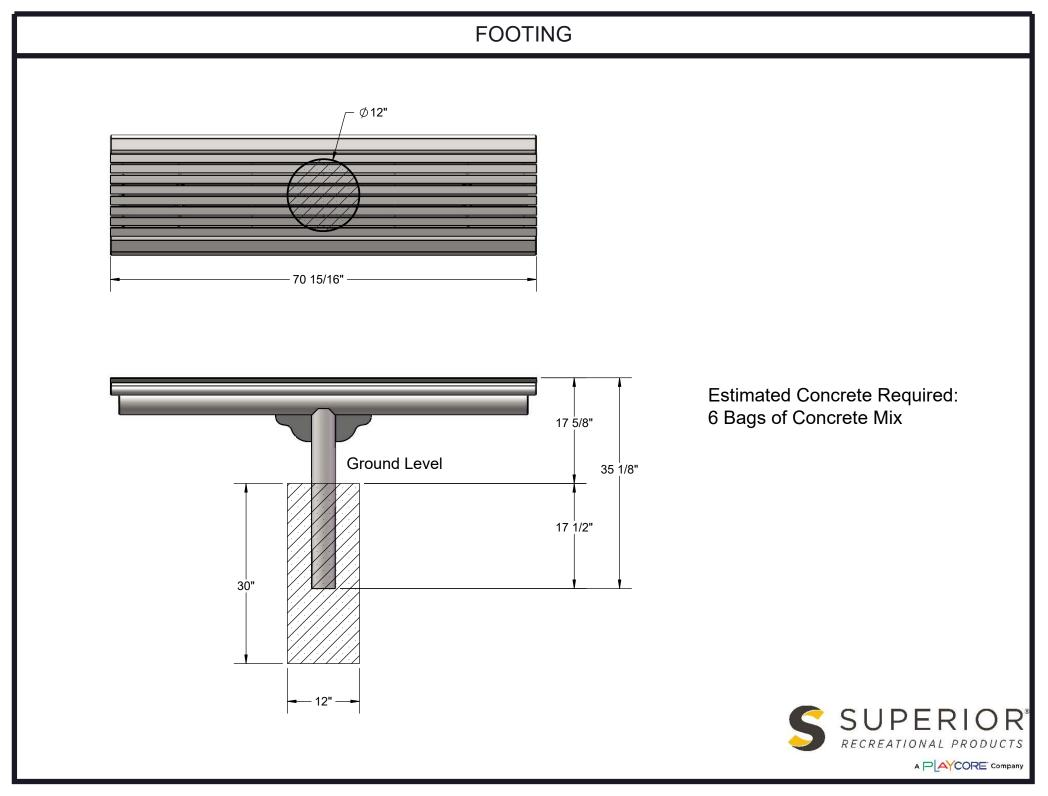
Dimensions: 6' inground mounted bench without back. Seat is 20" wide x 71" long. Seat height is 17-5/8" from the ground to the top of the seat. The overall dimensions are 71" x 20" x 35-1/8"



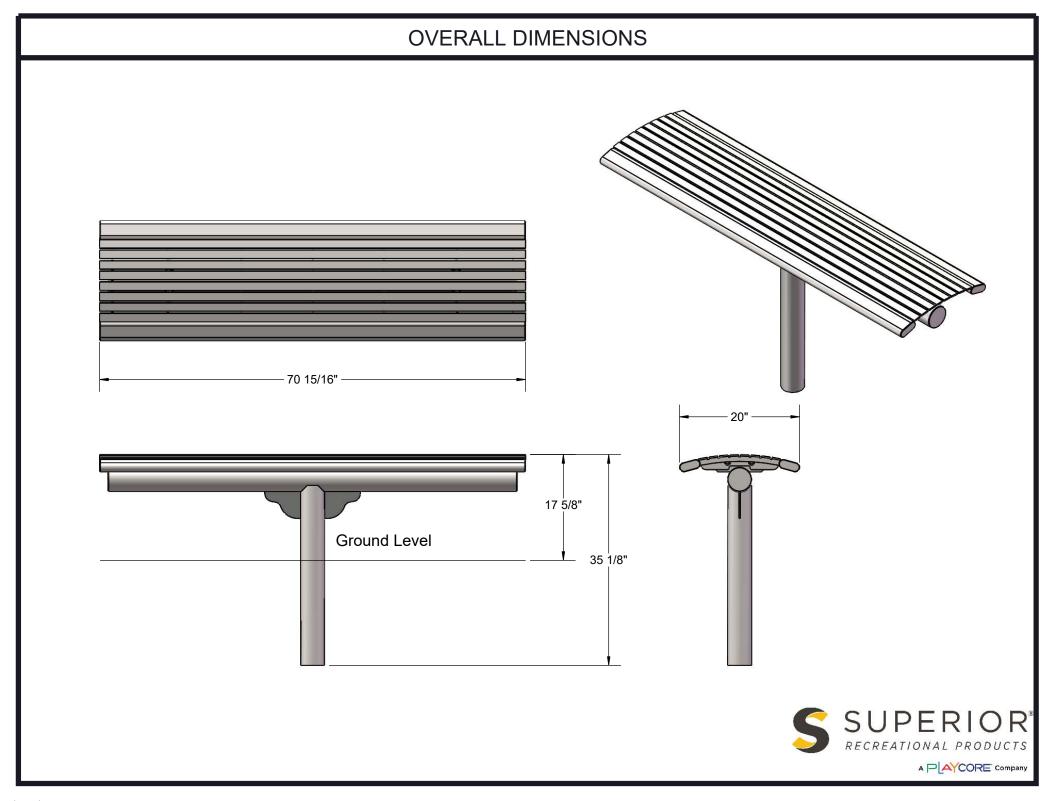
5/28/2019 Page 3 of 6



5/28/2019 Page 4 of 6



5/28/2019 Page 5 of 6



5/28/2019 Page 6 of 6