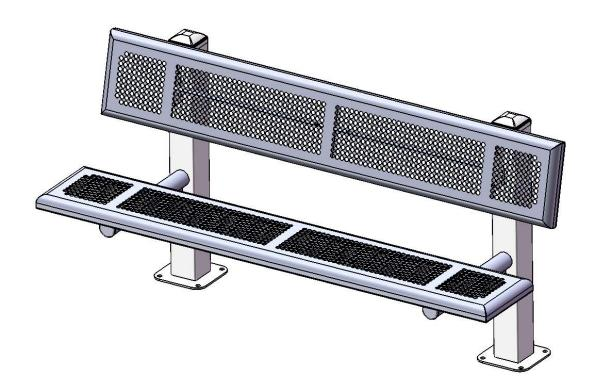
Site Amenities

BY SUPERIOR RECREATIONAL PRODUCTS



Model # B6WBPERFD4-4SM



3/11/2019 Page 1 of 7

HARDWARE



5/16" x 1" Machine Bolt



5/16" Washer



5/16" Kep Nut



3/11/2019 Page 2 of 7

PRODUCT SPECIFICATIONS

B6WBPERFD4-4SM SINGLE SIDED SURFACE MOUNT BENCH WITH BACK

Seats & Back: Seats shall have a $1\frac{1}{2}$ " radius edge, fabricated from a 14 ga. plate. Holes are precision punched at 5/8" diameter. 7 gauge x 1-1/2" flat bar center support and mounting bracket understructure. Electrically MIG welded.

Coating: Oven fused functionalized polyethylene copolymer-based thermoplastic. Fluidized bed coating application with superior mechanical performance, impact resistance and UV-stability.

Frame: The main post is fabricated from 4 x 4 x 11 gauge square tubing. 2-3/8" O.D. x 12 gauge pre-galvanized structural steel tubing seat support. Seat arms are supported by a 1/4" thick, 6" gusset. Tube ends are pre-galvanized steel capped. Seat and back mounting points are 7 gauge x 1-1/2" die stamped steel flat bar. All electrically MIG welded.

Frame Coating: Electrostatic powder coated application oven cured.

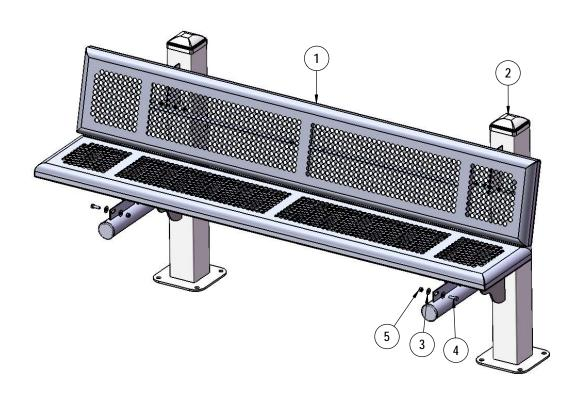
Hardware: All stainless steel hardware fasteners.

Dimensions: 6' bench surface mount with back. Seat and back are 12-1/8" wide x 72-1/8" long. Seat height is 18". Seat back height is 36". Total depth of seat with back is 25".



3/11/2019 Page 3 of 7

COMPONENTS



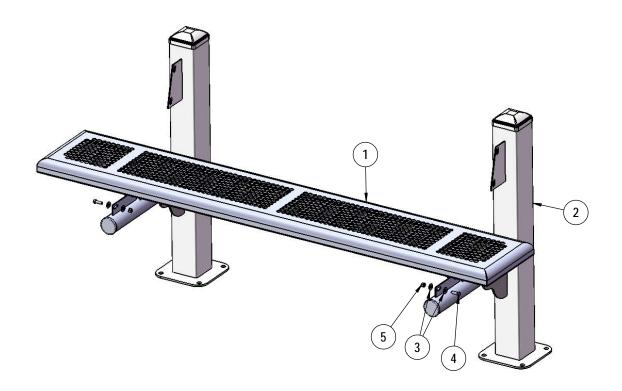
ITEM NO.	PartNo	DESCRIPTION	QTY.
1	T-PR72-S	6' Punched Rolled Seat	2
2	P-V961SM	961 Vinyl Surface Mount Leg	2
3	33-02-0007	5/16" SS Washer	16
4	33-05-0029	5/16" x 1" Machine Bolt (SS)	8
5	33-03-0012	5/16" Kep Nut (SS)	8

Optional Surface Mount Hardware: 3/8" x 3-1/2" Concrete Expansion Anchor Bolts (Not Included)



3/11/2019 Page 4 of 7

STEP 1

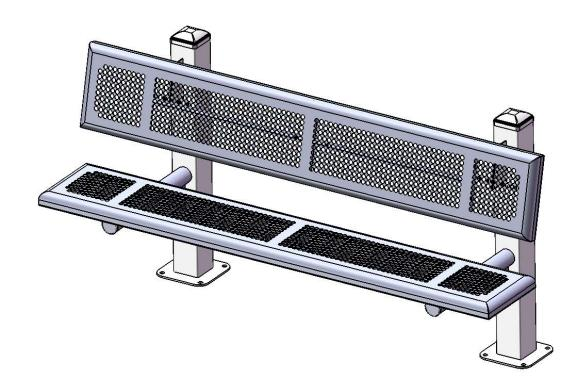


Attach the 6' Seat to the Legs using specified hardware.



3/11/2019 Page 5 of 7

STEP 2



Repeat Step 1 for the back.



3/11/2019 Page 6 of 7

OVERALL DIMENSIONS - 72" 25" 35 9/16" 18 9/16" SUPERIOR® RECREATIONAL PRODUCTS A PLAYCORE Company

3/11/2019 Page 7 of 7