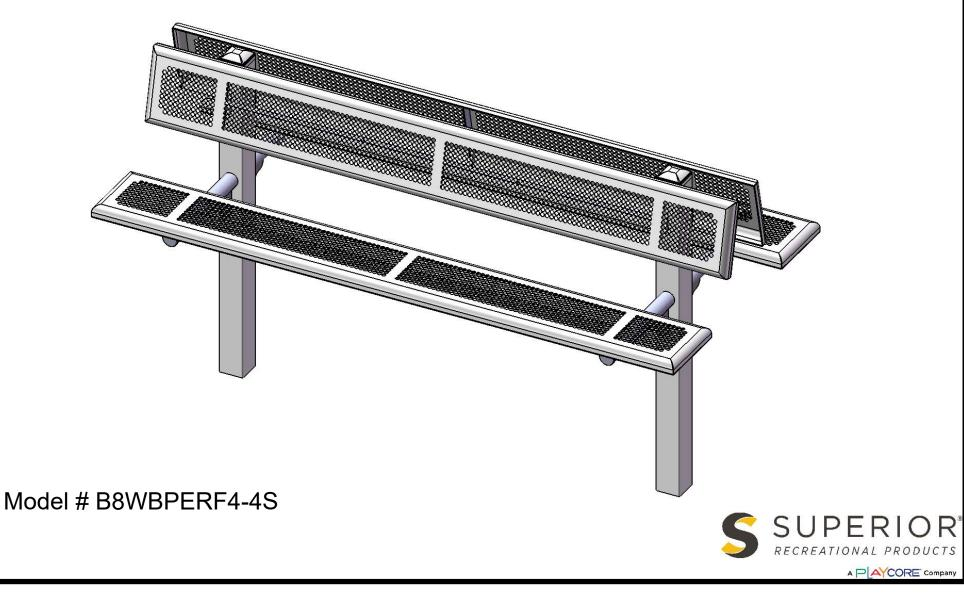



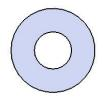
BY SUPERIOR RECREATIONAL PRODUCTS



HARDWARE



5/16" X 1" Machine Bolt



5/16" Washer



5/16" Kep Nut



PRODUCT SPECIFICATIONS

B8WBPERF4-4S DOUBLE SIDED INGROUND MOUNT BENCH WITH BACK

Seats & Back: Seats shall have a 1 1/2" radius edge, fabricated from a 14ga plate. Holes are precision punched at 5/8" diameter. 7 gauge x 1-1/2" flat bar center support and mounting bracket understructure. Electrically MIG welded.

Coating: Oven fused functionalized polyethylene copolymer-based thermoplastic. Fluidized bed coating application with superior mechanical performance, impact resistance and UV-stability.

Frame: The main post is fabricated from 4 x 4 x 11 gauge square tubing. 2-3/8" O.D. x 12 gauge pre-galvanized structural steel tubing seat support. Seat arms are supported by a 1/4" thick, 6" gusset. Tube ends are pre-galvanized steel capped. Seat and back mounting points are 7 gauge x 1-1/2" die stamped steel flat bar. All electrically MIG welded.

Frame Coating: Electrostatic powder coated application oven cured.

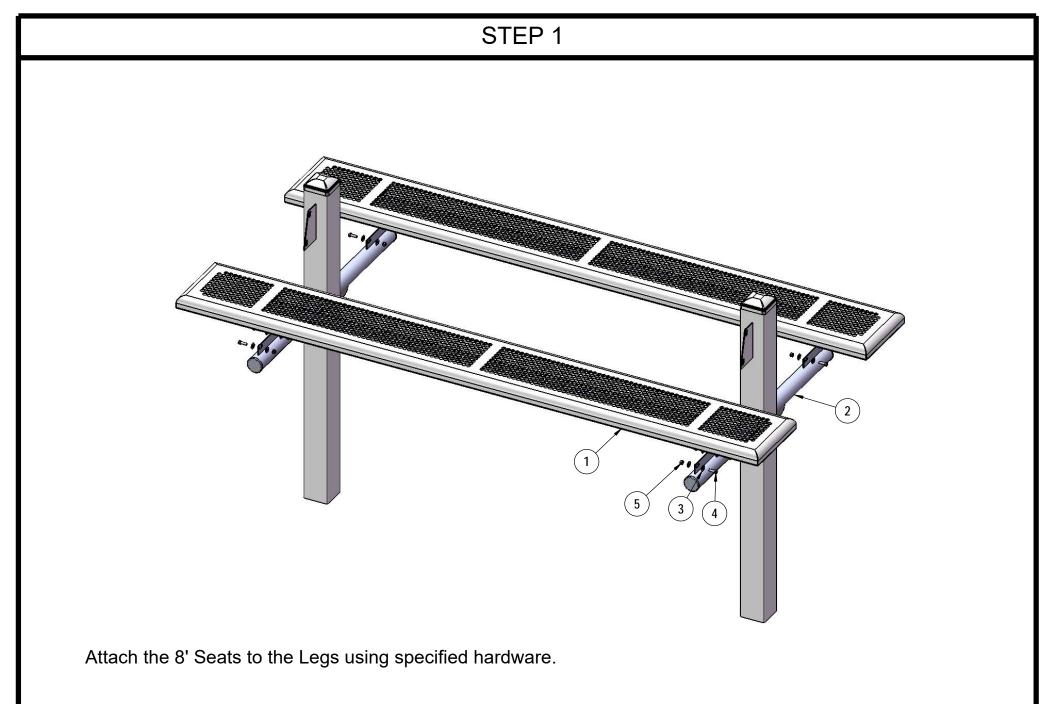
Hardware: All stainless steel hardware fasteners.

Dimensions: 8' bench inground mount with back. Seats and backs are 12" wide x 96" long. Seat height is 18". Seat back height is 36". Total depth of seat with back is 46".

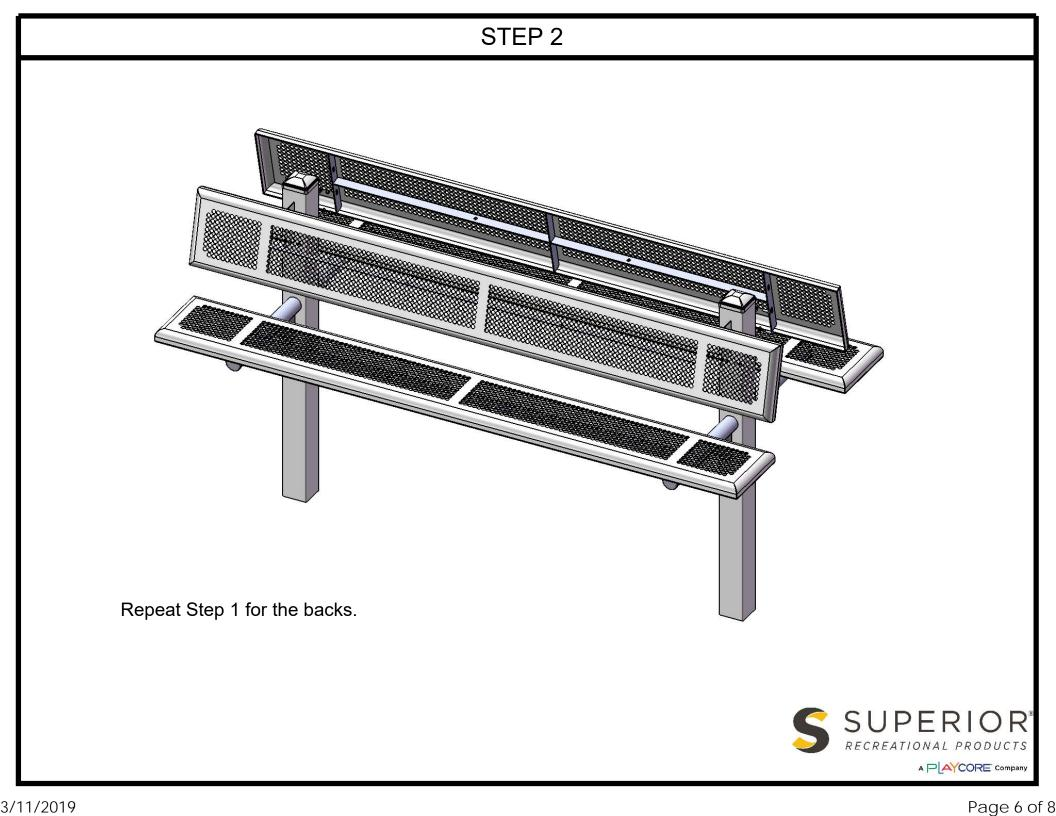


COMPONENTS

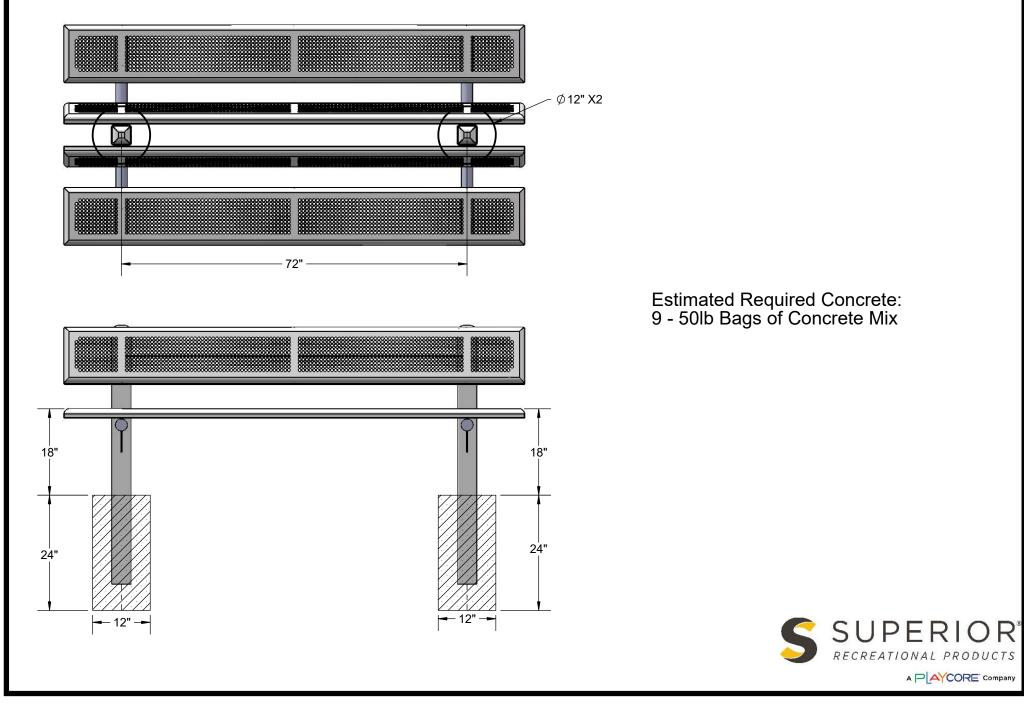
| ITEM NO. PartNo DESCRIPTION QTY. | |
|---|--|
| 1 T-PR96-S 8' Punched Rolled Seat 4 | |
| 2 P-V962S 962 Vinyl Inground Leg 2 | |
| 2 P-V962S 962 Vinyl Inground Leg 2 3 33-02-0007 5/16" SS Washer 32 4 33-05-0029 5/16" x 1" Machine Bolt (SS) 16 | |
| | |
| 5 33-03-0012 5/16" Kep Nut (SS) 16 | |







FOOTINGS



OVERALL DIMENSIONS

