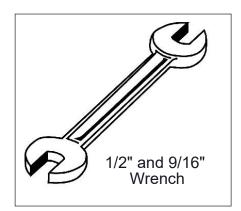


1/3/2019 Page 1 of 8

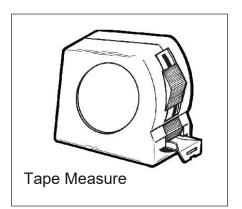
# **HARDWARE** 3/8" Flat Washer 5/16" x 1-1/4" Lag Bolt 3/8" x 2-1/2" Button Head Allen Bolt 3/8" Flange Nut 5/16" Flat Washer SUPERIOR® RECREATIONAL PRODUCTS A PLAYCORE Company

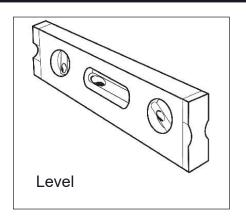
1/3/2019 Page 2 of 8

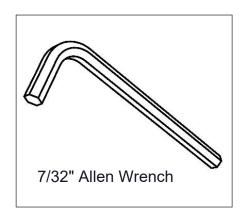
## **TOOLS REQUIRED**













#### PRODUCT SPECIFICATIONS

## B6CC CASCADES RECYCLED BENCH WITHOUT BACK

Seats: Seats dimensions are 26-1/2" x 72". 2x4 planks are made from a minimum of 96% post-consumer or post-industrial recycled plastic. Contains UV stabilizers to prevent fading. Reinforced with 1/8" x 3" flat strip and 1-5/16" tube. Electrically MIG welded.

Frame: Legs are cast aluminum.

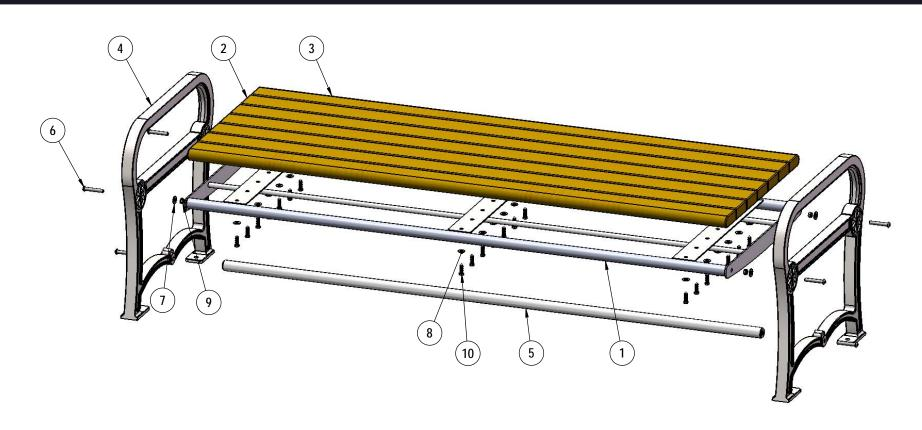
Seat & Frame Coating: Oven fused functionalized polyethylene copolymer-based thermoplastic. Fluidized bed coating application with superior mechanical performance, impact resistance and UV-stability.

Hardware: All stainless steel hardware fasteners.

Dimensions: 6' portable/surface mount bench without back. Seats are 26-1/2" wide x 72" long. Seat height is 18" from the ground to the top of the seat. The overall dimensions are 76" x 28" x 25".



## **INSTRUCTIONS**



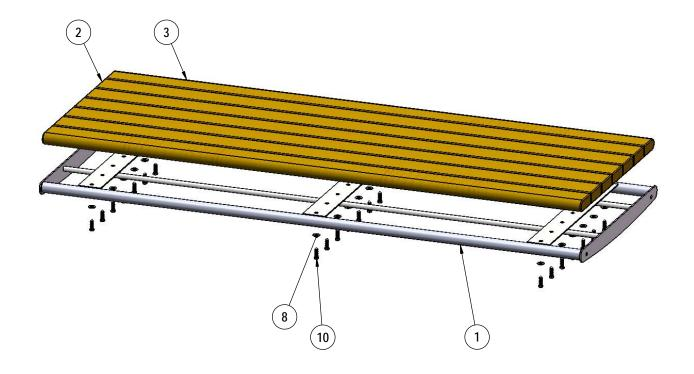
ITEM NO.	PartNo	DESCRIPTION	Qty.
1	01-01-0527	6' Recycled Flat Contour Frame - Welded	1
2	BRN72-2x4-LB, CDR72-2x4-LB, GRN72-2x4-LB, or GRY72-2x4-LB	2 x 4 Brown Recycled Bench Plank-Lag Bolts (6'), 2 X 4 Cedar Recycled Bench Plank-Lag Bolts (6'), 2 x 4 Green Recycled Bench Plank-Lag Bolts(6'), or 2 x 4 Grey Recycled Bench Plank-Lag Bolts (6')	5
3	BRN72-2x4B-LB, CDR72-2x4B-LB, GRN72-2x4B-LB, or GRY72-2x4B-LB	2 x 4 Brown Recycled Bench Bullnose Plank-Lag Bolts (6'), 2 X 4 Cedar Recycled Bench Bullnose Plank-Lag Bolts(6'), 2 x 4 Green Recycled Bench Bullnose Plank-Lag Bolts (6'), or 2 x 4 Grey Recycled Bench Bullnose Plank-Lag Bolts (6')	2
4	11-01-CAST4	968 Casted Aluminum Frame (Contoured Flat Bench)	2
5	01-01-0498	72" Support Bar	1
6	33-06-0093	3/8"-16 x 2-1/2" Button Head Bolt (SS)	6
7	33-02-0008	3/8" Flat Washer (SS)	4
8	33-02-0007	5/16" SS Washer	21
9	33-03-0013	3/8" Kep Nut (SS)	4
10	33-05-0034	5/16" x 1-1/4" lag bolt, SS	21

Recommended Surface Mount Hardware: 3/8" x 3-1/2" Concrete Expansion Anchor Bolts (Not Included)



1/3/2019 Page 5 of 8

## **INSTRUCTIONS**

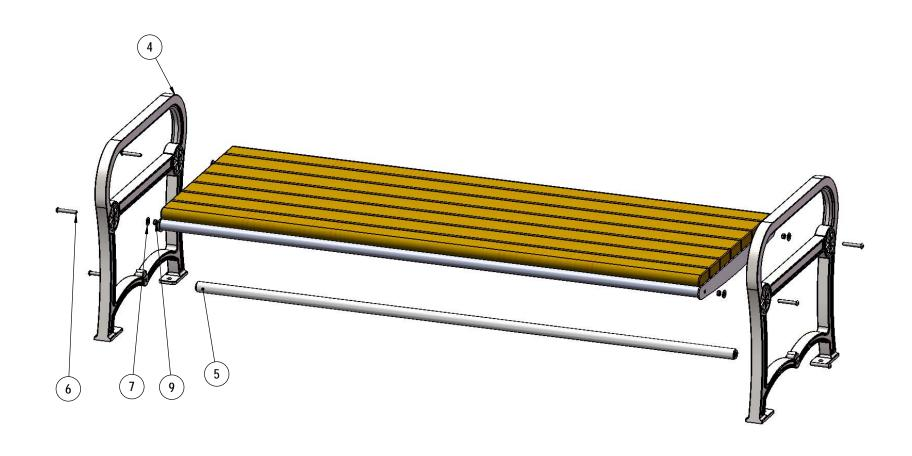


Attach the 6' Recycled Planks to the Seat Frame using the specified hardware.



1/3/2019 Page 6 of 8

## **INSTRUCTIONS**

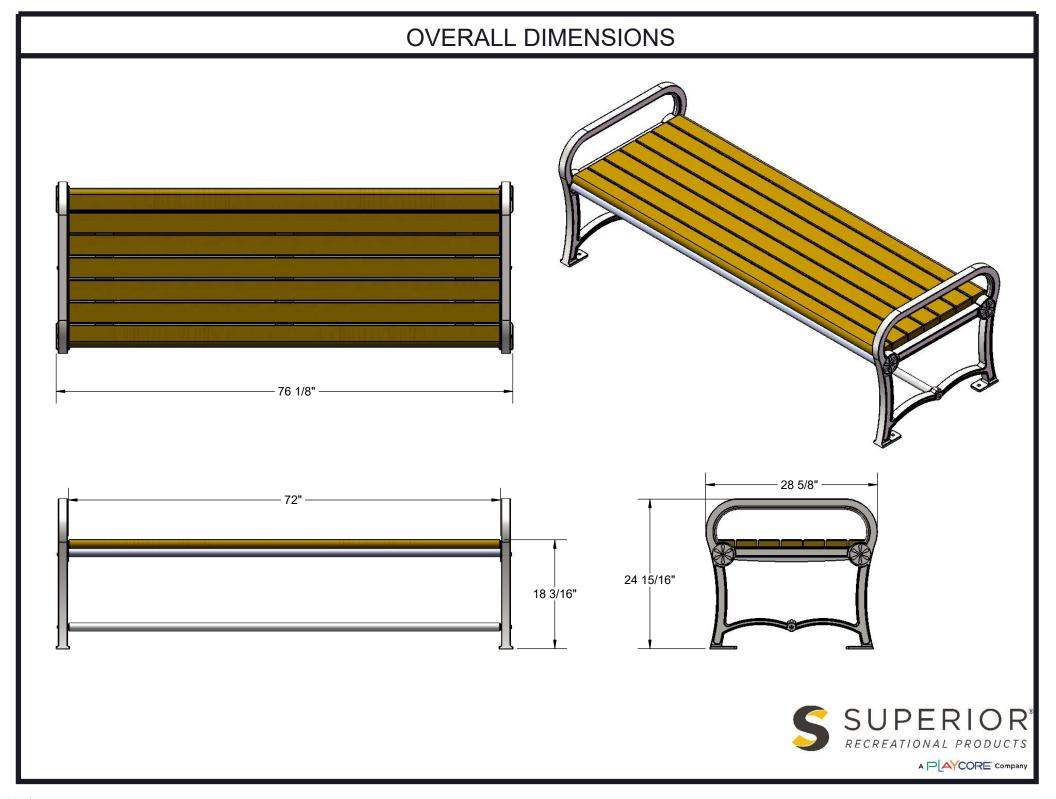


Attach the 6' Seat Frame and Support Bar to the Cast End Frames using the specified hardware.



A PLAYCORE Company

1/3/2019 Page 7 of 8



1/3/2019 Page 8 of 8