
Site Amenities

BY SUPERIOR RECREATIONAL PRODUCTS



Model # B6PERFSM

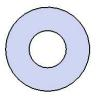


3/14/2019 Page 1 of 5

HARDWARE



5/16" x 1" Machine Bolt



5/16" Washer



5/16" Kep Nut



3/14/2019 Page 2 of 5

PRODUCT SPECIFICATIONS

B6PERFSM SURFACE MOUNT BENCH WITHOUT BACK

Seat: Seats shall have a 1 $\frac{1}{2}$ " radius edge, fabricated from a 12 ga. plate with a bottom lip for added strength. Holes are precision punched at 5/8" diameter. 7 gauge x 1-1/2" flat bar center support and mounting bracket understructure. Electrically MIG welded.

Coating: Oven fused functionalized polyethylene copolymer-based thermoplastic. Fluidized bed coating application with superior mechanical performance, impact resistance and UV-stability.

Frame: 2-3/8" O.D. x 12 gauge pre-galvanized structural steel tubing. Tube ends are pre-galvanized steel capped. Seat mounting points are 7 gauge x 1-1/2" die stamped steel flat bar. Cross braces are 1.029 O.D. x 15 gauge pre-galvanized structural steel tubing. All electrically MIG welded.

Frame Coating: Electrostatic powder coated application oven cured.

Hardware: All stainless steel hardware fasteners.

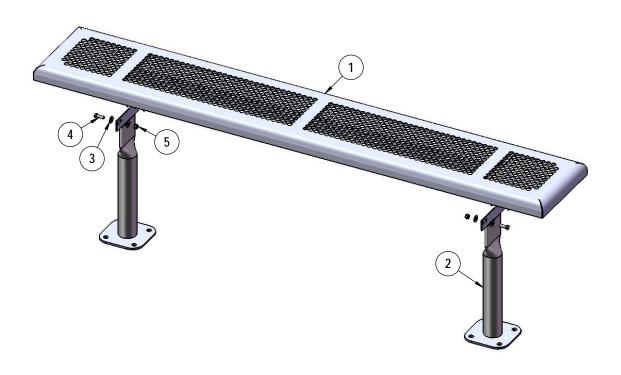
Dimensions: 6' bench surface mount without back. Seats are 12" wide x 72" long. Seat height is 18-1/2". Total depth of bench is 12".



3/14/2019 Page 3 of 5

COMPONENTS

Attach the 6' Punched Rolled Seat to the Legs using specified hardware.

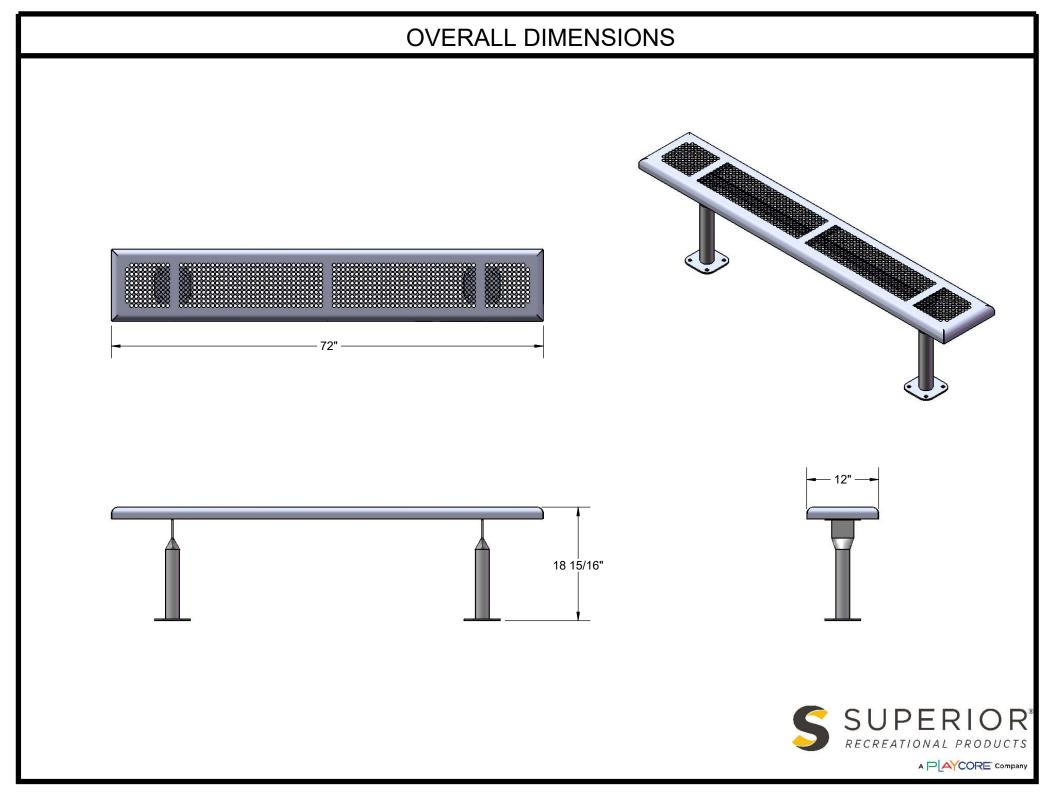


ITEM NO.	PartNo	DESCRIPTION	QTY
1	T-PR72-S	6' Punched Rolled Seat	1
2	P-V942SM	942SM VINYL LEG	2
3	33-02-0007	5/16" SS Washer	8
4	33-05-0029	5/16" x 1" Machine Bolt (SS)	4
5	33-03-0012	5/16" Kep Nut (SS)	4

Recommended Surface Mount Hardware: 3/8" x 3-1/2" Concrete Expansion Anchor Bolts (Not Included)



3/14/2019 Page 4 of 5



3/14/2019 Page 5 of 5