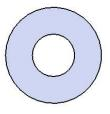


1/3/2019 Page 1 of 7

HARDWARE



3/8" x 1-1/2" MACHINE BOLT



3/8" FLAT WASHER

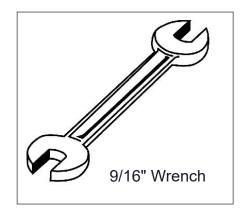


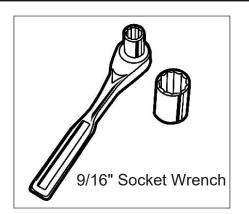
3/8" KEPNUT

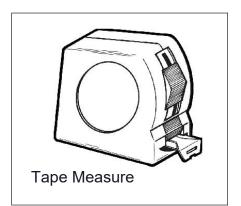


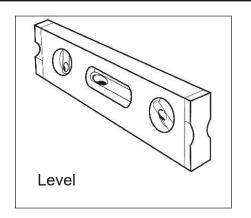
1/3/2019 Page 2 of 7

TOOLS REQUIRED











PRODUCT SPECIFICATIONS

B6WBARS-ST ARCHES INGROUND MOUNT BENCH

Seat & Back: Both are fabricated from 1 ½" x ¼" flat steel strips. Reinforced with 1/4" thick support ribs. End Planks are made from 1-1/2" x 3-1/2" steel oval tubing.

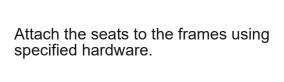
Frame: 3" x 3" square x11 gauge strucural steel tubing. All electrically MIG welded.

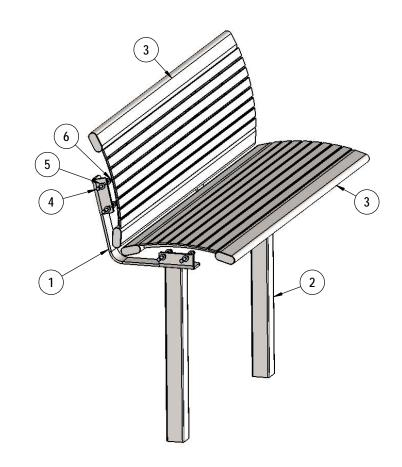
Coating: Electrostatic powder coated application oven cured.

Dimensions: 6' inground bench with back. Seat is 20" wide x 71" long. Seat height is 18" from the ground to the top of the seat. The overall dimensions are 71" x 25-11/16" x 51-5/16"



COMPONENTS

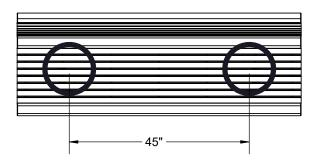


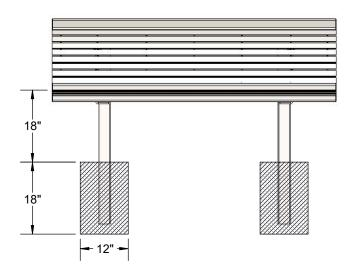


ITEM NO.	PartNo	DESCRIPTION	QTY
1	P-01-01-0412	81 Series S Leg-Right	1
2	P-01-01-0670	81 Series S Leg-Left	1
3	P-01-01-0415	6' Richmond Series Seat	2
4	33-05-0049	3/8" x 1 1/2" Machine Bolt (SS)	8
5	33-02-0008	3/8" Flat Washer (SS)	16
6	33-03-0013	3/8" Kep Nut (SS)	8



FOOTING DETAILS

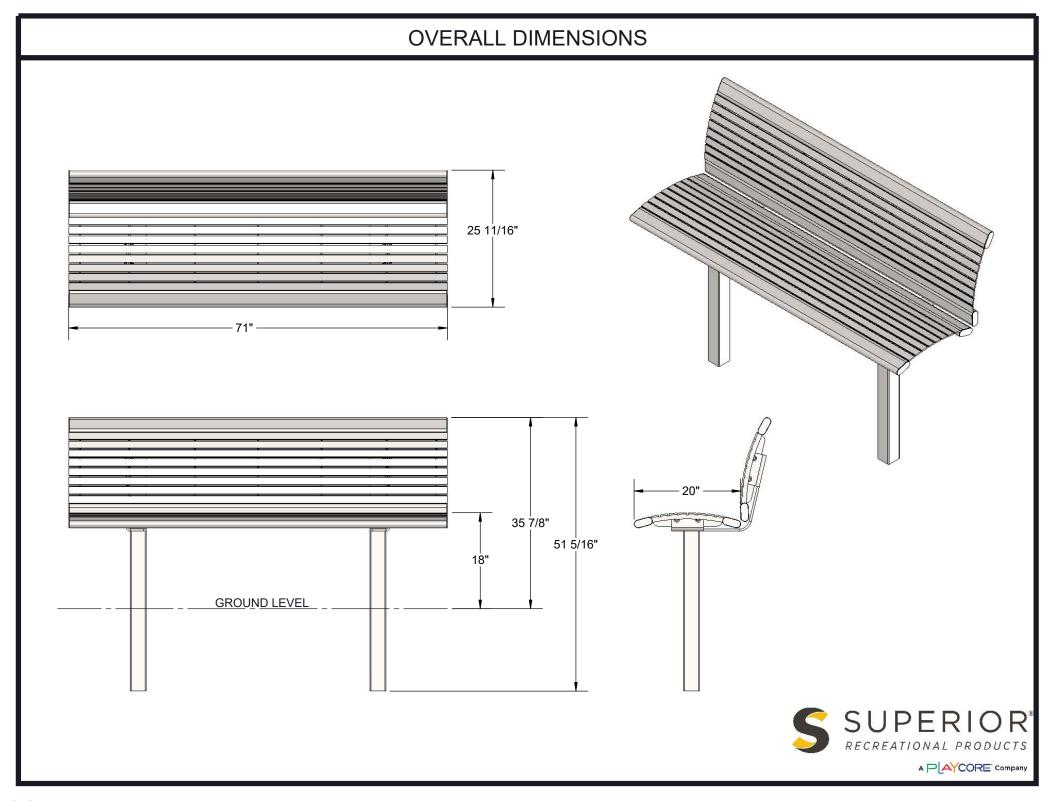




Estimated Required Concrete: 7 - 50lb Bags of Concrete Mix



1/3/2019 Page 6 of 7



1/3/2019 Page 7 of 7