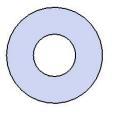


1/2/2019 Page 1 of 6

HARDWARE



3/8" x 1-1/2" MACHINE BOLT



3/8" FLAT WASHER




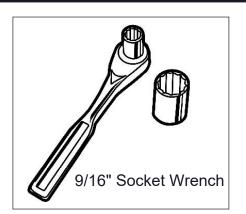
3/8" KEPNUT

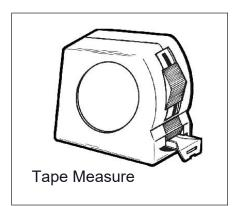


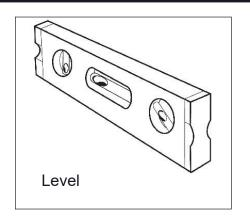
1/2/2019 Page 2 of 6

TOOLS REQUIRED











PRODUCT SPECIFICATIONS

B6WBARSM-ST ARCHES SURFACE MOUNT BENCH

Seat & Back: Both are fabricated from 1 ½" x ¼" flat steel strips. Reinforced with 1/4" thick support ribs. End Planks are made from 1-1/2" x 3-1/2" steel oval tubing.

Frame: 3" x 3" square x11 gauge strucural steel tubing. Surface Mount (SM) plates are made from 1/4" thick material. All electrically MIG welded.

Coating: Electrostatic powder coated application oven cured.

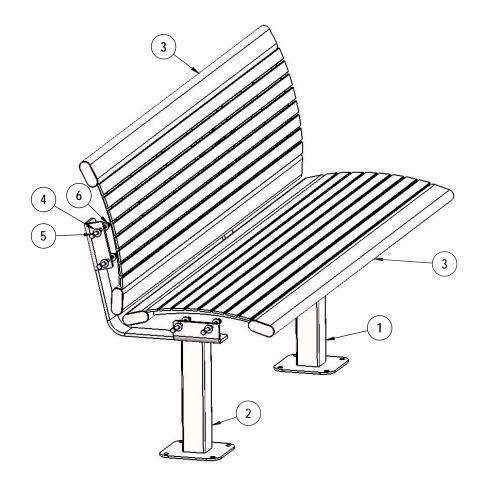
Dimensions: 6' surface mounted bench with back. Seat is 20" wide x 71" long. Seat height is 18" from the ground to the top of the seat. The overall dimensions are 71" x 25-11/16" x 35-15/16"



1/2/2019 Page 4 of 6

COMPONENTS

Attach the seats to the frames using specified hardware.

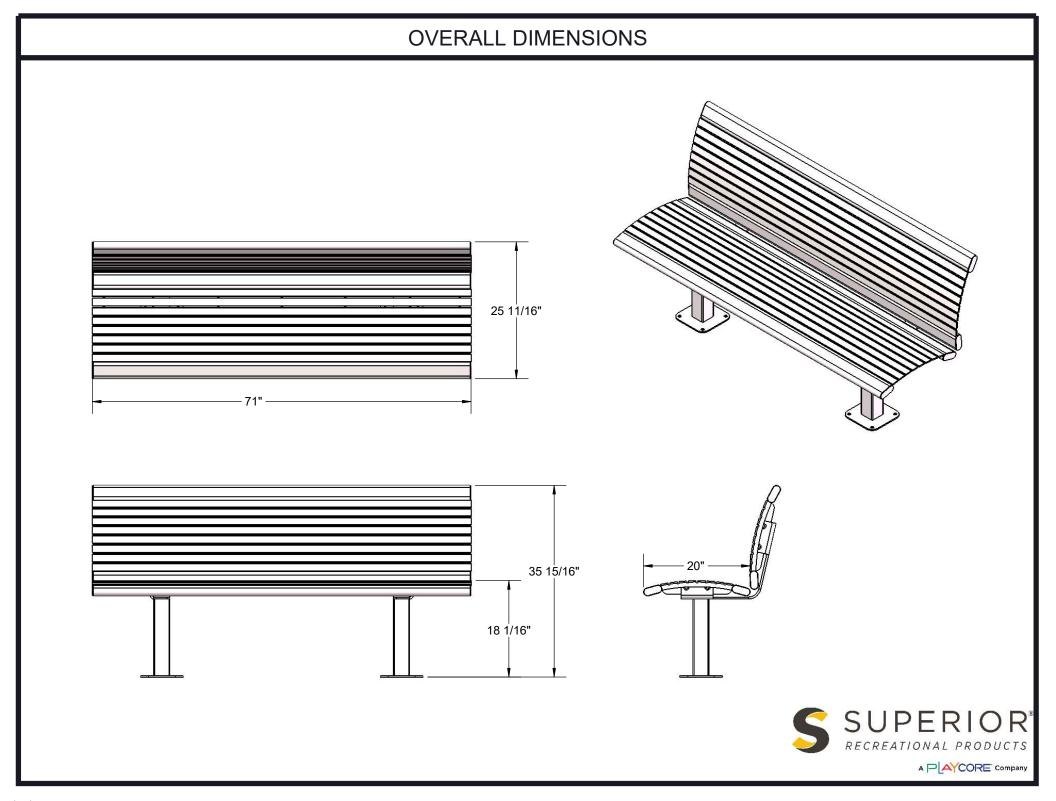


Recommended Surface Mount Hardware: 3/8" x 3-1/2" Concrete Expansion Anchor Bolts (Not Included)

ITEM NO.	PartNo	DESCRIPTION	QTY
1	P-01-01-0669	81 Series SM Leg-Left	1
2	P-01-01-0411	81 Series SM Leg-Right	1
3	P-01-01-0415	6' Richmond Series Seat	2
4	33-02-0008	3/8" Flat Washer (SS)	16
5	33-05-0049	3/8" x 1 1/2" Machine Bolt (SS)	8
6	33-03-0013	3/8" Kep Nut (SS)	8



1/2/2019 Page 5 of 6



1/2/2019 Page 6 of 6