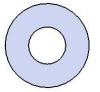


3/20/2019 Page 1 of 6

## **HARDWARE**



5/16" x 1" Machine Bolt



5/16" Washer





## PRODUCT SPECIFICATIONS

## B8WBPERFS INGROUND BENCH WITH BACK

Seats & Back: Seats shall have a 1 1/2" radius edge, fabricated from a 14ga plate. Holes are precision punched at 5/8" diameter. 7 gauge x 1-1/2" flat bar center support and mounting bracket understructure. Electrically MIG welded.

Coating: Oven fused functionalized polyethylene copolymer-based thermoplastic. Fluidized bed coating application with superior mechanical performance, impact resistance and UV-stability.

Frame: 2-3/8" O.D. x 12 gauge pre-galvanized structural steel tubing. Seat/back support is bent over a mandrel through the bend radius producing a wrinkle free bend. Tube ends are pre-galvanized steel capped. Seat mounting points are 7 gauge x 1-1/2" die stamped steel flat bar. All electrically MIG welded.

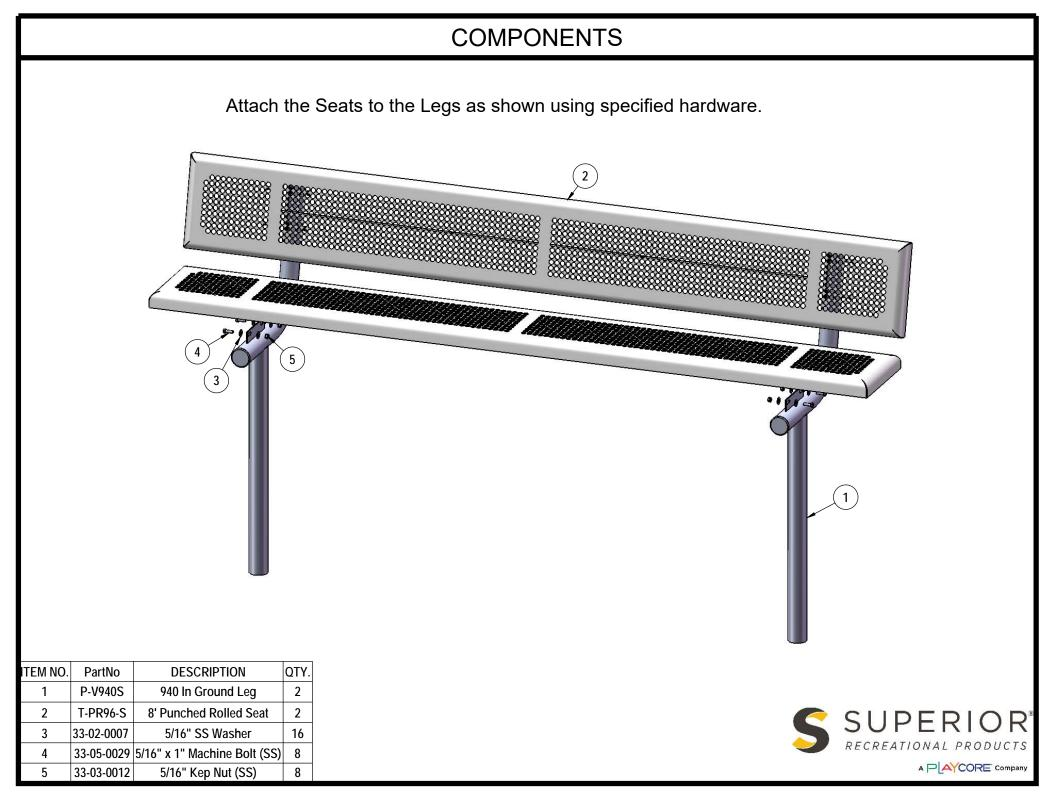
Frame Coating: Electrostatic powder coated application oven cured.

Hardware: All stainless steel hardware fasteners.

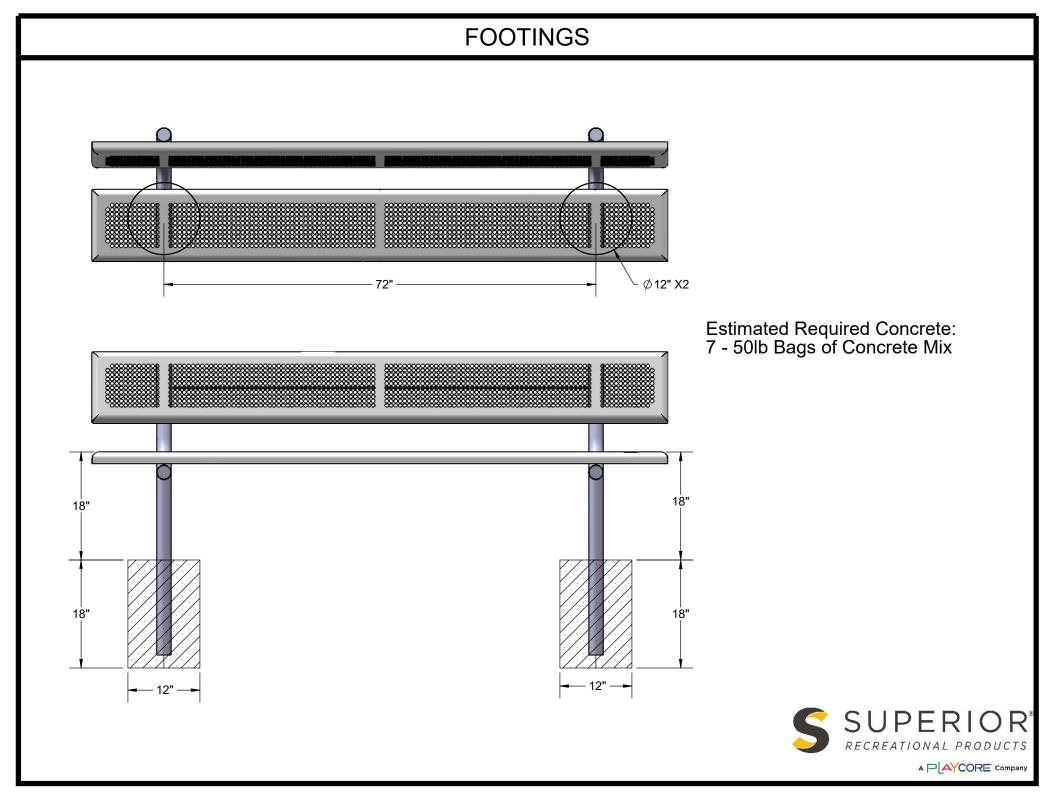
Dimensions: 8' bench inground with back. Seats and back 12" wide x 96" long. Seat height is 18", seat back height is 34-3/4". Total depth of seat with back is 22-1/4".



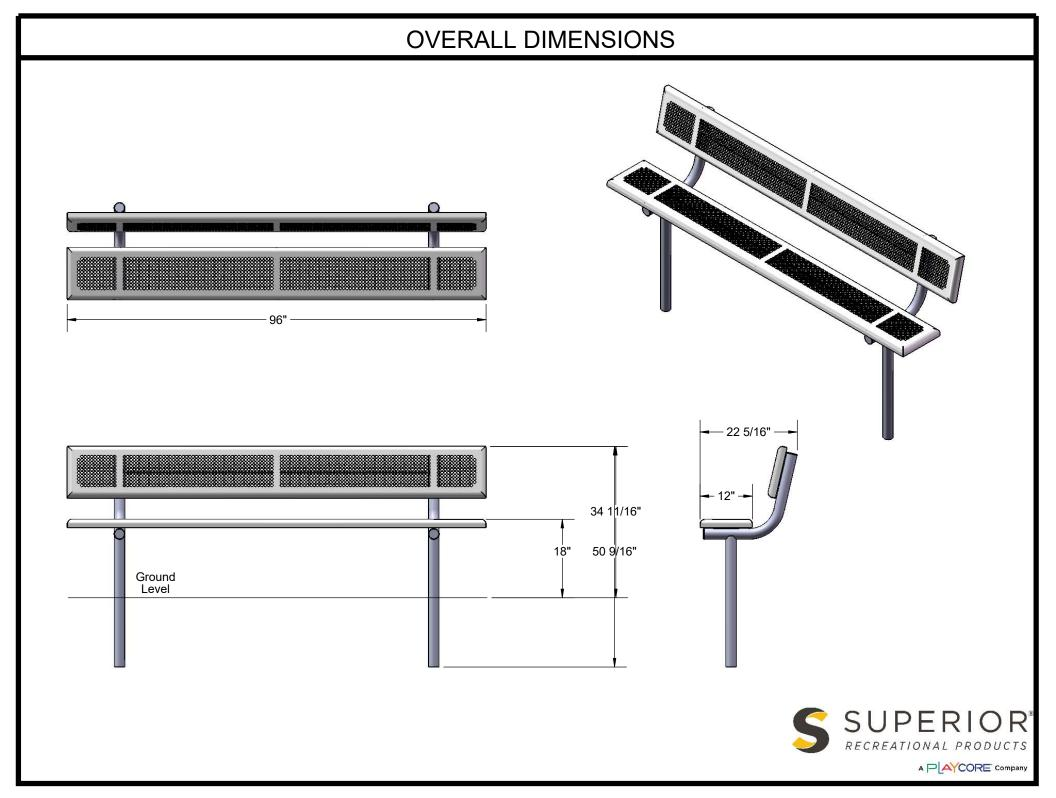
3/20/2019 Page 3 of 6



3/20/2019 Page 4 of 6



3/20/2019 Page 5 of 6



3/20/2019 Page 6 of 6