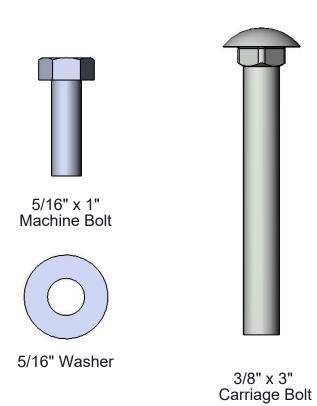


3/21/2019 Page 1 of 8

## **HARDWARE**







3/8" Kep Nut



5/16" Kep Nut



3/21/2019 Page 2 of 8

## PRODUCT SPECIFICATIONS

## B8WBULP PORTABLE BENCH WITH BACK

Seats & Back: 11 gauge die formed angle frame 1"x1-7/8" with 3" radius corners. 3/4" #9 steel expanded metal. 7 gauge x 1-1/2" flat bar center support and mounting bracket understructure. Electrically MIG welded.

Coating: Oven fused functionalized polyethylene copolymer-based thermoplastic. Fluidized bed coating application with superior mechanical performance, impact resistance and UV-stability.

Frame: 2-3/8" O.D. x 12 gauge pre-galvanized structural steel tubing. Seat/back support is bent over a mandrel through the bend radius producing a wrinkle free bend. Tube ends are pre-galvanized steel capped. Seat mounting points are 7 gauge x 1-1/2" die stamped steel flat bar. Cross braces are 1" O.D. x 16 gauge pre-galvanized structural steel tubing. All electrically MIG welded.

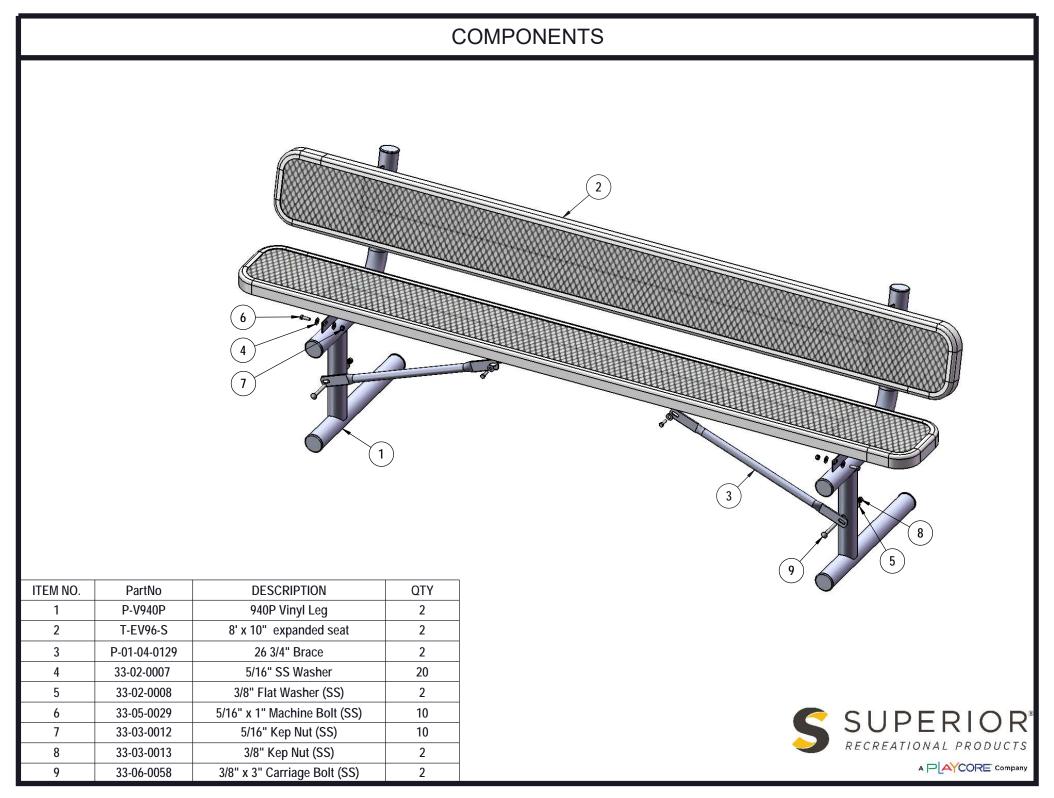
Frame Coating: Electrostatic powder coated application oven cured.

Hardware: All stainless steel hardware fasteners.

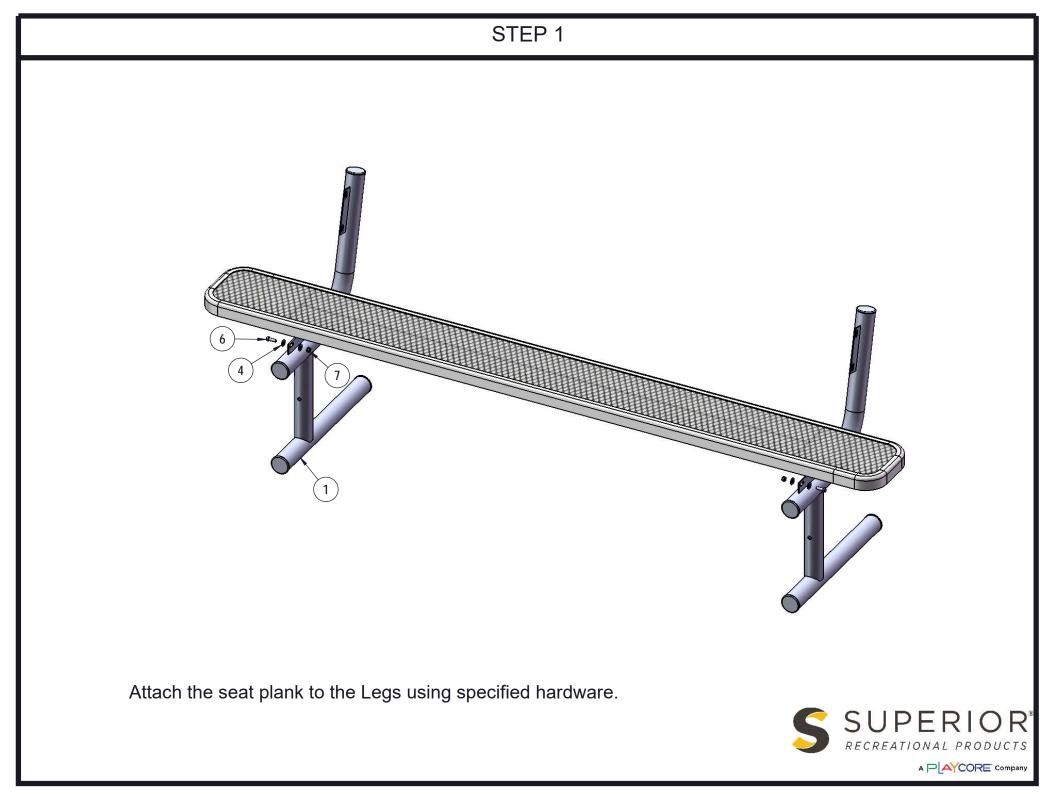
Dimensions: 8' bench portable with back. Seats and backs are 10" wide x 96" long. Seat height is 18", seat back height is 34-1/4". Total depth of seat with back is 22-3/8".



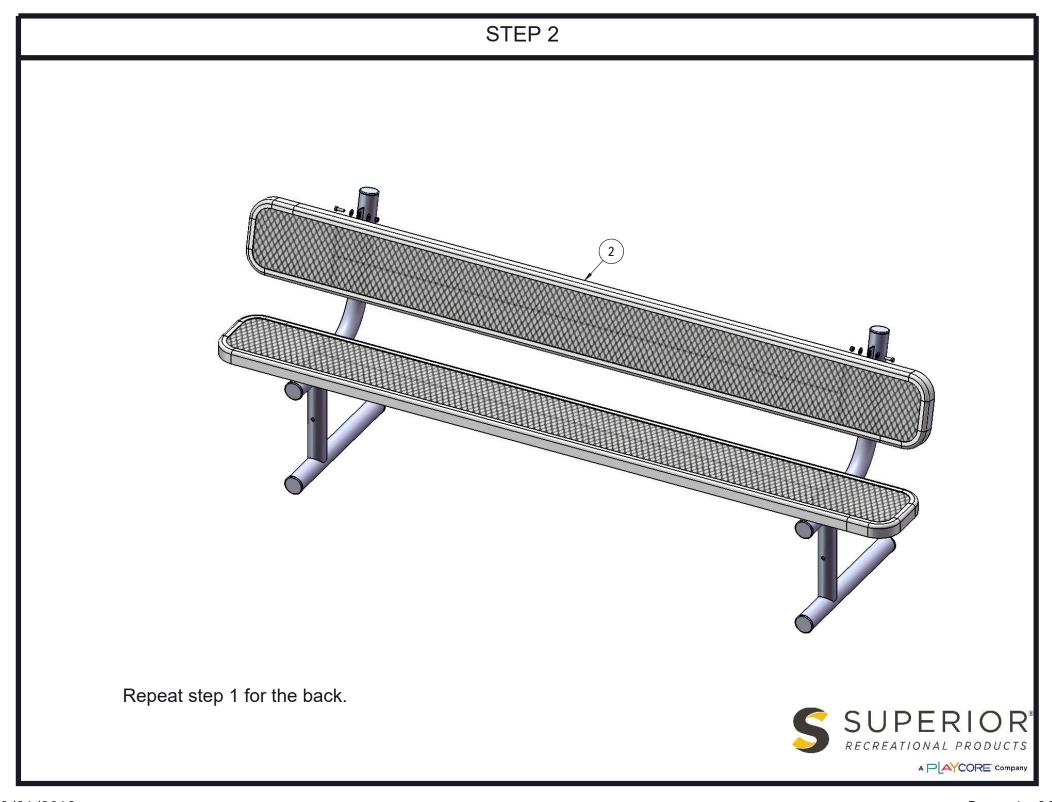
3/21/2019 Page 3 of 8



3/21/2019 Page 4 of 8

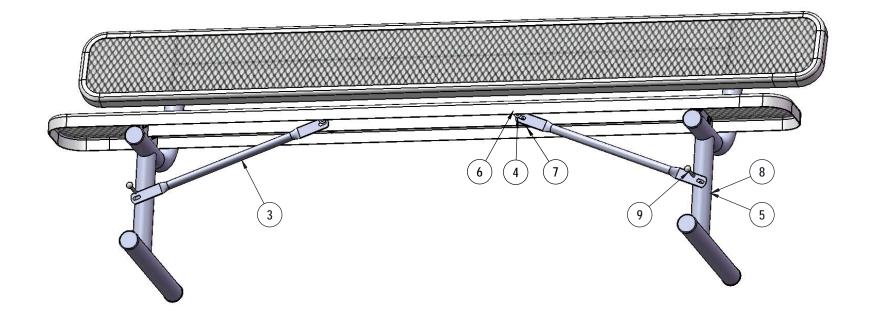


3/21/2019 Page 5 of 8



3/21/2019 Page 6 of 8

## STEP 3

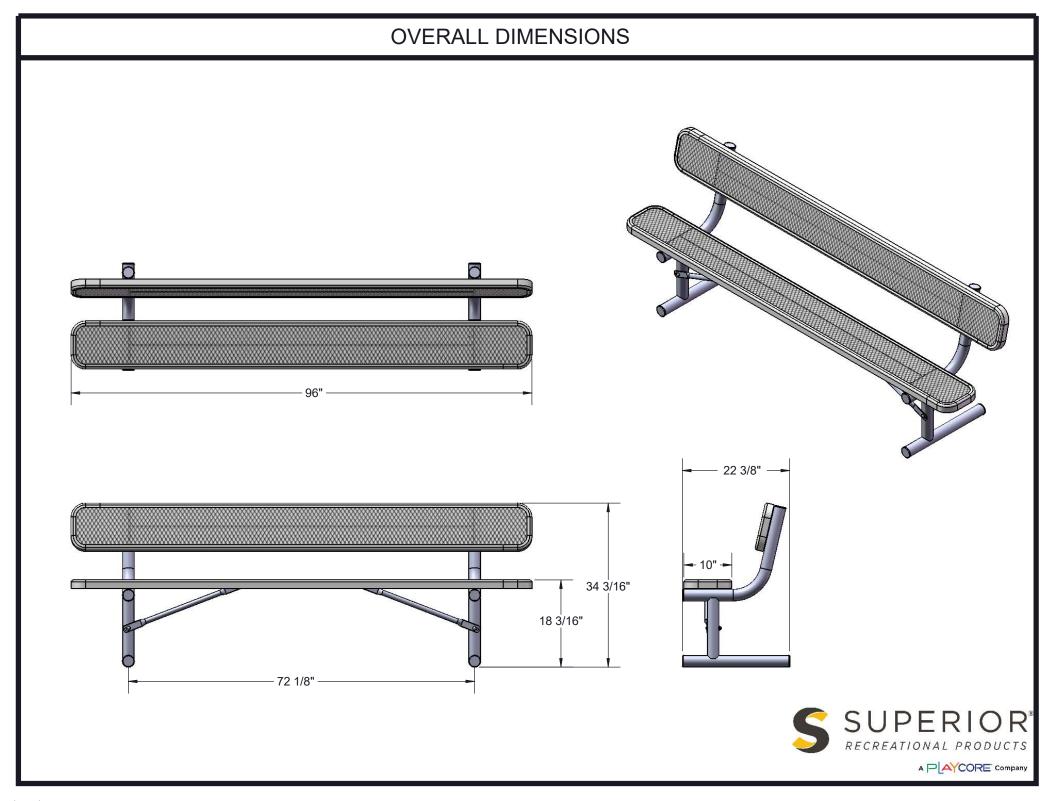


Attach the 26 3/4" Braces to the legs as shown using specified hardware.



A PLAYCORE Company

3/21/2019 Page 7 of 8



3/21/2019 Page 8 of 8