

Structure: FXT-50001

Preliminary Concept Design Conceptual Renderings Only. Subject to change without notice at SRP's Discretion





Designer: N.Guice

Date: 3/22/22













Access: Transfer M

Max Height: 14ft



Strue Age:

Structure: FXT-50001 Age: 5-12 Series: Towers

Access: Transfer

er Max Height: 14ft



rs Access: Transfer

fer Max Height: 14ft



: Towers Access: Transfer


Transfer Max Height: 14ft

Preliminary Concept Design



Access: Transfer

Max Height: 14ft



Access: Transfer

Max Height: 14ft

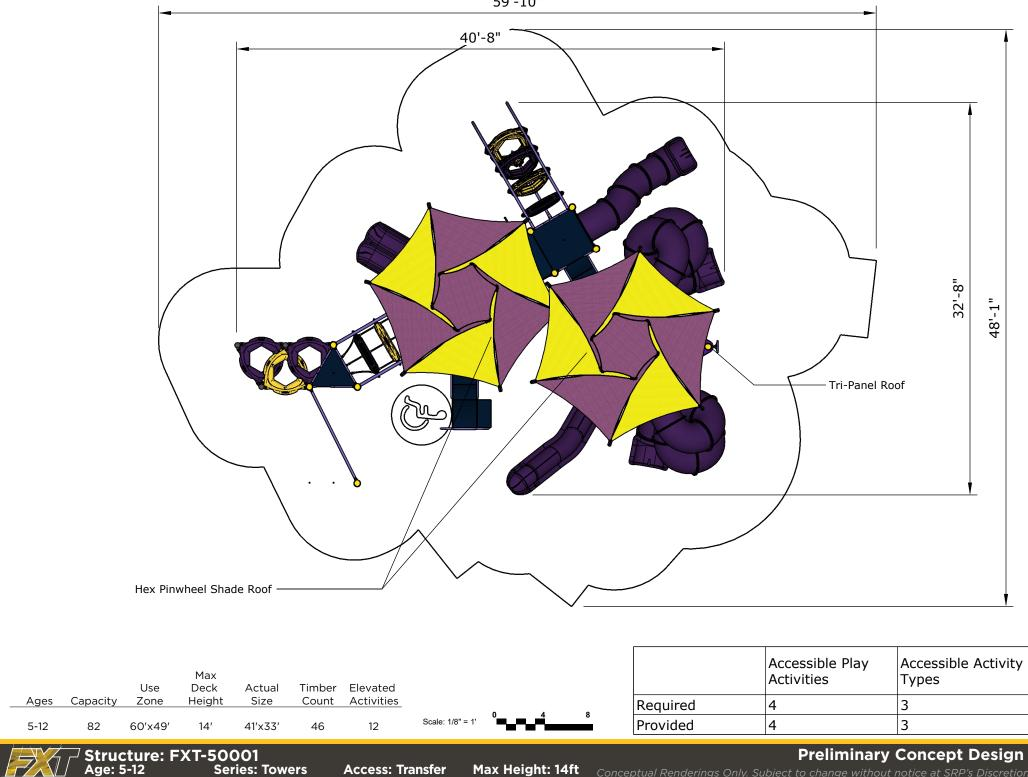




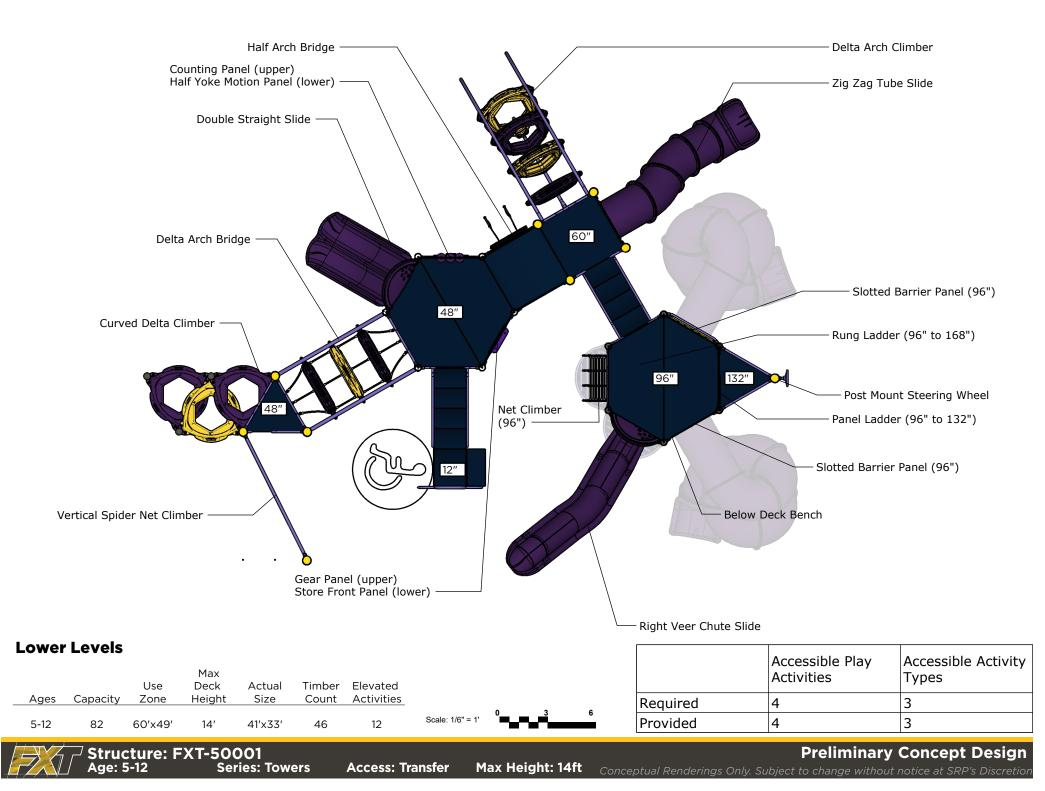


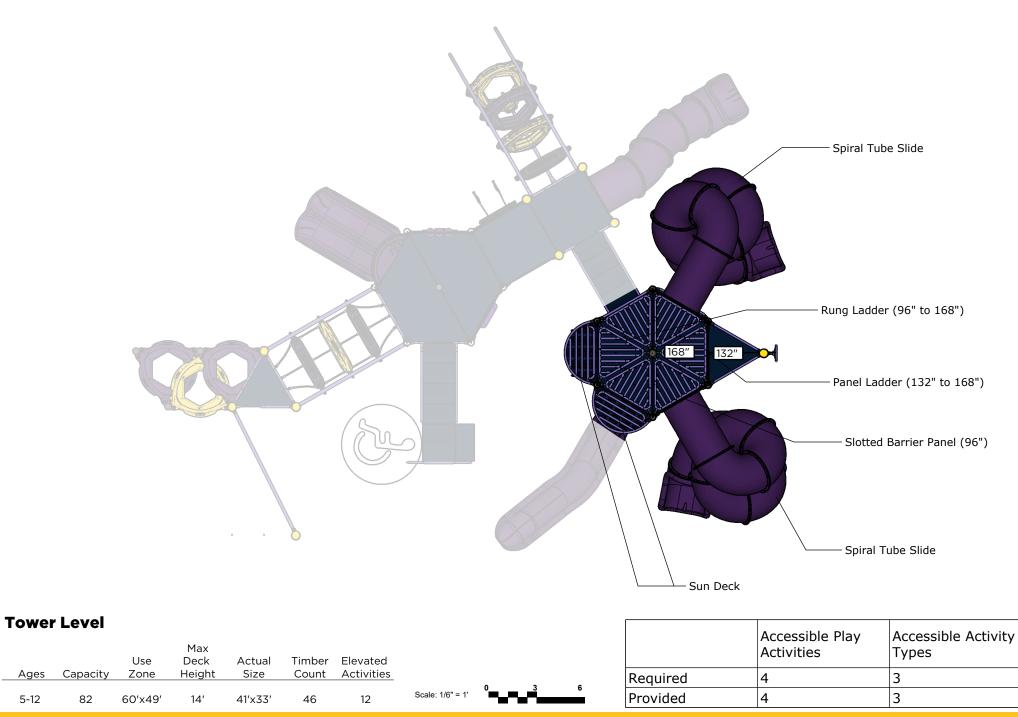
Access: Transf<u>er</u>

er Max Height: 14ft



59'-10"





Structure: FXT-50001 Age: 5-12 Series: Towers **Preliminary Concept Design** Max Height: 14ft **Access: Transfer**

Ages

5-12



All Elevations from Finished Surfacing Accessible Play Accessible Activity Activities Types Timber Elevated Use Deck Actual Activities Height Ages Capacity Zone Size Count Required 4 3 Scale: 1/8" = 1' 3 Provided 4 12 5-12 82 60'x49' 14′ 41′x33′ 46 Structure: FXT-50001 Age: 5-12 Series: Towers Preliminary Concept Design Max Height: 14ft Access: Transfer

Partner



https://srpplayground.com/

srpplayground.com 866-795-7545

