

At Superior, we help you transform ordinary play into a realm of limitless possibilities. Elevate the joy of childhood with our thoughtfully designed playgrounds, where every climb, slide, and swing is a pathway to growth and imagination.

10





## Play made easy — our mission, your joy. We're dedicated to simplifying your playground experience.

We're one company providing all the products you need to build your outdoor playground space, including shades, pavilions, and site furniture. Learn more at superiorrecreationalproducts.com.

Superior Shade Superior Shelter Superior Amenities



# Your lock fesou

## Our dedicated sales representatives are not just a voice on the phone, they're right where you are.

They stand ready to provide expert guidance and support, making your experience with us both convenient and tailored to your unique requirements.

### Helping you say goodbye to bidding and hello to contract pricing.

To help ease the strain of bid solicitation, Superior has opportunities for organizations to utilize national purchasing power by buying our products through reputable purchasing cooperatives. Learn more at srpplayground.com/buying-cooperatives.





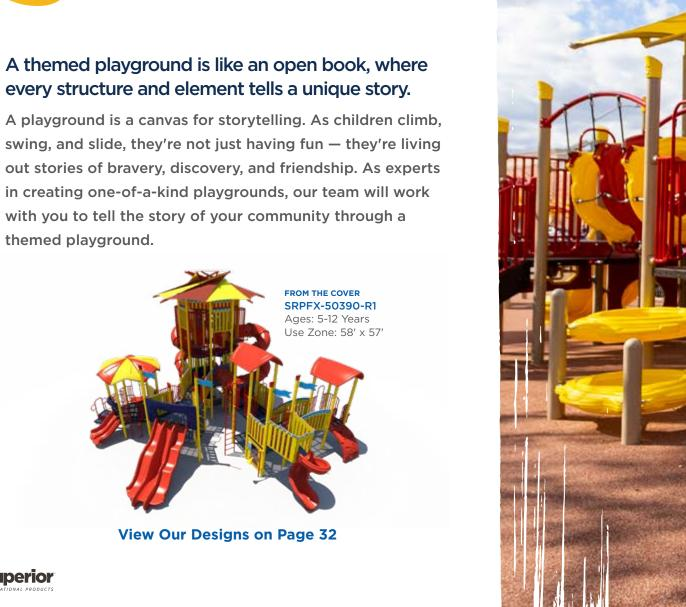
## A themed playground is like an open book, where

SRP

A playground is a canvas for storytelling. As children climb, swing, and slide, they're not just having fun — they're living out stories of bravery, discovery, and friendship. As experts in creating one-of-a-kind playgrounds, our team will work with you to tell the story of your community through a themed playground.



View Our Designs on Page 32

























Providing inclusive play opportunities for a community is essential to ensure that every child, of every ability and background, can experience the joys of play and social interaction. Inclusive playgrounds promote empathy, break down barriers, and foster a sense of belonging among children of diverse abilities.

### Inclusive Play Considerations



### **Access Points**

Provide multiple opportunities for individuals to independently access play and engage in intuitive play patterns.



### Integration

Include play events that children of all abilities can access throughout the play environment in order to encourage inclusion among all children.



### Variety

Offer a balance of play activities that support the physical, social-emotional, sensory, cognitive, and communicative needs of all children. New!

The HelioNet combines the thrill of climbing, the joy of swinging, and the excitement of balance, all within a customizable shaded environment.

Learn more on page 100.







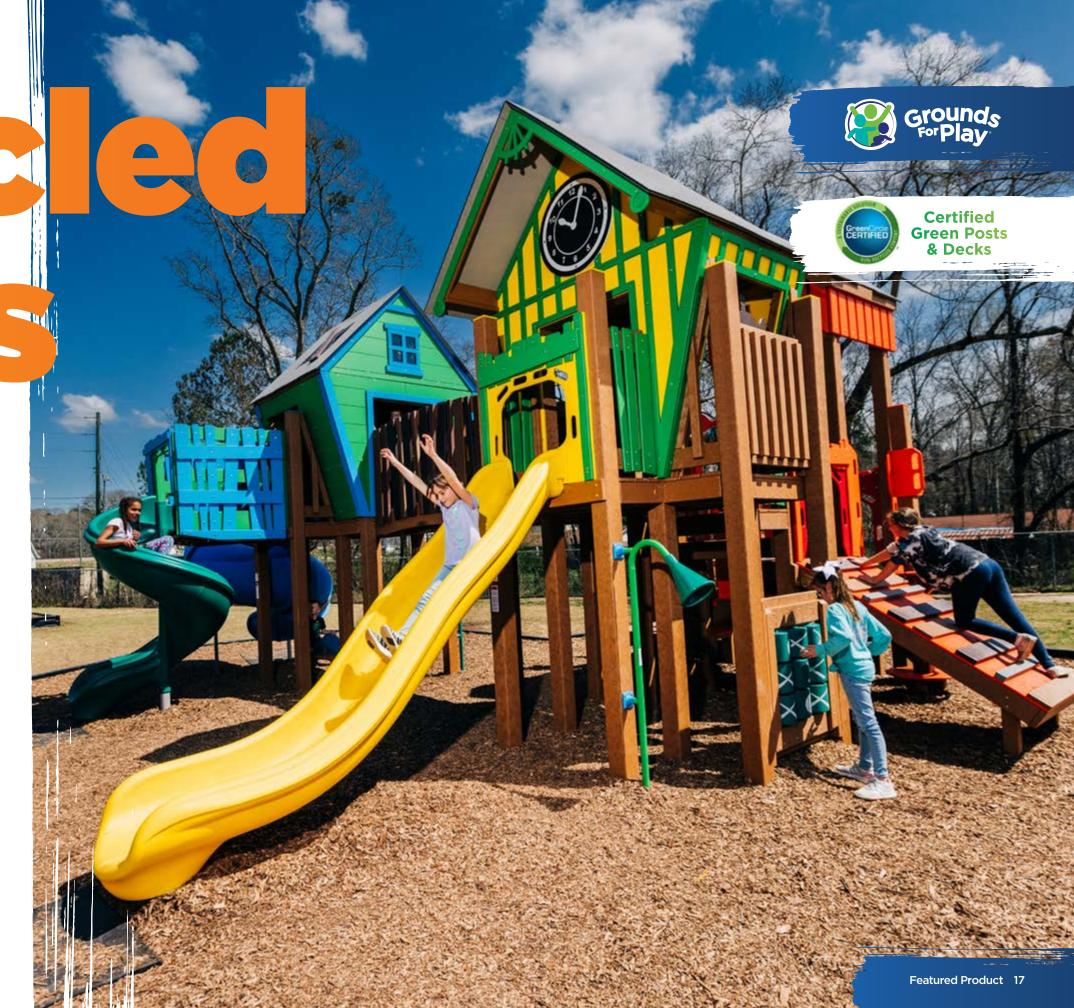


Our recycled playground line, Grounds For Play<sup>®</sup>, has the natural look of wood but requires minimal maintenance. The posts and decks are made from reclaimed post-consumer plastic products like milk jugs. What's more, our recycled line focuses on early childhood development with play themes around dramatic play, nature play, art play, and more. Discover more at groundsforplay.com.

Ò

Featured





16 **Superior** 





















1000



I Hine P









All of our playgrounds feature a clean, no-clamp connection.



A warning! Installation over a hard surface such as concrete, asphalt, or packed earth may result in serious injury from falls. \*Please Note: The MSRP listed is only an estimate. Please request an official quote.

32 Superior

SIZE	USE ZONE	FALL HEIGHT	EST. TIMBER COUNT	ADA
45' x 36'	57' x 47'	7'	55	Yes
66' x 40'	80' x 48'	7'	61	Yes
34' x 23'	46' x 35'	7'	35	Yes
		1		



		MODEL	AGES	CAPACITY	SIZE	USE ZONE	FALL HEIGHT	EST. TIMBER COUNT	ADA
Want to overhead	d view?	SRPFX-50290	2-12	38	24' x 13'	35' x 25'	5′	24	Yes
See pag	je 156.	SRPFX-50218-R1	5-12	85	30' x 23'	42' x 35'	6'	34	Yes

	MODEL	AGES	CAPACITY	SIZE	USE ZONE	FALL HEIGHT	EST. TIMBER COUNT	ADA	
Want to see an overhead view?	SRPFX-50302-R3	2-12	42	33' x 29'	45' x 39'	6'	34	Yes	-
See page 156	SRPFX-50108-R2	2-12	114	41' x 21'	53' x 32'	6′	40	Yes	
		10 A.	DI		A 10 10 10 10				· · · · · · · · · · · · · · · · · · ·

\*Please Note: The MSRP listed is only an estimate. Please request an official quote. What's timber count? The amount of 4' playground timbers needed to surround the playground should a type of loose fill surfacing be used. See page 145 for more information.



Γ		MODEL	AGES	CAPACITY	SIZE	USE ZONE	FALL HEIGHT	EST. TIMBER COUNT	ADA
	Want to see an overhead view?	SRPFX-50333-01	2-12	54	24' x 20'	36' x 30'	4'	29	Yes
	See page 156.	SRPFX-50183	2-12	68	33' x 23'	45' x 35'	5′	33	Yes

Want to see an	MODEL	AGES	CAPACITY	SIZE	USE ZONE	FALL HEIGHT	EST. TIMBER COUNT	ADA	
overhead view?	SRPFX-50303-03	5-12	119	47' x 43'	58' x 32'	10′	42	Yes	_
See page 156	SRPFX-50162-03	2-12	87	24' x 22'	36' x 22'	5′	30	Yes	
*Please Note: The I	MSRP listed is only a						Play Stri		37

<u> ZI</u>V





	MODEL	AGES	CAPACITY	SIZE	USE ZONE	FALL HEIGHT	EST. TIMBER COUNT	ADA
Want to see an overhead view?	SRPFX-50390-R1	5-12	168	46' x 43'	58' x 57'	13′	50	Yes
See page 156.	SRPFX-50350	2-12	199	56' x 29'	69' x 41'	6'	45	Yes

	MODEL	AGES	CAPACITY	SIZE	USE ZONE	FALL HEIGHT	EST. TIMBER COUNT	ADA	
Want to see an overhead view?	SRPFX-50220-01	2-12	117	38' x 35'	50' x 47'	7'	43	Yes	_
See page 156.	SRPFX-50222-02	5-12	201	53' x 43'	66' x 57'	13′	51	Yes	
*DI NI ( TI		10 A.			A 10 10 10 10 10 10 10 10 10 10 10 10 10				-

\*Please Note: The MSRP listed is only an estimate. Please request an official quote. What's timber count? The amount of 4' playground timbers needed to surround the playground should a type of loose fill surfacing be used. See page 145 for more information.



Want to see an	MODEL	AGES	CAPACITY	SIZE	USE ZONE	FALL HEIGHT	EST. TIMBER COUNT	ADA
overhead view?	SRPFX-50240	2-12	85	42' x 29'	52' x 41'	6′	40	Yes
See page 156.	SRPFX-50078-R1	2-5	35	21' x 19'	33' x 31'	4'	27	Yes

Г		MODEL	AGES	CAPACITY	SIZE	USE ZONE	FALL HEIGHT	EST. TIMBER COUNT	ADA	
	Want to see an overhead view?	SRPFX-50216	5-12	58	27' x 23'	39' x 35'	6′	30	Yes	
	See page 156.	SRPFX-50234	5-12	39	24' x 19'	35' x 34'	10'	29	Yes	

\*Please Note: The MSRP listed is only an estimate. Please request an official quote.



	MODEL	AGES	CAPACITY	SIZE	USE ZONE	FALL HEIGHT	EST. TIMBER COUNT	ADA
Want to see an overhead view?	SRPFX-50308=S1	5-12	172	48' x 30'	61' x 42'	7'	42	Yes
See page 156.	SRPFX-50074-R4	5-12	88	40' x 23'	49' x 33'	6'	38	Yes

	MODEL	AGES	CAPACITY	SIZE	USE ZONE	FALL HEIGHT	EST. TIMBER COUNT	ADA	
Want to see an overhead view?	SRPFX-50305	5-12	123	44' x 31'	56' x 42'	7'	48	Yes	-
See page 156.	SRPFX-50309	2-12	87	31' x 30'	43' x 43'	6′	37	Yes	

\*Please Note: The MSRP listed is only an estimate. Please request an official quote. What's timber count? The amount of 4' playground timbers needed to surround the playground should a type of loose fill surfacing be used. See page 145 for more information.

## **Themed Economy Series**





	MODEL	AGES	CAPACITY	SIZE	USE ZONE	FALL HEIGHT	EST. TIMBER COUNT	ADA
Want to see an overhead view?	FX3-SHP212-001	2-12	45	30' x 19'	42' x 31'	5′	30	Yes
See page 156.	FX3-SHP512-001	5-12	57	35' x 24'	47' x 36'	7'	36	Yes

\$36,058\* FX3-NAT212-004 Ages: 2-12 Years Use Zone: 31' x 28'

Concept Only\*



\$58,656\* FX3-NAT512-008 Ages: 5-12 Years Use Zone: 46' x 33' Concept Only\*

	MODEL	AGES	CAPACITY	SIZE	USE ZONE	FALL HEIGHT	EST. TIMBER COUNT	ADA		
Want to see an overhead view?	FX3-NAT212-004	2-12	27	19' x 16'	31' x 28'	5′	34	Yes		
See page 156.	FX3-NAT512-008	5-12	40	34' x 21'	46' x 33'	7'	33	Yes		
Please Note: The MSRP listed is only an estimate. Please request an official quote										

<sup>•</sup>Please Note: The MSRP listed is only an estimate. Please request an official quote.

44 **Superior** 



## **Themed Economy Series**

**\$42,202\* FX3-FRM212-001** Ages: 2-12 Years Use Zone: 33' x 29' Concept Only\*







	MODEL	AGES	CAPACITY	SIZE	USE ZONE	FALL HEIGHT	EST. TIMBER COUNT	ADA
Want to see an overhead view?	FX3-FRM212-001	2-12	33	17' x 21'	33' x 29'	5′	26	Yes
See page 156.	FX3-FRM512-001	5-12	42	30' x 24'	44' x 38'	8′	38	Yes

*Plea	se Note:	The M	SRP	listed	is	only	an	estimat	e. l

46 **Superior** 

estimate. Please request an official quote. \*Conceptual renderings only. Subject to change without notice at SRP's discretion.



**\$40,628\* FX3-CAS512-001** Ages: 5-12 Years



	MODEL	AGES	CAPACITY	SIZE	USE ZONE	FALL HEIGHT	EST. TIMBER COUNT	ADA	
Want to see an overhead view?	FX3-CAS212-001	2-12	22	21' x 12'	33' x 24'	5′	24	Yes	-
See page 156.	FX3-CAS512-001	5-12	28	24' x 24'	37' x 36'	7′	31	Yes	3
*Diseas Nata: The I	MODD listed is asked			and an of	finial average	-			

\*Please Note: The MSRP listed is only an estimate. Please request an official quote. What's timber count? The amount of 4' playground timbers needed to surround the playground should a type of loose fill surfacing be used. See page 145 for more information


## **Themed Economy Series**





	MODEL	AGES	CAPACITY	SIZE	USE ZONE	FALL HEIGHT	EST. TIMBER COUNT	ADA
Want to see an overhead view?	FX3-WST205-001	2-5	29	19' x 17'	31' x 29'	4'	25	Yes
See page 156.	FX3-WST212-001	2-12	29	19' x 19'	31' x 31'	5′	26	Yes

\$48,633\* FX3-TRN212-001 Ages: 2-12 Years Use Zone: 40' x 29'





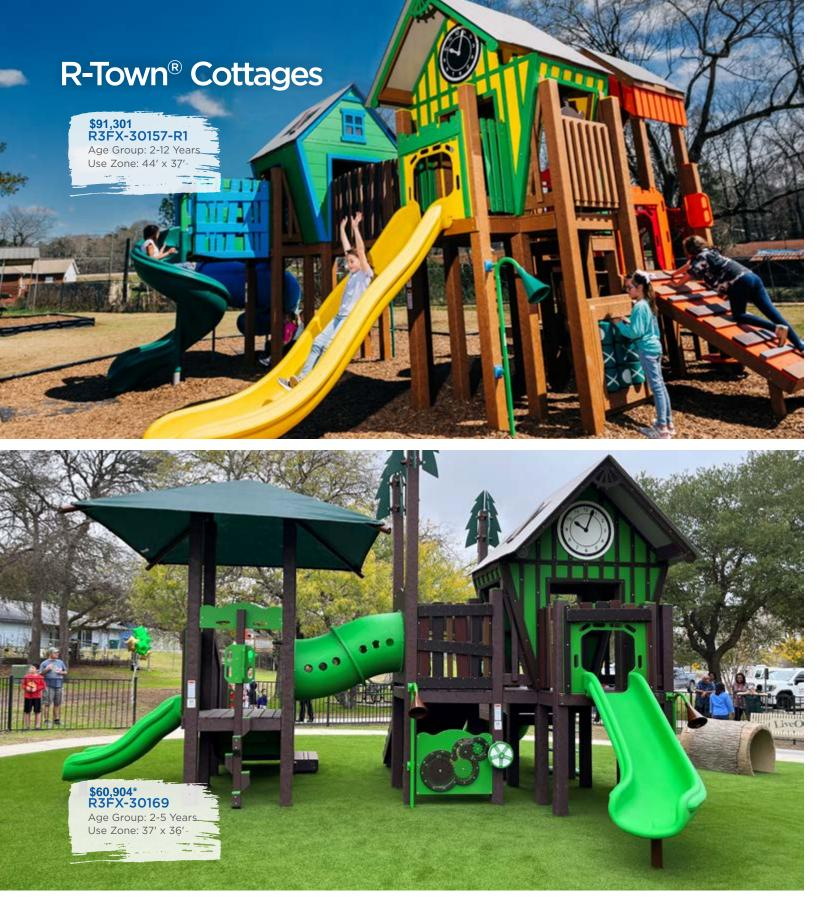
	MODEL	AGES	CAPACITY	SIZE	USE ZONE	FALL HEIGHT	EST. TIMBER COUNT	ADA	
Want to see an overhead view?	FX3-TRN212-001	2-12	41	28' x 16'	40' x 29'	6′	29	Yes	
See page 156.	FX3-TRN512-001	5-12	51	39' x 16'	53' x 27'	8′	36	Yes	

\*Please Note: The MSRP listed is only an estimate. Please request an official quote. warning! Installation over a hard surface such as concrete, asphalt, or packed earth may result in serious injury from falls

\*Please Note: The MSRP listed is only an estimate. Please request an official quote. \*Conceptual renderings only. Subject to change without notice at SRP's discretion.

48 **Superior** 





Г	Want to see an	MODEL	AGES	CAPACITY	SIZE	USE ZONE	FALL HEIGHT	EST. TIMBER COUNT	ADA
	overhead view?	R3FX-30157-R1	2-12	82	32' x 25'	44' x 37'	6′	35	Yes
See	See page 156.	R3FX-30169	2-5	60-65	25' x 24'	37' x 36'	4'	31	Yes

\$35,913 R3FX-30187 Age Group: 2-5 Years Use Zone: 35' x 28'

**\$62,808\* R3FX-30156** Age Group: 2-5 Years Use Zone: 32' x 28'

**\$42,064\* R3FX-30191** Age Group: 2-5 Years Use Zone: 30' x 22'

	MODEL	4656	CADACITY	0175			FOT TIMPED COUNT	
	MODEL	AGES	CAPACITY	SIZE	USE ZONE	FALL HEIGHT	EST. TIMBER COUNT	ADA
Want to see an overhead view?	R3FX-30187	2-5	10-15	22' x 16'	35' x 28'	4'	27	Yes
See page 156.	R3FX-30156	2-5	45-50	20' x 16'	32' x 28'	4'	25	Yes
	R3FX-30191	2-5	25-30	18' x 13'	30' x 22'	3'	22	Yes
							-	

\*Please Note: The MSRP listed is only an estimate. Please request an official quote. What's timber count? The amount of 4' playground timbers needed to surround the playground should a type of loose fill surfacing be used. See page 145 for more information.

50 **Superior** \*Please Note: The MSRP listed is only an estimate. Please request an official quote.

Play Structures 51







Want to see an	MODEL	AGES	CAPACITY	SIZE	USE ZONE	FALL HEIGHT	EST. TIMBER COUNT	ADA
overhead view?	R3FX-30076-B	5-12	129	44' x 22'	59' x 34'	8′	43	Yes
See page 156.	R3FX-30076-A-R2	2-12	53	20' x 16'	32' x 29'	4'	24	Yes

	MODEL	AGES	CAPACITY	SIZE	USE ZONE	FALL HEIGHT	EST. TIMBER COUNT	ADA			
Want to see an overhead view?	R3FX-30091-003	2-12	47	25′ x 17′	37' x 29'	6′	28	Yes	-		
See page 156.	R3FX-30037-02	2-12	81	38' x 22'	50' x 34'	6'	37	Yes			
*Diseas Nate: The '	Desse Nate The MSPD listed is only an estimate. Disease request on efficial quote										

\*Please Note: The MSRP listed is only an estimate. Please request an official quote. A warning! Installation over a hard surface such as concrete, asphalt, or packed earth may result in serious injury from falls.

52 **Superior** RECREATIONAL PRODUCTS \*Please Note: The MSRP listed is only an estimate. Please request an official quote.



14/2		MODEL	AGES	CAPACITY	SIZE	USE ZONE	FALL HEIGHT	EST. TIMBER COUNT	ADA
overh	to see an ead view?	R3FX-30072-R1	5-12	140	64' x 44'	71' x 56'	7'	62	Yes
See pa	page 156.	R3FX-30038-R1	2-5	35	22' x 15'	34' x 27'	4'	26	Yes

	MODEL	AGES	CAPACITY	SIZE	USE ZONE	FALL HEIGHT	EST. TIMBER COUNT	ADA	
Want to see an overhead view?	R3FX-30055-R4	5-12	232	54' x 47'	66' x 59'	8′	60	Yes	
See page 156.	R3FX-30082-R2	5-12	99	31' x 28'	43' x 38'	6'	32	Yes	
						-	-		

\*Please Note: The MSRP listed is only an estimate. Please request an official quote. What's timber count? The amount of 4' playground timbers needed to surround the playground should a type of loose fill surfacing be used. See page 145 for more information.

**Superior** \*Please Note: The MSRP listed is only an estimate. Please request an official quote.

54





	MODEL	AGES	CAPACITY	SIZE	USE ZONE	FALL HEIGHT	EST. TIMBER COUNT	ADA
Want to see an overhead view?	R3FX-30093-003	2-12	67	33' x 20'	45' x 32'	5′	32	Yes
See page 156.	R3FX-30024-R1	2-12	80	29' x 27'	41' x 39'	5′	34	Yes

	MODEL	AGES	CAPACITY	SIZE	USE ZONE	FALL HEIGHT	EST. TIMBER COUNT	ADA	
overhead view?	R3FX-30029-R2	5-12	120	49' x 37'	61' x 49'	7'	51	Yes	
See page 156.	R3FX-30099	2-5	36	28' x 20'	40' x 32'	5′	30	Yes	
	Vant to see an verhead view?         R3FX-30029-R2         5-12         120         49' x 37'         61' x 49'         7'           See page 156				E Play Str	uctures	57		







	MODEL	AGES	CAPACITY	SIZE	USE ZONE	FALL HEIGHT	EST. TIMBER COUNT	ADA	
Want to see an overhead view?	FXT-50001	5-12	82	41' x 33'	60' x 49'	14′	46	Yes	
See page 156.	FXT-50000	5-12	82	41' x 33'	56' x 46'	14′	46	Yes	
	FXT-50003	5-12	115	49' x 43'	62' x 57'	13′	49	Yes	
*Please Note: The I	<b>MSRP</b> listed is only	an estimat	e Please re	quest an of	ficial quote	2			

\*Please Note: The MSRP listed is only an estimate. Please request an official quote What's timber count? The amount of 4' playground timbers needed to surround the playground should a type of loose fill surfacing be used. See page 145 for more information.

\*Please Note: The MSRP listed is only an est Please request an official quote.

Play Structures 59





	MODEL	AGES	CAPACITY	SIZE	USE ZONE	FALL HEIGHT	EST. TIMBER COUNT	ADA
Want to see an overhead view?	FXT-50023	5-12	109	54' x 49'	66' x 63'	14′	62	Yes
See page 156.	FXT-50025	5-12	62	25' x 18'	37' x 30'	10'	29	Yes

Age Group: 5-12 Years Use Zone: 58' x 34'

\$297,994\* FXT-50015

New!

Ages: 5-12 Years Use Zone: 71' x 66'



	Want to see an	MODEL	AGES	CAPACITY	SIZE	USE ZONE	FALL HEIGHT	EST. TIMBER COUNT	ADA	
	overhead view?	FXT-50015	5-12	148	59' x 57'	71′ x 66′	14′	77	Yes	
	See page 156.	FXT-50012	5-12	85	46' x 22'	58' x 34'	12′	41	Yes	
	*Please Note: The	MSRP listed is on	ly an estima	te. Please r	equest an o	fficial quote.		2		
<u>^</u>	Warning! Installation over a hard						6	Play St	ructures	s 61

A warning! Installation over a hard surface such as concrete, asphalt, or packed earth may result in serious injury from falls.

60 **Superior** *Recreational products* \*Please Note: The MSRP listed is only an estimate. Please request an official quote.





What's timber count? The amount of 4' playground timbers needed to surround the playground should a type of loose fill surfacing be used. See page 145 for more information.

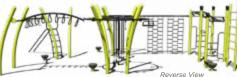
58' x 25'       70' x 37'       10'       58         26' x 23'       36' x 38'       8'       31         17' x 17'       29' x 29'       7'       26	SIZE	USE ZONE	FALL HEIGHT	EST. TIMBER COUNT
	58' x 25'	70' x 37'	10′	58
17' x 17' 29' x 29' 7' 26	26' x 23'	36' x 38'	8′	31
	17' x 17'	29' x 29'	7'	26



	MODEL	AGES	CAPACITY	SIZE	USE ZONE	FALL HEIGHT	EST. TIMBER COUNT
Want to see an overhead view?	PS5-71361	5-12	30-35	28' x 43'	40' x 55'	7'	45
See page 156.	PS5-71366	5-12	30-35	40' x 37'	52' x 54'	7'	58

\$42,659 PS5-71364 Age Group: 5-12 Years Use Zone: 38' x 48'







overhead view? See page 156.         PS5-71364         5-12         25-30         26' x 36'         38' x 48'         7'         40           PS5-71363         5-12         30-35         35' x 35'         47' x 47'         11'         43	Want to see an	MODEL	AGES	CAPACITY	SIZE	USE ZONE	FALL HEIGHT	EST. TIMBER COUNT
See page 156. PS5-71363 5-12 30-35 35' x 35' 47' x 47' 11' 43	overhead view?	PS5-71364	5-12	25-30	26' x 36'	38' x 48'	7'	40
	See page 156.	PS5-71363	5-12	30-35	35' x 35'	47' x 47'	11′	43

A warning! Installation over a hard surface such as concrete, asphalt, or packed earth may result in serious injury from falls.

64 **Superior** 

Play Structures 65



	MODEL	AGES	CAPACITY	SIZE	USE ZONE	FALL HEIGHT	EST. TIMBER COUNT	ADA	
Want to see an overhead view? See page 156.	PS3-71844-1	5-12	69	40' x 38'	52' x 50'	6′	46	Yes	
	PS5-72546	5-12	70-75	52' x 16'	64' x 28'	6'	41	Yes	
	PS3-33669-1	5-12	38	22' x 25'	34' x 37'	6′	31	Yes	

What's timber count? The amount of 4' playground timbers needed to surround the playground should a type of loose fill surfacing be used. See page 145 for more information.

66 Superior

Play Structures 67



	MODEL	AGES	CAPACITY	SIZE	USE ZONE	FALL HEIGHT	EST. TIMBER COUNT	ADA
Want to see an overhead view?	PS5-70851-2	5-12	100-110	42' x 46'	54' x 58'	7'	48	Yes
See page 156.	PS3-71021	5-12	34	24' x 23'	36' x 35'	7'	28	Yes

	MODEL	AGES	CAPACITY	SIZE	USE ZONE	FALL HEIGHT	EST. TIMBER COUNT	ADA	_
Want to see an overhead view?	PS3-71392-1	5-12	55-60	35' x 30'	47' x 42'	7′	40	Yes	
See page 156.	PS3-70058	5-12	30-35	31' x 22'	43' x 34'	5′	37	Yes	
							1		

68 Superior







Г		MODEL	AGES	CAPACITY	SIZE	USE ZONE	FALL HEIGHT	EST. TIMBER COUNT	ADA
	Want to see an overhead view?	PS3-71784-1	5-12	45-50	43' x 30'	55' x 42'	6′	42	Yes
	See page 156.	PS3-71731-1	5-12	40-45	36' x 23'	48' x 35'	7'	42	Yes





	MODEL	AGES	CAPACITY	SIZE	USE ZONE	FALL HEIGHT	EST. TIMBER COUNT	ADA	
Want to see an overhead view?	PS3-71814	5-12	40-45	35′ x 20′	47' x 42'	7'	41	Yes	
See page 156.	PS3-72372	5-12	20-25	21' x 23'	33' x 35'	7'	29	Yes	

What's timber count? The amount of 4' playground timbers needed to surround the playground should a type of loose fill surfacing be used. See page 145 for more information.



	MODEL	AGES	CAPACITY	SIZE	USE ZONE	FALL HEIGHT	EST. TIMBER COUNT	ADA
Want to see an overhead view?	PS5-71096	2-12	35-40	26' x 23'	38' x 35'	5′	30	Yes
See page 156.	PS3-71067	2-12	30-35	28' x 10'	40' x 22'	5′	32	Yes

	MODEL	AGES	CAPACITY	SIZE	USE ZONE	FALL HEIGHT	EST. TIMBER COUNT	ADA	_
Want to see an overhead view?	view? PS3-71313 2-12 20	20-25	27' x 11'	39' x 23'	6′	28	Yes		
See page 156.	PS3-71816	2-12	40-45	32' x 21'	44' x 33'	5′	35	Yes	

A warning! Installation over a hard surface such as concrete, asphalt, or packed earth may result in serious injury from falls.



	MODEL	AGES	CAPACITY	SIZE	USE ZONE	FALL HEIGHT	EST. TIMBER COUNT	ADA
Want to see an overhead view?	PS3-33461-2	2-12	35-40	47' x 16'	59' x 28'	6′	39	Yes
See page 156.	PS3-70570	2-12	20-25	27' x 17'	39' x 29'	6′	28	Yes

	MODEL	AGES	CAPACITY	SIZE	USE ZONE	FALL HEIGHT	EST. TIMBER COUNT	ADA	
Want to see an overhead view?	PS3-31908	2-12	35-40	23' x 17'	35' x 29'	4'	32	Yes	
See page 156.	PS5-70244-4	2-12	75-80	37' x 25'	49' x 37'	5′	36	Yes	

What's timber count? The amount of 4' playground timbers needed to surround the playground should a type of loose fill surfacing be used. See page 145 for more information.













Г		MODEL	AGES	CAPACITY	SIZE	USE ZONE	FALL HEIGHT	EST. TIMBER COUNT	ADA	
	Want to see an overhead view?	PS3-72373	2-12	30-35	29' x 18'	41' x 30'	4'	33	Yes	
	See page 156.	PS3-71032	2-12	30-35	21' x 18'	33' x 30'	4'	30	Yes	



		MODEL	AGES	CAPACITY	SIZE	USE ZONE	FALL HEIGHT	EST. TIMBER COUNT	ADA
0	Want to see an verhead view?	PS3-72374	2-12	30-35	30' x 13'	42' x 25'	4'	30	Yes
	See page 156.	PS3-71835	2-12	40-45	35' x 20'	47' x 32'	4'	35	Yes



	MODEL	AGES	CAPACITY	SIZE	USE ZONE	FALL HEIGHT	EST. TIMBER COUNT	ADA
Want to see an overhead view?	PS3-71158	2-5	20-25	16' x 12'	28' x 24'	3'	22	Yes
See page 156.	PS3-71586	2-5	25-30	17' x 16'	29' x 28'	4'	23	Yes

	MODEL	AGES	CAPACITY	SIZE	USE ZONE	FALL HEIGHT	EST. TIMBER COUNT	ADA	
Want to see an overhead view?	PS3-72553	2-5	52	45' x 26'	57' x 38'	4'	39	Yes	-
See page 156.	PS3-71968	2-5	25-30	22' x 16'	34' x 28'	3'	26	Yes	
What's timber count? The amoun							Play Sti	ructures	

What's timber count? The amount of 4' playground timbers needed to surround the playground should a type of loose fill surfacing be used. See page 145 for more information.



\$46,123 PS3-71098 Age Group: 2-5 Years Use Zone: 38' x 31'





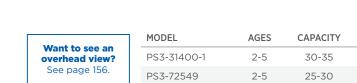


Г		MODEL	AGES	CAPACITY	SIZE	USE ZONE	FALL HEIGHT	EST. TIMBER COUNT	ADA
	Want to see an overhead view?	PS3-71098	2-5	30-35	26' x 19'	38' x 31'	3'	30	Yes
	See page 156.	PS3-71401	2-5	35-40	18' x 21'	30' x 33'	3'	27	Yes

\$54,995 PS3-72549 Age Group: 2-5 Years Use Zone: 42' x 30'

\$40,831 PS3-31400-1

Age Group: 2-5 Years Use Zone: 38' x 28'



Awarning! Installation over a hard surface such as concrete, asphalt, or packed earth may result in serious injury from falls.





_	ADA	EST. TIMBER COUNT	FALL HEIGHT	USE ZONE	SIZE
	Yes	34	5′	38' x 28'	24' x 15'
	Yes	33	4'	42' x 30'	30' x 18'

# Quick Ship 🖘

Choose from these six play structures in either the Terra or Spring Storm color scheme and your playground will ship within ten business days, excluding holidays.

**\$28,912 PS3-70693** Age Group: 2-5 Years Use Zone: 32' x 22'







**\$31,248 PS3-31905** Age Group: 2-12 Years Use Zone: 30' x 30'









		MODEL	AGES	CAPACITY	SIZE	USE ZONE	FALL HEIGHT	EST. TIMBER COUNT	ADA
	Want to see an overhead view?	PS3-70693	2-5	20-25	20' x 10'	32' x 22'	3'	22	Yes
	See page 156.	PS3-72216	2-5	15-20	16' x 15'	28' x 27'	3'	25	Yes
		PS3-31905	2-12	20-25	18' x 18'	30' x 30'	5′	25	Yes







**\$22,406 PS3-32207** Age Group: 5-12 Years Use Zone: 30' x 30'







	MODEL	AGES	CAPACITY	SIZE	USE ZONE	FALL HEIGHT	EST. TIMBER COUNT	ADA
Want to see an overhead view?	PS3-72329	5-12	25-30	24' x 19'	36' x 31'	6′	28	Yes
See page 156.	PS3-32207	5-12	15-20	18' x 18'	30' x 30'	7'	26	Yes
	PS3-72338	5-12	35-40	25' x 20'	37' x 32'	6'	31	Yes

What's timber count? The amount of 4' playground timbers needed to surround the playground should a type of loose fill surfacing be used. See page 145 for more information.









Play Structures 83



# Adventures in Growing





#### \$9,133 AIGO12

Age Group: 6-23 Months Capacity: 7 Structure Size: 11' x 2 ½' Use Zone: 24' x 15' Includes:

- Slide
- Bongos
- Finger Maze
- Stairs





# \$10,668 AIGO21

Age Group: 6-23 Months Capacity: 8 Structure Size: 11' x 6' Use Zone: 24' x 19' Includes:

- Slide
- Bongos
- Shape Spinners
- Stairs
- Sound Cylinder and Bead Panel
- Arch Climber







Age Group: 6-23 Months Capacity: 9 Structure Size: 11' x 8 ½' Use Zone: 24' x 21' Includes:

- Slide
- Bongos
- Spin and Find
- Stairs
- Texture Panel
- Texture Climber



#### **\$7,204** Phase One

Structure: TFR0520XX Age Group: 6-23 Months Capacity: 5 Structure Size: 8' x 6' Includes: • Stairs • Slide

- Bubble Window
- Texture Panel
- Climber

## \$13,818 Phase Two

Structure: TFR0533XX Age Group: 6-23 Months Capacity: 10 Structure Size: 12' x 8'

- Includes: • Phase One
- Bridge
- Climber
- Stairs
- Activity Panels



\$21,068 Phase Three

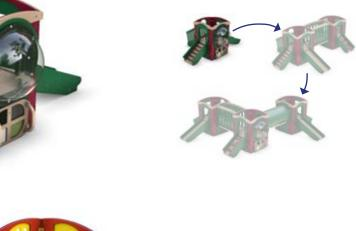
Structure: TFR0518XX Age Group: 6-23 Months Capacity: 15 Structure Size: 14' x 15'

- Includes: • Phase Two
- Crawl Tube
- Slide
- Activity Panels



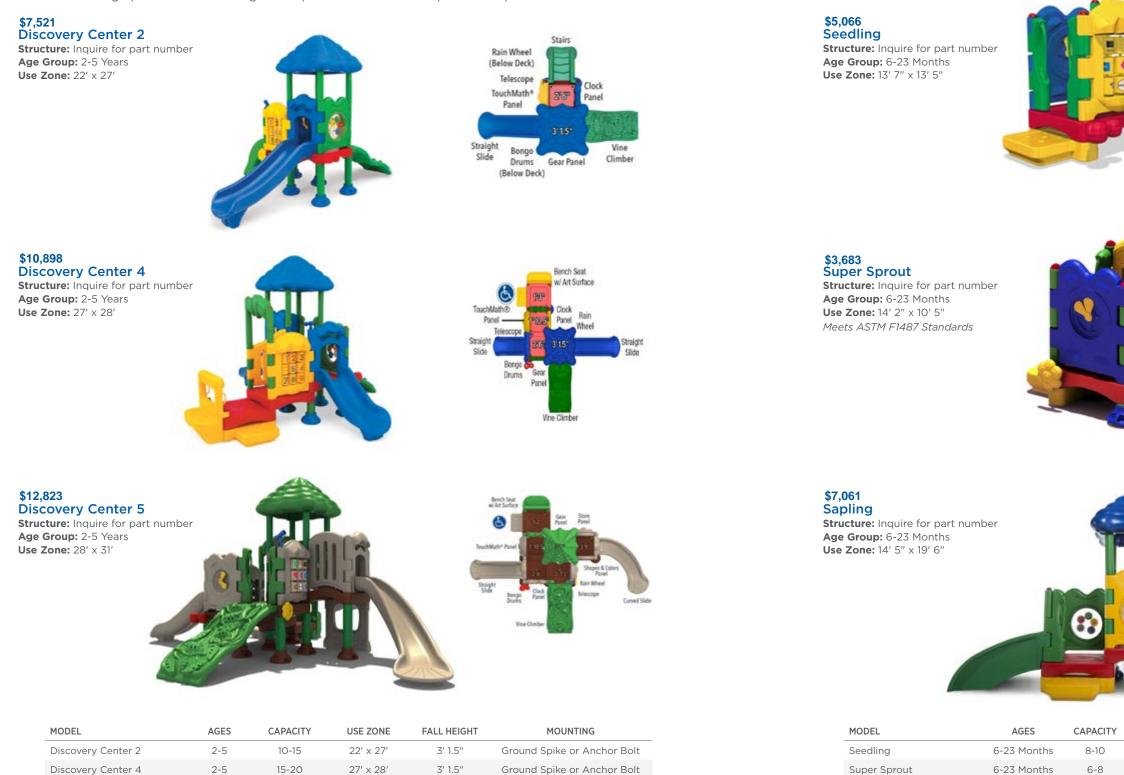






# **Discovery Centers**<sup>®</sup>

These units offer standards-based developmental and educational activities. They are easy to assemble and come with a 10-year limited warranty on upright posts and a 5-year limited warranty on plastic. Colors are shown. Mounting options available are ground spike or anchor bolt. Inquire about part numbers for each.



88	Superior
	RECREATIONAL PRODUCTS

Discovery Center 5

2-5

20-25

28' x 31'

3′ 9″

Discovery Centers is a registered trademark of PlayCore IP Sub, Inc.

Ground Spike or Anchor Bolt

Warning! Installation over a hard surface such as concrete, asphalt, or packed earth may result in serious injury from falls.

6-23 Months

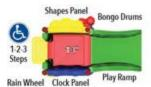
15-25

Sapling

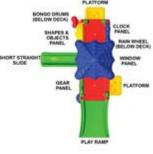












USE ZONE	FALL HEIGHT	MOUNTING
13′ 7″ x 13′ 5″	1′ 10″	Ground Spike or Anchor Bolt
14' 2" x 10' 5"	1′ 3″	Ground Spike or Anchor Bolt
14' 5" x 19' 6"	1′ 10″	Ground Spike or Anchor Bolt

Early Childhood 89

92Climbers106Overhead Ladders107Slides108Motion112Swings115Games116Nature-Inspired118Musical Instruments

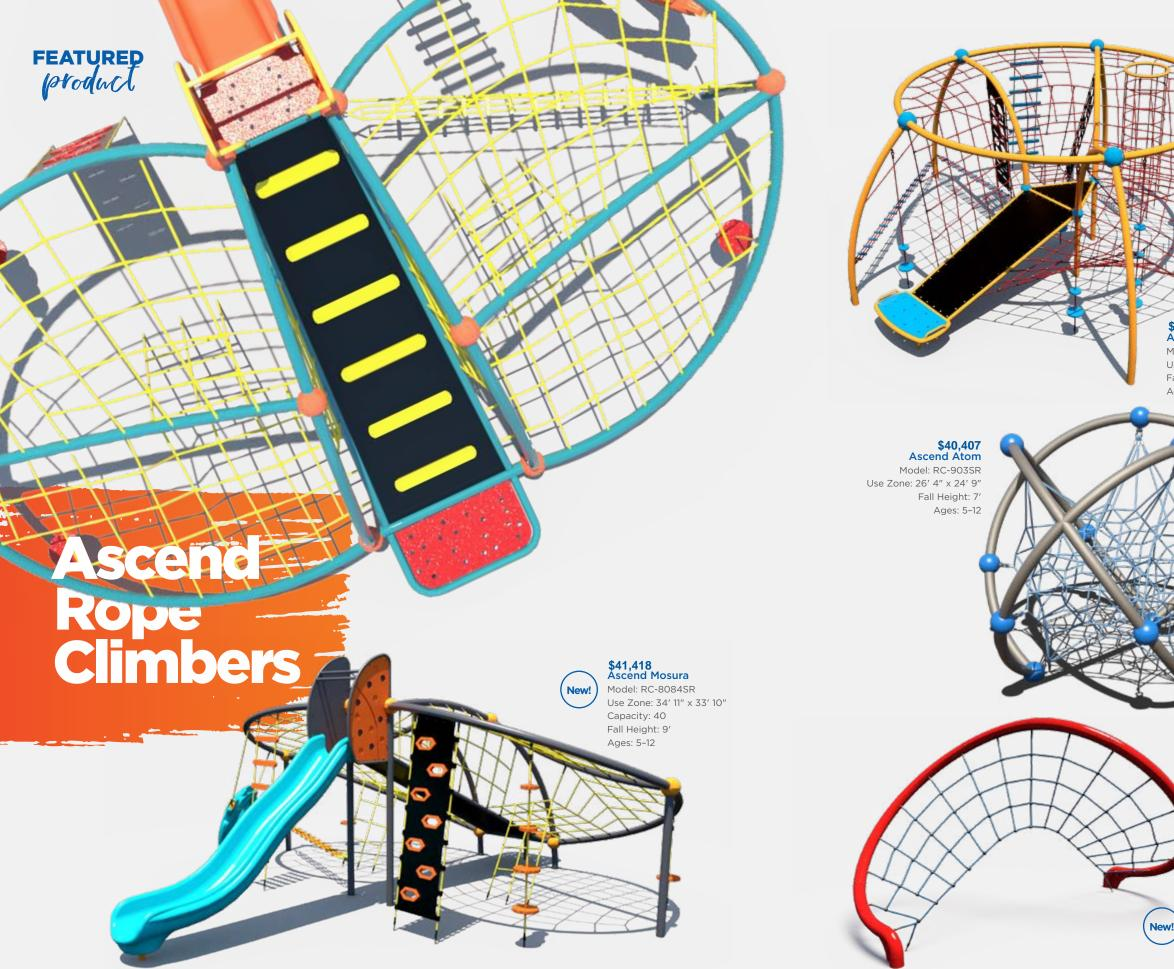
Minut

-

DUDE

120 Dramatic Play







# **\$69,440** Ascend Orbiter

Model: RC-923SR Use Zone: 37' 9" x 36' 11" Fall Height: 10' Ages: 5-12



# **\$11,295** Ascend Demi Helix

Model: RC-TSO01SR Use Zone: 26' 5" x 22' 4" Fall Height: 9' Ages: 5-12









\$70,547 Ascend Swirl Tower with Slide Model: RC-1702T-SR Use Zone: 45' 11" x 27' Fall Height: 12'

\$6,847 9' Ascend Conquer Model: RC-SM02SR Use Zone: 26' 4" x 26' 4" Fall Height: 5' Ages: 5-12

\$5,775 10' Ascend Conquer Model: RC-SM01SR Use Zone: 26' 2" x 24' 4" Fall Height: 4′ Ages: 5-12

\$8,968 10' Ascend Conquer Max Model: RC-SM03SR Use Zone: 32' 10" x 32' 10" Fall Height: 5' Ages: 5-12

\$43,513 Ascend Thrill Swirl Tower Model: RC-1701-SR Use Zone: 24' x 24' Fall Height: 9′ Ages: 5-12

\$31,920

Model: RC-TS006SR Use Zone: 33' 4" x 22' 4"

Superior 94

# \$110,000 \$69,635 Ascend Spire

New!

Ages: 5-12

New!

Model: RC-8075 Use Zone: 29' x 36' Fall Height: 14′ Ages: 5-12

New!

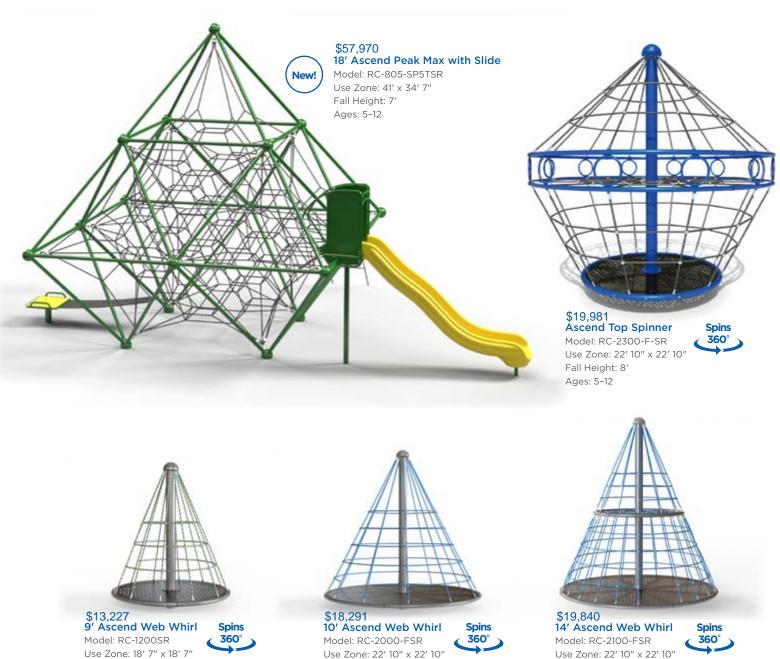
Ascend Thrill Tower 2 Model: RC-X2-MSR Use Zone: 23' 3" x 22' 11" Fall Height: 10′ Ages: 5-12

\$85,172 Ascend Thrill Tower with Slide Model: RC-X2S1TSR Use Zone: 42' 7" x 26' 6" Fall Height: 10′

Ascend Helix Fall Height: 9' Ages: 5-12





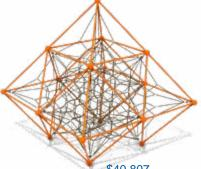




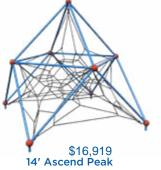
Use Zone: 18' 7" x 18' 7" Fall Height: 4′ Ages: 5-12

Fall Height: 7'

Ages: 5-12



\$40,807 18' Ascend Peak Max Model: RC-805SR Use Zone: 29' 2" x 29' 2" Fall Height: 6'



Model: RC-802SR Use Zone: 25' 10" x 25' 10" Fall Height: 8' Ages: 5-12










Fall Height: 10'

Ages: 5-12

Freestanding Play 97



#### \$75,089 Ascend Dual Treefort

Model: RC-NTS2001 Use Zone: 38' 11" x 36' 10" Fall Height: 7' Ages: 5-12

#### \$39,748 Ascend Overlook with Slide Model: RC-SH102T-SR

Fall Height: 5' Use Zone: 38' 6" x 31' 2" Ages: 5-12

## \$31,267 Ascend Overlook

Model: RC-SH101-SR Fall Height: 5' Use Zone: 22' 10" x 22' 10" Ages: 5-12 product



# **Choose a Pre-Configured Design** or Customize Your Own HelioNet

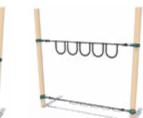
- 1 Choose a Hexagon or Square Shape
- 2 Choose Your Components





Tri-Volumetric

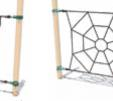




Trapezoid

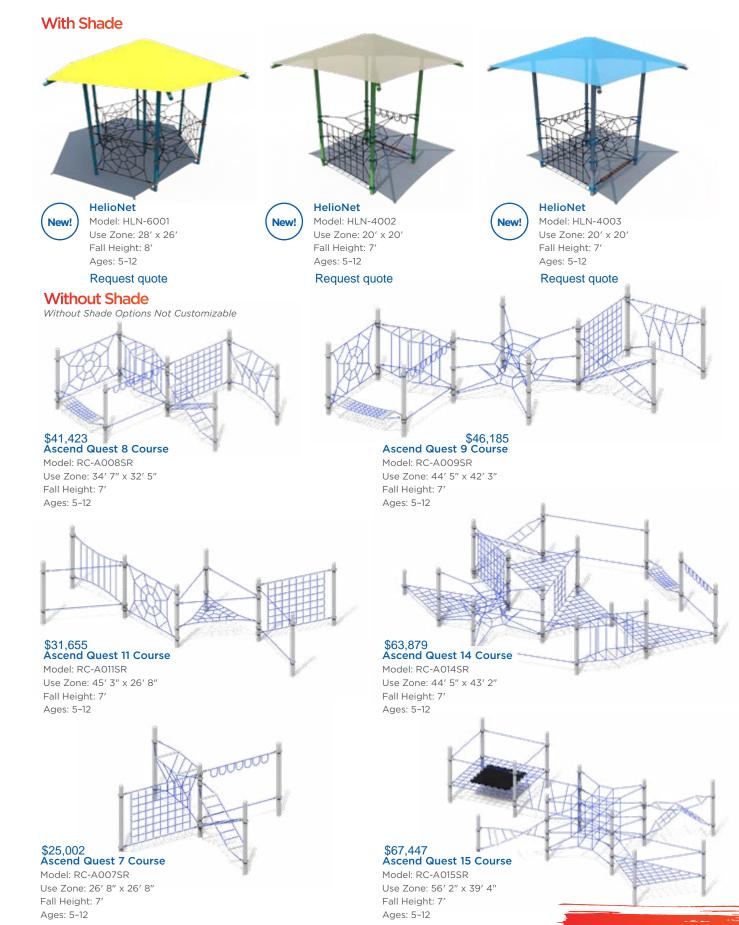
Slack Line

HelioNe Model: HLN-600 Use Zone: 28' x 27



Spider Web

Tight Rope with Loop Line








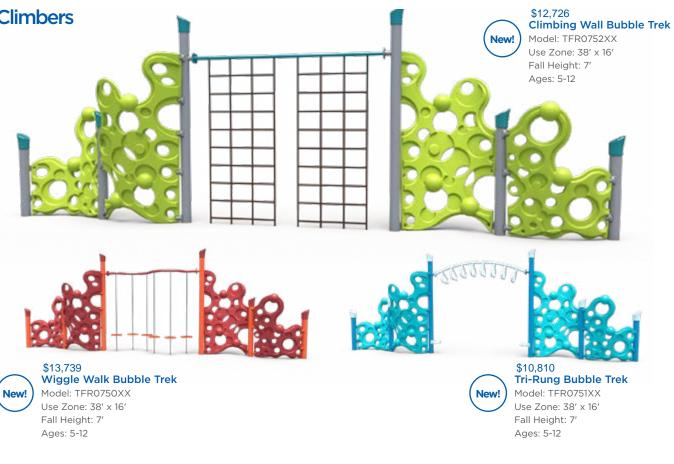
# Climbers

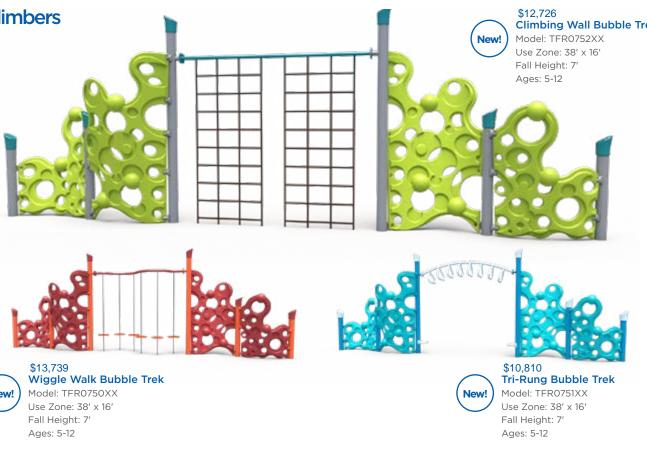




\$18,076 Mound Model: 87000016XX Use Zone: 27' x 27' Height: 8' Ages: 5-12


# Climbers







Model: 87000020XX Use Zone: 24' x 24' Height: 2'





\$12,057 **Mole Hill** Model: 87000010XX Use Zone: 26' x 26' Height: 6' Ages: 5-12



\$2,527 **Tri-Pent** Model: 87000023XX Use Zone: 21' x 21' Height: 4' Ages: 5-12



\$4,985 Half Arch Model: 87000014XX Use Zone: 26' x 20' Height: 5' Ages: 5-12



Mini Half Dome Model: 87000026XX Use Zone: 20' x 18' Height: 6' Ages: 5-12



Use Zone: 20' x 17' Height: 4' Ages: 5-12



\$11,644 Half Dome Model: 87000024XX Use Zone: 27' x 20' Height: 10' Ages: 5-12



\$11,353

**Bubble Storm Climber** Model: EFR0160XX Use Zone: 22' x 22' Ages: 5-12


8-Section Bubble Wall Circle Model: EFR0070XX Use Zone: 26' x 26' Ages: 5-12

# \$8,950

Model: TFR0728XX Use Zone: 27' x 27' Fall Height: 70" Ages: 5-12



Superior 102



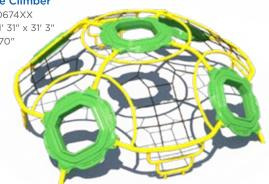
\$5,785 4-Section Bubble Wall Model: EFR0068XX Use Zone: 14' x 30' Ages: 5-12

#### \$18,598 Tetra Dome Climber

Model: TFR0674XX Use Zone: 31' 31" x 31' Fall Height: 70" Ages: 5-12



\$4,998 4-Section Short Bubble Wall Model: EFR0158XX Use Zone: 14' x 30' Ages: 2-5



FEATURED product

Hurricane Climber



-----

0000

\$18,858 Teepee Climber Model: TFR0681XX Use Zone: 25' x 23' Height: 4' Ages: 2-12

Hurricane Climber Use Zone: 24' x 24' Fall Height: 5' 6" Ages: 5-12 With Shade: TFR0688XX Without Shade: AFR0247XX \$22,594 \$15,912



\$4,783 Fire Station Climber Model: TFR05580XX Use Zone: 26' x 26' Ages: 5-12



\$4,358 Moon Crater Model: TFR0655XX Use Zone: 21' x 21' Height: 4 ½' Ages: 2-12 Only available in Colors Shown



**\$1,055 Parallel Bars** Model: 90000001XX Ages: 2-5, 5-12



\$7,837 Lateral Rock Wall Model: RECF0043XX Use Zone: 21' x 13' Ages: 5-12



**Camel Back Kids Climber** 

Model: 90007112XX \$3,637

Use Zone: 27' x 15'

Ages: 5-12

Chain Climbing Wall Use Zone: 20' x 12' Ages: 5-12 3.5" Post Model: 90007103XX \$2,524 5" Post Model: 90007003XX \$2,513

104 **Superior** 



#### Climb & Discover Cave Use Zone: 20' x 21' Ages: 2-12 Only Available in Beige Primary Hand Holds: TFR0613XX \$5,264

Natural Hand Holds: TFR0614XX \$5,264



#### \$7,694 Vertical Spider Net Climber Model: EFR0103XX

Use Zone: 21' x 12' Fall Height: 9' Ages: 5-12



\$5,577 Hex Net Climber Model: EFR0109XX Fall Height: 4' Use Zone: 20' x 19' Ages: 5-12

# **Overhead Ladders**





\$5,378

Ages: 5-12

10' Track Glide

Model: AFR0118XX

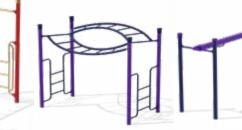
Use Zone: 16' x 21'



Model: TFR0664XX Use Zone: 21' x 17' Ages: 5-12

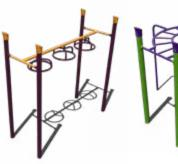






\$5,344 Trapeze Ring Model: AFR0098XX Use Zone: 16' x 21' Ages: 5-12

\$5,712 Over Under Model: AFR0165XX Use Zone: 21' x 18' Ages: 5-12



\$5,577 Three Wheel Swinger Model: AFR0116XX Use Zone: 16' x 21' Ages: 5-12

\$6,788 **360° Orbital Ladder** Model: EFR0072XX Use Zone: 23' x 21' Ages: 5-12



#### Chin Bar

**Double Straight Slide** Decks: 3' to 6' Ages: 2-5, 5-12 Deck Height Item Number AFR0272 3′ 4′ AFR0275 AFR0279 5′ AFR028

Slides

#### Single & Double Turn Slide

Left Config.: 4' Deck Height Right Config.: 3' to 5' Deck Heights Ages: 2-5, 5-12

Deck Height	Curves To	Item Number	
3'	Right	AFR0273XX	\$5,407
4′	Left	AFR0276XX	\$5,999
4	Right	AFR0277XX	\$5,999
	Right	AFR0280XX	.\$7.528
5'	Right Turn Double	AFR0281XX	\$8,355



Single Straight Slide Decks: 3' to 8' Ages: 2-5, 5-12

Deck Height	Item Number	
3'	AFR0271XX	\$5,225
4'	AFR0274XX	\$5,530
5′	AFR0278XX	\$7,290
6′	AFR0282XX	\$8,743
8′	AFR0284XX	\$10,796



Single Stainless Steel Slide Decks: 3' to 8' Ages: 2-5, 5-12

Deck Height	
3'	•
4'	•
5′	•
6′	•
8'	

\$5,312 Loop Rung Model: AFR0104XX Use Zone: 16' x 21' Ages: 5-12



Use Zone: 16' x 21' Ages: 5-12

\$2,912 ADA Horizontal Ladder Jr. Horizontal Ladder Model: TFR16928XX Use Zone: 23' x 16' Ages: 5-12

Model: 90009000XX Use Zone: 24' x 15' Ages: 5-12

\$1,878

Ages: 5-12 1 Bar: AFR0039XX \$1,042 2 Bars: AFR0122XX \$1,590 3 Bars: AFR0124XX \$2,360



# \$12,012 Open Spiral Slide

Model: AFR0243XX Use Zone: 18' x 25' Height: 6' Ages: 5-12

2XX	\$5,407
5XX	\$5,932
9XX	\$8,392
3XX	\$9,885





# Item Number AFR0285XX \$5,493 AFR0286XX \$6,185 AFR0287XX \$8,188 AFR0288XX \$9,797 8' AFR0289XX \$11,941

# **Double Stainless Steel Slide**

Decks: 3' to 8' Ages: 2-5, 5-12

#### Deck Height Item Number

\$7,037	AFR0290XX	3′
\$8,419	AFR0291XX	4'
\$10,814	AFR0292XX	5′
\$12,629	AFR0293XX	6′
\$15,532	AFR0294XX	8′

# **Motion**

# Motion

















\$5,982 **4-Seat See-Saw** Model: TFR0684XX Use Zone: 21' x 14' Ages: 2-5, 5-12



Use Zone: 14' x 17' Ages: 5-12





(Also available in Sports Themes)



Ages: 2-12



Superior 108



Whirl & Twirl Model: TFR0615XX Use Zone: 15' 7" x 15' 7" Ages: 5-12 \$932

# Inclusive

**Inclusive Atom Spinner** Model: TFR0659XX Ages: 2-5, 5-12 \$8,105 Capacity: 6 Use Zone: 9'+ Radius Recommended



\$4,859 **Spinner** Model: PLD0004XX Use Zone: 14' x 14' Ages: 2-12



\$14,238 **Orbit** Model: PLD0009XX Use Zone: 18' x 18' Ages: 5-12

# Motion

# **Motion**





\$2,918 Shuttle Rider Model: TFS0047XX Use Zone: 17' x 17' Ages: 2-5



\$1,161 Motorcycle Rider Wally the Whale Rider Use Zone: 17' x 17' Model: 90018201XX Ages: 2-5 Use Zone: 17' x 17' **1 Seat:** TFS0025XX **\$2,287** Ages: 2-12 **2 Seat:** TFS0023XX **\$2,973** 



Freddie the Frog Rider Model: 90018202XX Use Zone: 17' x 17' Ages: 2-12



Pig Rider Model: TFS0027XX Use Zone: 17' x 17' Ages: 12-23 Months, 2-5



Use Zone: 17' x 17'

Ages: 2-5



Model: TFS0048XX Use Zone: 17' x 17' Ages: 2-5, 5-12

\$2,287 **Bear Rider** Model: TFS0020XX Use Zone: 17' x 17' Ages: 12-23 Months, 2-5

#### \$2,287 **Stegosaurus Rider**

Model: TFS0032XX Use Zone: 17' x 17' Ages: 12-23 Months, 2-5

\$2,287 Lion Rider Model: TFS0028XX Use Zone: 17' x 17' Ages: 12-23 Months, 2-5

Freestanding Play 111









# Swing Frames & Zip Line

#### Single Post Swing Frames

Constructed from 5" (without shade) or  $6\frac{5}{8}$ " (with shade) diameter steel, these frames feature an 8' height and are available with or without shade. Version with shade is IPEMA Certified and ASTM F1487-17 Compliant.

## Without Shade

Bays	Item Number	Use Zone	
1	TFR0622XX	24' x 32'	\$2,084
2	TFR0623XX	36' x 32'	\$3,720
3	TFR0624XX	47' x 32'	\$5,507
4	TFR0625XX	59' x 32'	\$7,292
Add-A-Bay	TFR0627XX	Add 11' x 32'	. \$1,825

## With Standard Shade

Bays	Item Number	Use Zone	
1	RSW23516G	24' x 32'	\$9,246
2	RSW3516G	36' x 32'	\$13,473
3	RSW46516G	47' x 32'	\$17,963
4	RSW5816G	58' x 32'	\$22,454



Add-On Cantilever Swing Our Cantilever Swing is an add-on swing option for our Single Post Swing Frame Without Shade. Product includes a bucket seat, fittings, and a horizontal arm. Ages 6-23 Months Ages 24-47 Months

\$1,519

Model: EFR0150XX Model: EFR0148XX \$1,519

# Arch Swing Frame

For Traditional Swing Seats

Post Size	Bays	Item Number	Use Zone	
	1	TFR3501XX	24' x 32'	\$2,738
	2	TFR3502XX	36' x 32'	\$4,222
3.5″	3	TFR3503XX	48' x 32'	\$5,702
	4	TFR3504XX	58' x 32'	\$7,185
	Add-A-Bay	TFR3500XX	Add 11' x 32'	\$1,494
	1	EFR0116XX	24' x 32'	\$4,015
	2	EFR0117XX	36' x 32'	\$6,573
5″	3	EFR0118XX	48' x 32'	\$9,135
	4	EFR0119XX	58' x 32'	\$11,687
	Add-A-Bay	EFR0120XX	Add 11' x 32'	. \$2,568

## For Tire Swings

Our tire swing frame is made from 5" steel tubing.

Bays	Item Number	Use Zone	
1	90015991XX	22' x 28'	\$4,235
2	90015992XX	22' x 44'	\$7,001
3	90015993XX	22' x 59'	\$9,766
4	90015994XX	22' x 74'	\$12,531
Add-A-Bay	90945900XX	Add 11' x 22'	\$2,777

#### Standard Swing Frames

Constructed from 2 <sup>3</sup>/<sub>8</sub>" galvanized steel tubing with cast aluminum junctions, these swing frames feature an 8' or 10' height. The part numbers below are for galvanized frames. To order a powder coated frame for an upcharge, replace "XX" with "PC" in the part number.

	<u><b>Bi-Pod</b></u> Available in an 8	' height only.	/	Λ
	Bays	Item Number	Use Zone	
\$1,575	1	90015401XX	25' x 32'	/
\$2,208	2	90015402XX	36' x 32'	
\$3,123	3	90015403XX	47' x 32'	
\$1,016	Add-A-Bay	90915400XX	Add 11' x 32'	

	<u>Tri-Pod</u>			
	Height	Bays	Item Number	Use Zone
\$2,167		1	90015301XX	33' x 32'
\$2,528	8′ .	2	90015302XX	45' x 32'
\$3,540	0	3	90015303XX	56' x 32'
\$1,022	-	Add-A-Bay	90015300XX	33' x 32'
\$1,732		1	90015311XX	36' x 40'
\$2,695	10′ •	2	90015312XX	47' x 40'
\$3,774		3	90015313XX	58' x 40'
\$1,095		Add-A-Bay	90015391XX	Add 11' x 32'

	Inclusive Team Swing				
	Frame	Standard	Add-A-Bay		L
\$4,264	3.5″	PLD0018XX	PLD0019XX <b>\$3,786</b>		I.
\$5,492	5″	PLD0021XX	PLD0022XX <b>\$4,264</b>	2	f















#### See Me Swing

The See Me Swing is designed to allow adult and child to swing while face to face.

Ages 6-23 Months Model: TFR0660XX **\$2,299** Bucket Seat Only Available in Black

Ages 24-47 Months Model: TFR0662XX **\$2,299** 

# Belt Seats

Our molded belt seats feature galvanized triangle hardware and high carbon steel spring inserts to resist vandalism. Available in red, yellow, green, blue, black, and tan. Galvanized or yellow PVC coated chain is available. Sold as a set of two.

Chain Type	Chain Link	Item Number	
Galvanized	8′	90015108XX	\$273
Galvanized	10′	90015110XX	\$293
Yellow PVC	8'	90015208XX	\$550
	10′	90015210XX	\$654

#### **Bucket Seats**

Our full bucket seats feature high backs and full stainless steel inserts. These seats are available as for ages 24-47 months with 54" chains in red, yellow, green, blue, or black. Sold as a set of two.

Chain Type	Item Number	
Galvanized	90015130XX	\$558
Yellow PVC	90015230XX	\$765

#### **Tire Swing Seats**

Our Tire Swing Seat includes one tire and all galvanized chains and hardware. Order one item number per bay. Tires are made from durable, black roto-molded plastic. Model: TFR0612XX \$528

# Inclusive

#### **Inclusive Swing Seat Set**

This seat is designed for children aged 2-5 or 5-12 who need support to maintain a seated position. Each seat comes with galvanized chain. Available in any roto-molded plastic color with a yellow or beige brace. Ages 2-5 version pictured. Ages 5-12 does not feature leg support tabs.

Ages Item Number		
2-5	BSIS-25	\$932
5-12	BSIS-512	\$932

\$197 **Beveled Swing Mat** 40" x 40" x 1 ½" Model: WM-05



6" Inch Center Hole Model: TFR0718XX





\$2,784 Soccer Goals Set Model: 60019202XX Ages: 2-12 Dimensions: 12' x 6' Height Includes Two Goals with Nets Replacement Nets MSC-1585XX \$613



114 Superior

Run from daisy to daisy as they light up to see how many you can touch before the clock runs out. No power source req

\$13,671 Inclusive Daisy**Dash**™ Model: DD1508IG Dimensions: 15' Dia. x 8' Height Ages: 2-12

# \$487 **Tether Ball**

Model: 60019301XX Ages: 2-12


 Replacement Ball with Cord

 Standard Ball 60019311XX
 \$86

 Fireball 60019411XX
 \$122

# Nature-Inspired Play & Balance

# **Nature-Inspired Play**



116 **Superior** 

# 



Large Climbing Boulder Use Zone: 19' 7" x 17' 5" Height: 8' Ages: 5-12 Granite: GRN-LG \$27,632 Sandstone: SND-LG \$27,880 Medium Climbing Boulder Use Zone: 18' 6" x 17' Height: 5' Ages: 2-12 Granite Color: GRN-MD \$15,427 Sandstone Color: SND-ML\$17,158





11.5" Height: MS-02XX 15.5" Height: MS-03XX 19.5" Height: MS-04XX

11.5" \$653 15.5" \$691 19.5" \$745

Balance Beam

Ages: 2-5, 5-12 (Depending on Installation Height)

Style	Length	Use Zone	Item Number	
Zig-Zag	9.75′	15' x 22'	90021016XX	\$722
Straight	6′	13′ x 18′	90021006XX	\$576
	8′	13' x 20'	90021008XX	\$621

# Lily Pad Walk

Ages: 2-5, 5-12

Number of Pads	Use Zone	Item Number	
1	N/A	TFR14881XX	\$397
3	15' x 12'	90021200XX	\$940
5	15' x 18'	90021100XX	\$1,551

# **Musical Instruments**





Model: RECF0056XX In-Ground Mount \$1,752

Flower Model: FWR-#-IG-SRP



**Tuned Drums** Cap Colors: Rainbow, Natural, or Moss/Tan



Multiple Colors and Sizes Available

# **Musical Instruments**



Solo with Aluminum Keys Model: TFR0745XX Includes In-Ground Mount Kit



Solo with Fiberglass Keys Model: TFR0746XX Includes In-Ground Mount Kit





Harp \$5,889



Model: HRP-IG-SRP Includes Surface/In-Ground Mount





Pegasus Model: PEG-#-REC-SRP In-Ground or Surface Mount



Model: MRAY-IG-SRP Includes Surface/In-Ground Mount



\$6,239 Imbarimba Model: IMBA-#-REC-SRP In-Ground or Surface Mount



Model: RHYT-#-REC-SRP In-Ground or Surface Mount







Butterfly Model: BFLY-#-IG-SRP Multiple Colors and Sizes Available





Lily Pad Cymbals \$4,089 Model: LPAD-G-IG-REC-SRP Includes In-Ground Mount Kit



In-Ground Mount Model: 77003 \$29



118

Superior

#### Additional Mallets Sold Separately Inclusive Mallets Also Available





Composer Model: TFR0748XX Includes In-Ground Mount Kit



#### \$2,719 Calypso

Model: CPSO-#-IG-SRP Green (G) or Gray (S) Posts



#### \$4,349 Griffin

Model: GRIF-#-REC-SRP In-Ground or Surface Mount



\$6,379 **Tenor Tree** Model: TREE-#-SRP In-Ground or Surface Mount



Duo Model: TFR0747XX Includes In-Ground Mount Kit



Swirl \$7,669 Model: SWRL-#-REC-SRP In-Ground or Surface Mount



#### \$5,049 Pagoda Bells

Model: PBEL-IG-REC-SRP Includes In-Ground Mount

Caterpillar \$4,305 New! Model: CATR-#-SRP In-Ground or Surface Mount

## Freestanding Play 119

# **Dramatic Play**





# Model: PS3-28227

Includes: Freestanding Gas Station Facade, Freestanding Store Front, a pair of Talk Tubes, and three Traffic Signs


Rubber track and Ground Level Arch Bridge not included.



Trike Shed Model: RECF0081XX



Standard Gas Station Facade Model: 90000004XX Ages: 2-5, 5-12



Ground Level Arch Bridge Model: AFR0008XX Ages: 2-12

Talk Tube Ages: 2-5, 5-12 Mount: In-ground 3.5" Post: TFR04700XX \$799 5" Post: TFR04699XX \$913

**Traffic Signs** 



\$487 Railroad Crossing Model: TFR12150XX Size: 24" x 24"



Size: 10" x 32"

\$487

Stop

Model: TFR08297XX

Size: 24" x 24"



Yield Model: TFR09022XX Size: 241/4" x 241/4"



\$487 No Parking Model: TFR12151XX Size: 20" x 24"

# **Dramatic Play**







School Bus Spring Mounted: 46515\* **\$13,699** Post Mounted: 49221 \$13,777 Ages: 2-5 \*Use Zone: 20' x 16'



Model: TFR0653XX Ages: 2-12 Clearance Zone: 17' x 13'

What's the difference between a use zone and a clearance zone? A use, or safety, zone is the amount of required clear space around play equipment. A clearance zone is the suggested amount of clear space when no use zone is required.

Superior 120



Ambulance Spring Mounted: 46520 **\$14,558** Post Mounted: 47507 \$13,662 Ages: 2-5 Use Zone: 20' x 16'



\$12,252

Off-Road Truck Model: 49222 Ages: 2-5 Clearance Zone: 16' x 11'


- 124 Climbers
  127 Bridges & Connectors
  130 Active
  131 Overhead Events
  132 Slides
- 134 Activity Panels
- 138 Panel Accessories & Decks
- 139 Stairs & Ramps
- 140 Roofs & Modular Shade

Play

0

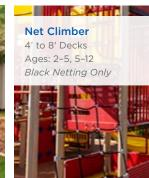












**Rock Wall** 

Deck 2' to 8'

Ages: 2-5, 5-12

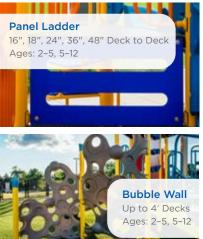
From Ground to



Concentration Climber

2' to 8' Decks

Ages: 2-5, 5-12



**Clover Climber** 2' to 8' Decks

Ages: 2-5, 5-12



**Coil Climber** 3' to 8' Decks Ages: 2-5, 5-12

Lily Pad Climber

2' and 3' Decks Only Ages: 2-5, 5-12

**Mountain Climber** 

3' and 5' Decks Only

Ages: 5-12





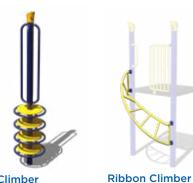


Lava Climber 3' to 6' Decks Ages: 2-12

Astro Climber 3' to 4' Decks New!



Sail Climber 3' to 8' Decks 2' to 8' Decks Ages: 2-5, 5-12



Disk Climber Deck Must Be Even or Higher Than Top Disk Ages: 2-5, 5-12

3' to 8' Decks

Ages: 5-12







Delta Arch Climber 4', 5', and 6' Decks Only Ages: 5-12

**Delta Spiral Climber** 4' and 6' Decks Left and Right Config. Ages: 2-5, 5-12



New! Ages: 2-12

Ages: 2–12



**Quick Climber** 2' to 8' Decks



3' to 6' Decks Ages: 2-5, 5-12

Delta Mountain Climber Tetra Double Climber 3' to 6' Decks Ages: 2-5, 5-12



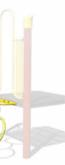
**Tetra Twist Climber** 3' to 8' Decks Ages: 2-5, 5-12



Arch Plank Climber 4' Decks Only










**Zipper Climber** 3' to 8' Decks Ages: 2-5, 5-12



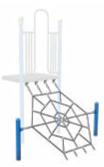
PVC Cargo Net Climber Hex Net Climber 2' to 5' Decks Ages: 2-5, 5-12



Sliding Pole 2' to 6' Decks Ages: 5-12



Man Hole Climber 2' to 8' Decks Ages: 5-12

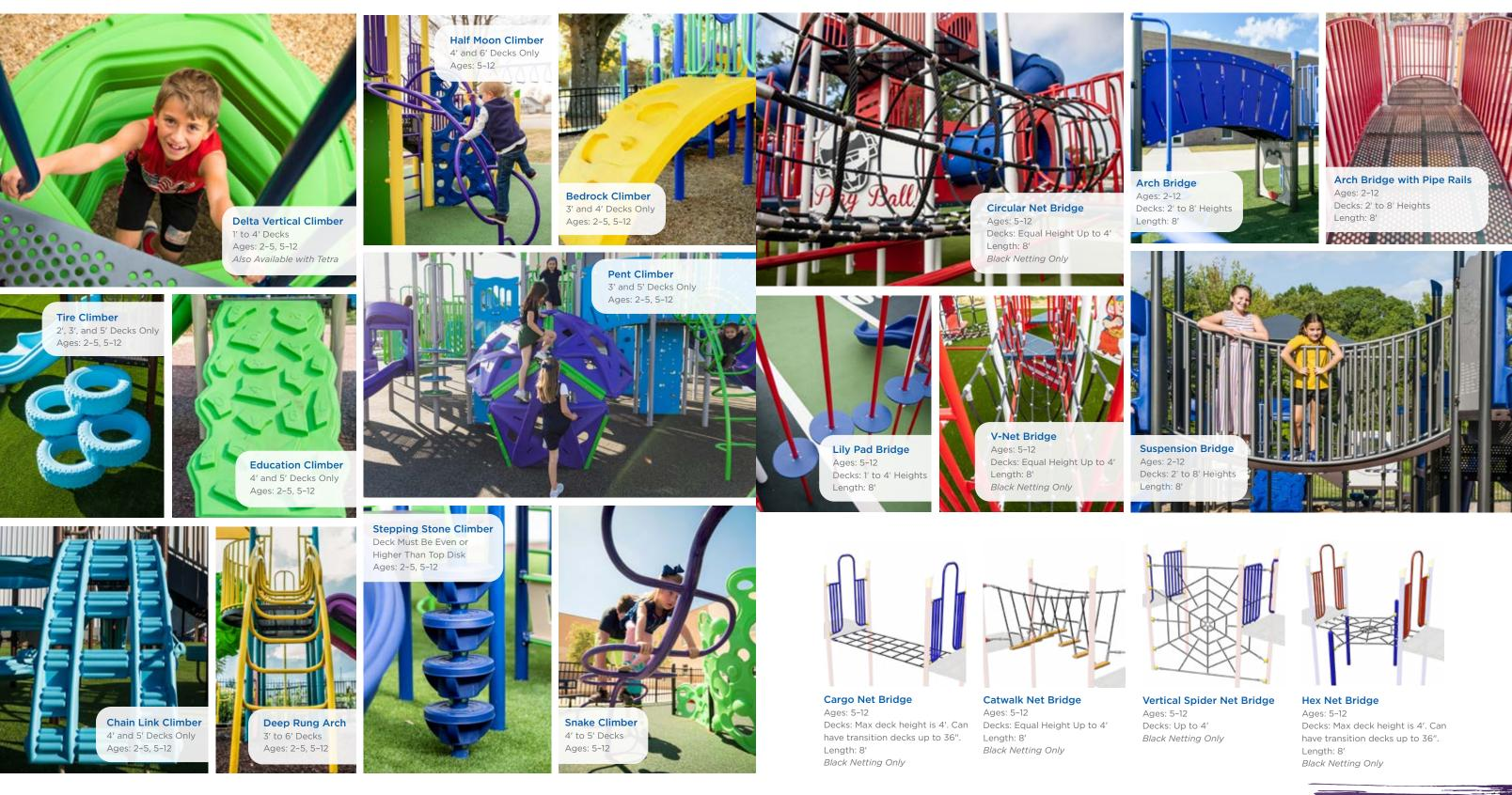


4' to 6' Decks Ages: 2-5, 5-12 Black Netting Only

# Components 125

# Climbers

# **Bridges & Deck Connectors**







# **Bridges & Deck Connectors**



Deck-to-Deck Delta Arch Climber Ages: 5-12 Decks: 2' to 6' of Equal Height Length: 8' or 12'




Length: 8'


**Funnel Bridge with Mesh Barriers** Ages: 2-12 Decks: 2' to 8' Heights Length: 8'

Rockin' Glide Ages: 2-5, 5-12

Capacity: 6 & One Mobility Device Decks: 12", 18", and 24" Heights *Turning Space ADA Compliant per 304.3.1* Circular Space



Rock Face Traverse Link New! Ages: 5-12 Decks: 4' Length: 8'



Inclined 2' Bubble Tunnel Ages: 2-12 Decks: Unequal Height Length: 4'




Spiral Tetra Deck-to-Deck Ages: 5-12 Decks: 1' to 4' Heights Length: 8'



Ages: 5-12 Decks: 2' to 2 ½' Heights Length: 8'



Squiggle Walk Bridge Ages: 5-12 Decks: 1' to 2 ½' Heights Length: 8'



Funnel Bridge with HDPE Barriers Ages: 2–12 Decks: 2' to 8' Heights Length: 8'



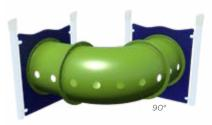
Funnel Bridge with Mesh Barriers Ages: 2-12 Decks: 2' to 8' Heights Length: 8'



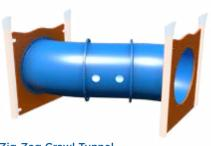
Arch Bridge Transition Ages: 2-12 Decks: Unequal Height (1' Elevation) Length: 4'



Straight Crawl Tunnel 4', 6', and 8' Lengths Ages: 2-5, 5-12 Available for 5" Posts with 48" Decks or 3.5" Posts with 46.5" Decks



**Curved Crawl Tunnel** 60°, 90°, and 180° Curve Degrees Ages: 2-5, 5-12 Available for 5" Posts with 48" Decks or 3.5" Posts with 46.5" Decks



Zig-Zag Crawl Tunnel Left or Right Zig-Zag Ages: 2-5, 5-12 Decks: Equal Height Offset by 24" Available for 5" Posts with 48" Decks or 3.5" Posts with 46.5" Decks







#### Chain Link Climber

Ages: 5-12 Decks: Unequal Height (36" and 48") Length: 11'



90° Bridge Ages: 2-12 Decks: 2' to 8' Heights





**Inclined Crawl Tunnel** 12" and 24" Incline

Ages: 2-5, 5-12 Decks: Unequal Height Available for 5" Posts with 48" Decks or 3.5" Posts with 46.5" Decks



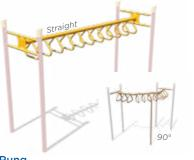
## Wavy Crawl Tunnel

Ages: 2-5, 5-12 Length: 8' Available for 5" Posts with 48" Decks or 3.5" Posts with 46.5" Decks

#### Components 129

# **Active Components**

# **Overhead Events**



Tri-Rung Straight, Zig-Zag, Wavy, 90°, Arched 8' or 12' (Straight Only) Length Ages: 5-12

#### Rung Straight, Zig-Zag, Wavy, 90°, Arched 8' or 12' (Straight Only) Length Ages: 5-12



12' Length Ages: 5-12

Single & Double Arched Trapeze Ring



8' Length Ages: 5-12



360° Orbital 8' Length Ages: 5-12



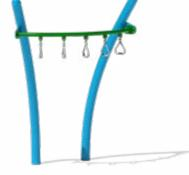


Ages: 5-12

Trapeze Ring Arched, Inverted Arched, Curved Ages: 5-12 Contraction of the local division of the loc



**Curved Wheel Swinger** Ages: 5-12




**Curved Corner Trapeze Ring** Ages: 5-12



Straight

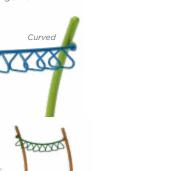
**Climbing Wall** Straight, Curved Ages: 5-12



Tri-Rung Ladder Arched, Inverted Arched, Curved Ages: 5-12



Rail Glide



Ages: 5-12





Loop Rung

Straight, 90°

8' Length Ages: 5-12

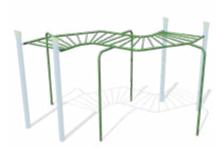
270° Circle Ring





Double





Offset Straight Rung 14' Length Ages: 5-12



Single & Double Parallel Bar 8' Length Ages: 5-12






# **3-Wheel Swinger**

8' Length Ages: 5-12



**Over Under** 8' Length Ages: 5-12



# Slides







4', 5', and 8' Deck Heights Ages: 2-5, 5-12









**Curve Slide** Left Config.: 4' Deck Height Right Config.: 4' & 5' Deck Heights Ages: 2-5, 5-12 5' Double Curve Slide Also Available

4' to 8' Deck Heights 8' Deck Height Ages: 5-12

**Tri-Chute Slide** 

Multiple Configs.

Ages: 2-5, 5-12

Over & Under Chute Slide 8' Deck Height Ages: 2-5, 5-12

Straight Tube Slide 90° Turn Tube Slide 2' to 8' Deck Heights Ages: 2-5, 5-12



Multiple Configs.

Ages: 5-12



**Triple Bedway Slide** Decks: 5' Ages: 2-12

**Roller Slide** 5' Deck Height Ages: 2-12







Snake Chute Slide 6' to 8' Deck Heights Left and Right Config. Ages: 5-12

Double Entry Chute Slide 4' to 8' Deck Heights Multiple Configs. Ages: 2-5, 5-12

2' to 8' Deck Heights Left and Right Configs. Available for 5" Posts with 48" Decks or 3.5" Posts with 46.5" Decks

# Zig-Zag Tube Slide

4' to 8' Deck Heights Left and Right Configs. Ages: 2-5, 5-12 Available for 5" Posts with 48" Decks or 3.5" Posts with 46.5" Decks

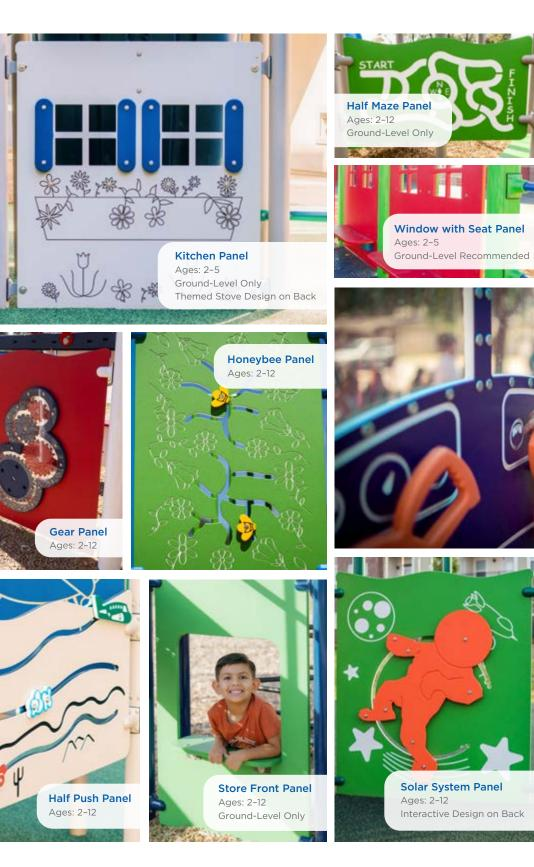
#### Tube-to-Chute Slide New! 8' to 14' Deck Heights Left and Right Configs. Ages: 2-5, 5-12

Single Stainless Steel Slide Decks: 3' to 8'

Ages: 2-5, 5-12

**Double Stainless Steel Slide** Decks: 3' to 8' Ages: 2-5, 5-12

# **Ground-Based & Standard Activity Panels**





**Airplane Panel** Ages: 2-12

Half Yoke Motion Panel

Half Drive Shift Panel

Ages: 2-12

Ages: 2-12







**Tri-Yoke Panel** Ages: 2-12

**Radar Station Panel** Ages: 2-12

**Clock Panel** Ages: 2-12



**Animal Maze Panel** Race Car Panel Ages: 2-12 Ages: 5-12

**Starburst Panel** 

ABCDL

FGHIJ

**KLMN0** 

PORSI

Alpha Panel

Ages: 2-5

Ages: 2-12

Window Panel Ages: 2-5 Ground-Level Recommended







**English to Spanish** Panel


English -



Ages: 2-12



State Panel Ages: 2-12 Available for All States



tes the numbers 1 through Back

**Braille Panel** Ages: 5-12



Superior 134







**Radial Engine Panel** Ages: 2-12



**Bubble Panel** Ages: 2-12





**Tic-Tac-Toe Panel** 



Crawl Through Panel Ages: 2-12 Ground-Level Only



Slotted Panel Ages: 2-12



Geo Panel Ages: 2-5



Iris Panel New! Ages: 2-12

**Driving Panel** 

Ages: 2-12



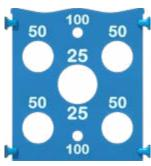
Half Gear Panel Ages: 2-12 Ground-Level Only

Puppet

Ages: 2-12



Frog Crawl Through Panel Ages: 2-12 Ground-Level Only



Ball Toss Panel Ages: 2-12 Ground-Level Only

...

Ages: 2-12

-----

Fire Truck Engine Panel Back



Back Spaceship Panel Ages: 2-12

How High Can You Jump?

6'-0"

5'-0"

4'-6"

4'-0"

3'-6"

5'-6"

72"

60"

48"

Jump Panel

For a 36" Deck Height

Ages: 5-12

42"

66"

54"





Pirate Hide & Seek Ages: 2-12 5 Panel Set

Din-O-Find Hide & Seek Ages: 2-12 4 Panel Set





Pond Explorer\* Ages: 2-12

Kaleidoscope Ages: 2-12



Fish Tile Slide\* Ages: 2-12



Solar Explorer\*

Ages: 2-12



Ages: 2-12





Flower Explorer\*



**Toucan Panel** Ages: 2-12



**Monkey Panel** Ages: 2-12



Snake Panel Ages: 2-12



Wonders of The World Finger Maze Panel Ages: 5-12



Alien Maze Panel Ages: 2-5



With or Without Wheel









ഷല

**Butterfly Panel** Ages: 2-12



Piano Panel Back Ages: 2-12



**Pipe Wall** Ages: 2-12



Ages: 2-12



**Transportation Hide & Seek** Ages: 2-12 5 Panel Set



Monster Hide & Seek Ages: 2-12 5 Panel Set



Spin Maze Ages: 2-12



Butterfly Tile Slide\* Ages: 2-12



Spider Explorer\* Ages: 2-12



4 In A Row\* Ages: 2-12



Frog Tile Slide\* Ages: 2-12

#### **Double-Sided Activity Panels**

Activity panels with an asterisk (\*) can be double-sided. Pair two panels with an asterisk to create your own doublesided activity panel.

Integrated Duo Ages: 2–12 Ground-Level Only

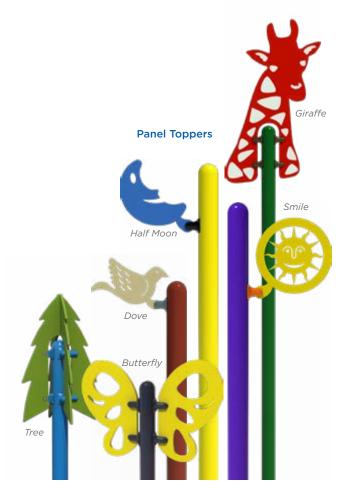


Integrated Composer Ages: 2-12

Ground-Level Only

# Panel Accessories & Decks






# **Ramps & Stairs**






**Diagonal Deck** For 3.5" and 5" posts




Half Hex Deck For 3.5" and 5" posts



Sun Deck



**Rectangle Deck** For 3.5" and 5" posts Available for 3.5" posts Not for 46.5" openings Includes Gate or Gate and Steering Wheel







Access Climb New! Deck For 5" posts



Double

ADA Ramp with Handrails Available for 5" Posts Only 6' or 12' Length Single or Double Width Available

**ADA Transition** 

3' and 4' Deck Heights

Left and Right Configs.

Station

ADA Ramp with Barriers Available for 5" Posts Only 6' or 12' Length Single or Double Width Available



Ground-to-Deck Stairs 2' to 6' and 8' Deck Heights





For 3.5" and 5" posts

**Triangle Deck** For 3.5" and 5" posts

**Transition Deck** For 3.5" and 5" posts

Tower Deck For 5" posts



## Sensory Ramp

Available for 5" Posts Only 4' x 12'

- Available Activities:
- Duo Musical Instrument
- Solo Musical Instrument
- Ball Maze
- Kaleidoscope
- Pond & Flower Explorer
- Frog Slide Tile
- 4 in a Row



Traverse Ramp Available for 5" posts 6' or 12' length Single Width Available



12" to 16" Deck Heights Available With or Without



Deck-to-Deck ADA **Transition Stair** 12", 16", 24", 32", or 36" Elevation Change



Deck-to-Deck **Transition Stair** 21" and 33" Incline

# Roofs

# Modular Shades









**Ridge Square Roof** For Square and Rectangle Decks



Shingle Hexagon Roof For Hexagon Decks





Arched Split Roof For Square Decks



Shingle Gable Roof For Square and Rectangle Decks



**Eclipse Roof** Side Accent Color Panel Available



**Ridge Gable Roof** For Square and Rectangle Decks



( New! For Octagon Decks



Square Shade • For Square Decks • 12' Size • Glide Elbow™ Fabric Release

# **Rectangle Shade**

• For Rectangle Decks Multiple Sizes
For 3.5" Diameter Posts
Glide Elbow™ Fabric Release



Hexagon Pinwheel Shade • For Multiple Deck Shapes 12' and 16' Sizes
Glide Elbow™ Fabric Release Patented Design

# Quad Sail Shade • For Square Decks • Multiple Sizes • Glide Elbow™ Fabric Release





#### Hexagon Shade

- Varying Sizes For 5″ Diameter Posts Glide Elbow™ Fabric Release



# **Dueling Eclipse Shade**

- For Square Decks
- Patented Design
  Glide Elbow™ Fabric Release



## Octagon Shade

- For Triangle Decks Forming an Octagon

- 14' 4" Size
  For 5" Diameter Posts
  Glide Elbow™ Fabric Release



**Crescent Shade** 

• 7' 4" x 5' 3" Size



行

150 Dog Park

142 Superior

154 Shade, Shelter, & Site Amenities

Constation and the second



CTTT





# Top 6 Safety Surfacing Types

## Unitary Options

### Poured In Place (PIP)

- Two-layer system
- High wear resistance
- Lower maintenance
- Great accessibility
- Add graphics and mix colors

#### **Bonded Rubber**

- Made from recycled shredded rubber
- Great accessibility
- Medium wear resistance
- Many color options

## **Rubber Tiles**

• Easy to repair Z

1

2

4

5

- Highly accessible
- High wear resistance
- Lower maintenance

## Turf

- Looks like natural grass
- Impact layer and wear layer
- Medium wear resistance
- Low maintenance

## Loose Fill Options

## Loose Fill Rubber

- Made from recycled shredded rubber
- High wear resistance
- High impact attenuation rating
- Mold, animal, and insect resistant

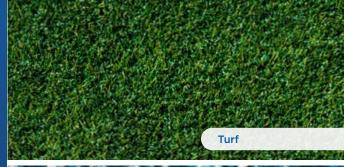
## **Engineered Wood Fiber**

- Economical initial cost
- Specifically for playgrounds
- Requires regular maintenance
- Use of wear mats recommended





**Bonded Rubber** 













#### 12" Landscape Timber

Order These If You're Purchasing a Steel Playground These steel playground kit options include one timber and stake(s). The 4' option includes 1 stake and the 6' option includes two stakes.

Length	Item Number	
4'	90022004XX	\$92
6′	90022006XX	
Border Cap	BMP-0002XX	

Order These If You're Purchasing a Recycled Playground Each item must be purchased separately.

tem Number
LT-4
LT-6
MP-0002XX
LTH

## 4' x 8" Landscape Timber

Order This If You're Purchasing a Steel Playground Model: TFR0634XX Includes Timber and Timber Stake

#### ADA Accessible Ramp System

Our ADA ramp systems allow for easier transitions into your timber-bordered play environment. Designed for timbers that are 12" high.



a Recycled Playground Timber Model: LT-4-8 Stake Model: LTH

#### Order These If You're Purchasing a Steel Playground

			Also Includes	
			9 Stakes, 2 End Caps	\$1,913
Half	TFR0591XX	60" x 43"	6 Stakes, 2 End Caps	\$1,148

#### Order These If You're Purchasing a Recycled Playground

System Item Number Dimensions Also Includes Full TCF0078XX 120" x 43" 9 Stakes, 2 End Caps TCF0077XX 60" x 43" 6 Stakes, 2 End Caps Half

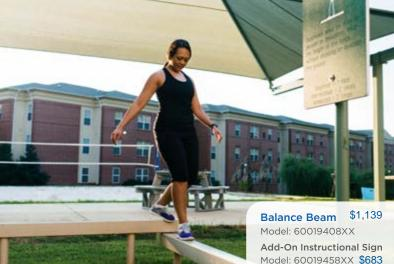
### Age Safety Signs

23 ½" x 15 ½" \$570 2-5: TFR19771XX \$570 2-12: TFR19772XX \$570 5-12: TFR19773XX



# **Fitness Equipment**
















\$1,594 Pull Up and Chin Up Bar Model: 60019403XX Add-On Instructional Sign Model: 60019453XX **\$683** 

\$1,354 Spring Up Bars

Model: 60019410XX

Add-On Instructional Sign

Model: 60019460XX \$683

\$1,368 Jump Touch Beam Model: 60019406XX Add-On Instructional Sign Model: 60019456XX **\$683** 





\$1,055 Parallel Bars Model: 60019401XX

Add-On Instructional Sign Model: 60019451XX \$683



Pull-Up and Dip Station Model: AFT14031XX Add-On Instructional Sign Model: TFR0588XX \$683 In-Ground Kit Required: FIT14050XX **\$854** 







#### \$1,269 Stretching Post

Model: 60019404XX Add-On Instructional Sign Model: 60019454XX \$683

#### \$2,573 Sit-Up Bench Model: AFT13972XX

Add-On Instructional Sign Model: 60019457XX \$683 In-Ground Kit Required: FIT14050XX \$854



**Fitness Course** 

\$19,042

Our 10 Station Fitness Course includes all the equipment seen here, plus three signs that have instructions for each piece of equipment.

Model: 60019400XX

- Vertical Ladder
- Beam Jump
- Stretching Post
- Pull Up and Chin Up Bars Balance Beam
- Jump Touch Beam
- Parallel Bars
- Sit-Up Bench
- Spring Up Bars
- Horizontal Ladder
- 3 Large Instructional Signs

## **Fitness Equipment**



Cardio Walker \$6,146 Instructional Sticker Included Ages: 13+ Surface UP164SM In-Ground UP164S



\$4,880 Captain's Chair Ages: 13+ Instructional Sticker Included Surface UP167SM In-Ground UP167S



Instructional Sign with Post & Instructional Sticker

\$5,839 **Chest Press** Ages: 13+ Instructional Sticker Included Surface UP166SM In-Ground UP166S



\$8,130 Accessible Lat Pull Down Ages: 13+ Instructional Sticker Included Surface UP180SM In-Ground UP180S

Accessible ADA Chest Press Ages: 13+ Instructional Sticker Included Surface UP179SM In-Ground UP179S \$7,665 \$8,103



Instructional Sticker Included

Model: UP352

Instructional Sign Included

Ages: 13+

Surface UP216SM In-Ground UP216S



\$7,085 Accessible ADA Hand Cycle Ages: 13+ Instructional Sticker Included Surface UP217SM In-Ground UP217S



Plyometric Box Ages: 13+ Instructional Sign Included Heights Available:

\$1,120 6" Model: UP172 12" Model: UP173 \$1,118 **\$1,172 18**" Model: UP174 **24**" Model: UP175 **\$1,215** 

Horizontal Chin-Up Station

## \$746 **Balance Plank Station** Model: UP176

Ages: 13+ Instructional Sign Included



**Balance Board Station** Model: UP177 Ages: 13+ Instructional Sign Included



\$1,563 **Push-Up Station** Model: UP224 Ages: 13+ Instructional Sticker Included







\$2,454 \$4,583 Assisted Balance Walk



**Assisted Step Trainer** Model: UP353 Ages: 13+ Instructional Sign Included



\$1,072





Ages: 13+ Instructional Sticker Included



Lat Pull Down Ages: 13+ Instructional Sticker Included Surface UP165SM In-Ground UP165S

\$1,196

Model: UP183

Ages: 13+



\$6,116 Sit-Up/Back Extension Ages: 13+ Instructional Sticker Included

Surface UP168SM In-Ground UP168S



\$6,925 Recumbent Cycle Ages: 13+

Instructional Sticker Included Surface UP215SM In-Ground UP215S



\$5,811 Energy and Strength Wheels Ages: 13+

Instructional Sticker Included Surface UP191SM In-Ground UP191S




Skill Trainer Model: UP354 Ages: 13+ Instructional Sticker Included



Assisted Step Around Model: UP355 Ages: 13+ Instructional Sticker Included



\$3,478 **Assisted Functional Trainer** Model: UP351 Ages: 13+ Instructional Sign Included



# Dog Park Equipment





\$2,620 Nice Turn Model: RECF0013XX



\$1,756 **Step Up** Model: RECF0005XX




Model: RECF0006XX



\$2,176 Climb and Sit Model: RECF0002XX



\$896 Limbone, Anyone? Model: RECF0003XX



**\$3,468 Through the Tunnel** Model: RECF0004XX



\$3,450 Walk the Plank Model: RECF0015XX



\$800 Leash Holder Model: RECF0022XX







\$1,583 **Let's Rest** Model: RECF0009XX

Superior 150

\$1,322 Hurdle Jump Model: RECF0007XX Sold as a set of 4



**\$846 High Jump** Model: RECF0011XX

# **Dog Park Equipment Packages**



# \$11,875 Dog's Best Friend

Model: RECF0017XX Features:

- Intermediate course
- Discounted package pricing
- 28' x 33' recommended area
- Package includes Dog Log, Jump Through, Home Sweet Home, High Jump, Stepping Up, and Climb and Sit





- Package includes Jump Through, Stepping Up, Home Sweet Home, and Nice Turn

#### \$21,470 $\odot$ Beggin' For More Model: RECF0020XX

Features:

- Large area course
- 35' x 64' recommended area
- Package includes Camel Hump Climber,

Through the Tunnel, Home Sweet Home, Dog Log, Jump Through, Let's Rest, Walk the Plank, High Jump, Stepping Up, and Over and Under

## \$12,285 Master Companion 0

Model: RECF0016XX Features:

Advanced course

- Discounted package pricing
- 44' x 34' recommended area
- Package includes Through the Target, Dog Log, Walk the Plank, Limbone Anyone, Over and Under, and Home Sweet Home



\$28,357 Best in Show Model: RECF0021XX



Features: Everything course

- 51' x 52' recommended area
- Package includes all dog play products except Hurdle Jump and Leash Holder







# Complete Your Space

With Just One Company

# Superior Shade -

We offer shade structures for nearly every application. Shop our collection when looking for:

- Playground Shades
  Site Furnishing Shades
  Picnic Area Shades
- Bleacher Shades
- And More!

Visit srpshade.com to learn more.

# Superior Shelter

We offer shelter structures that provide protection from both the weather and the sun. Shop our collection when looking for:

- Picnic Pavilions
- Bleacher Covers
- Wayfinding Kiosks
   And More!


Visit srpshelter.com to learn more.

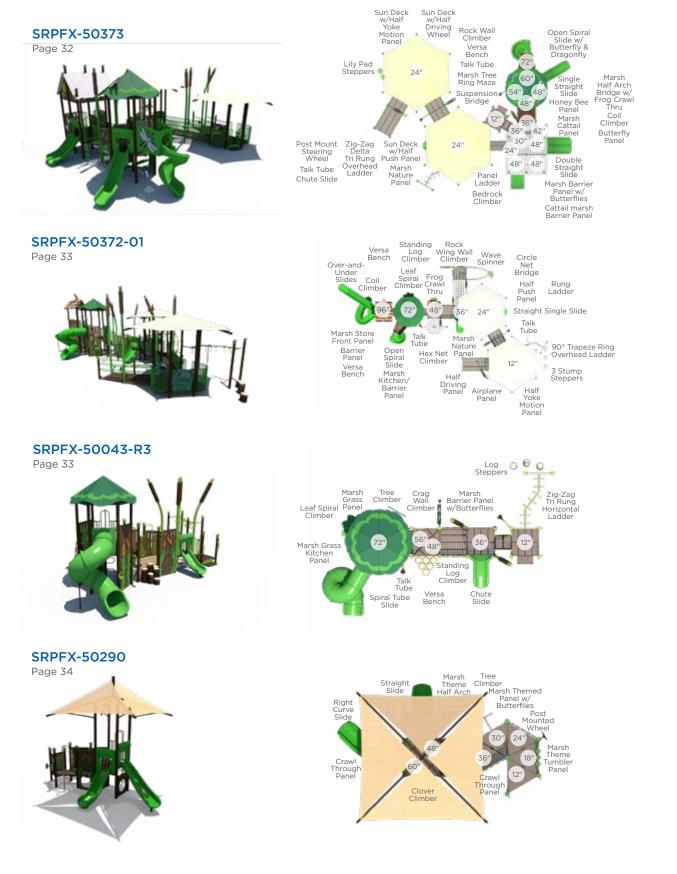
# Superior Amenities

We offer a full line of benches, tables, and trash receptacles in a variety of styles. Shop our collection when looking for:

Tables
Benches
Trash Receptacles
Bike Racks
And More!

Visit srpsiteamenities.com to learn more.

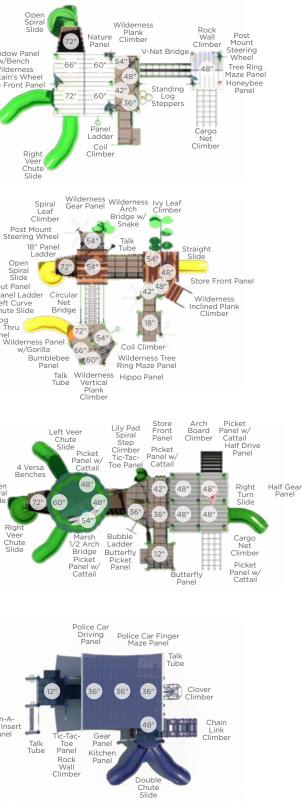




# **Play Structure Overhead Views**



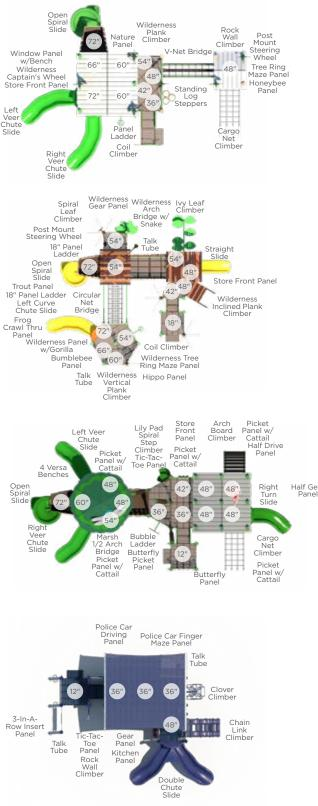
Window Panel w/Bench Wilderness Captain's Wheel Store Front Pane



Frog Crawl Thru Pane

SRPFX-50108-R2 Page 35





SRPFX-50333-01 Page 36



#### SRPFX-50183

Page 36



SRPFX-50303-03 Page 37




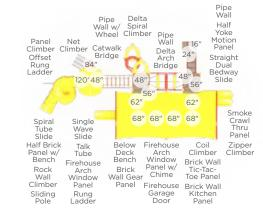
SRPFX-50162-03 Page 37



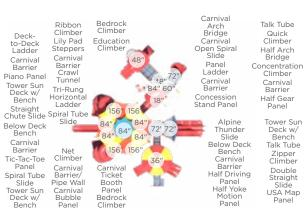
SRPFX-50390-R1 Page 38











Bubble Panel

Gear Panel

Yoke Motion Pump Panel

# **Play Structure Overhead Views**



SRPFX-50220-01



SRPFX-50222-02 Page 39



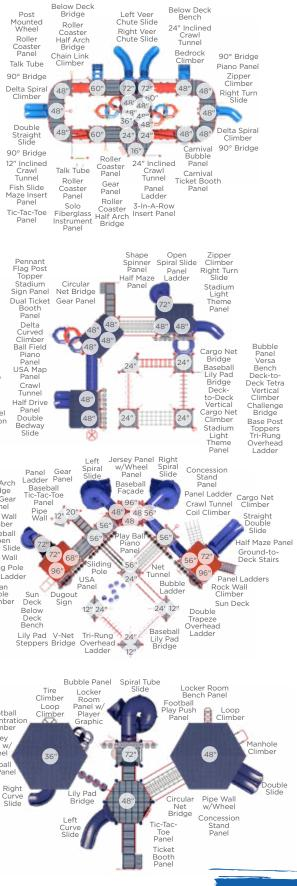
SRPFX-50240 Page 40



Half Arch Bridge Half Gear Panel Rock Wall Climber Baseball Open Spiral Slid . Pipe Wall Sliding Pole Panel Ladder Man Hole Climber

Football Concentrati Jersey Panel w Wheel Footba Push Pa

Curve



## SRPFX-50078-R1



SRPFX-50216 Page 41

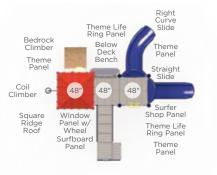


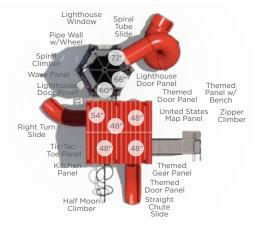
SRPFX-50234 Page 41

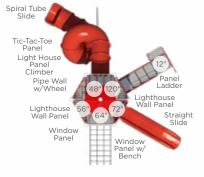


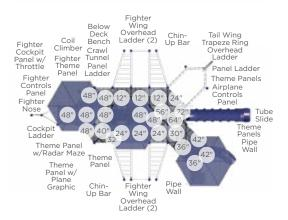
SRPFX-50308-S1 Page 42











# Play Structure Overhead Views







# FX3-SHP512-001 Page 44

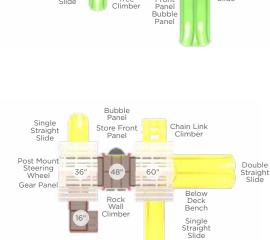


FX3-NAT512-008 Page 45



FX3-FRM212-001 Page 46













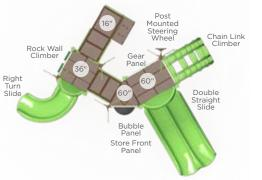




FX3-WST205-001 Page 48







Pipe Wall

Engine Panel

Porthole

Sliding Pole

Double Straight Slide

Ship Pane w/Bubble

Deck Bench

Half Maze Panel Crawl Through Panel

Ship's Bow

3-in-a-

Window

Panel Ball Maze

Right Concentration Porthole Turn Climber Panel Slide Cargo Net Zany Climber Climber

Pipe Wall

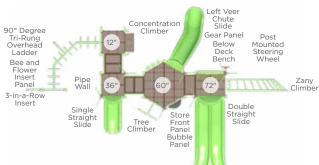
90° Degree Tri-Rung Overhead

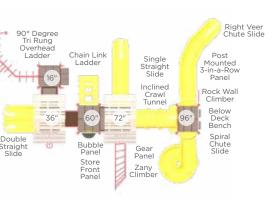
Ladde

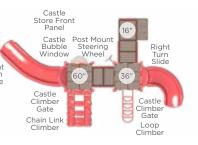
Tic-Tac-Toe Panel

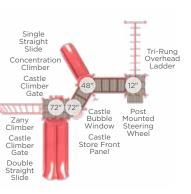
Post Mount Steering Wheel

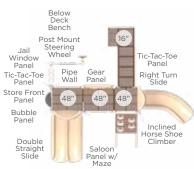
Rock Wall Climber Zipper Climber











## FX3-WST212-001



FX3-TRN212-001 Page 49

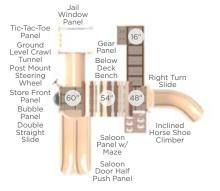


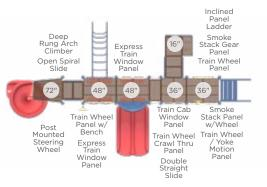
FX3-TRN512-001 Page 49

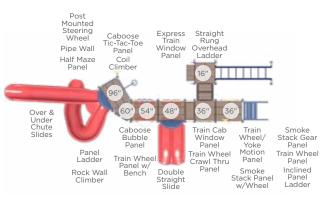


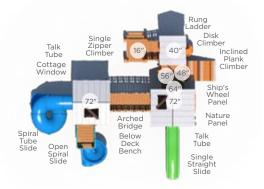
R3FX-30157-R1 Page 50











# **Play Structure Overhead Views**



R3FX-30187



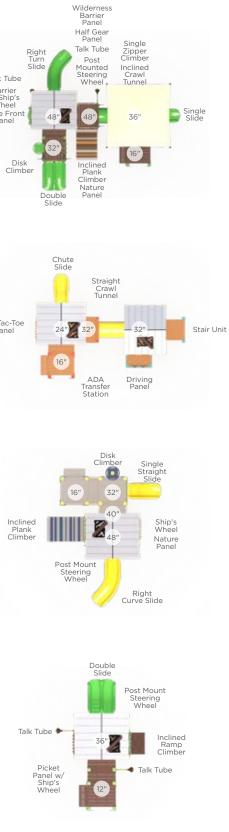
R3FX-30156 Page 51



R3FX-30191 Page 51



Tic-Tac-Toe Panel





R3FX-30076-A-R2 Page 52

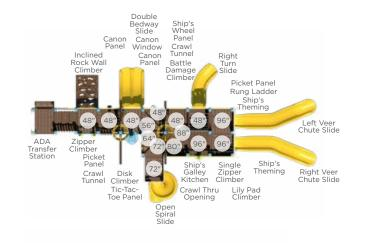


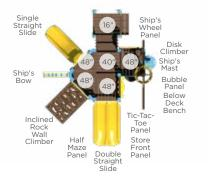
R3FX-30091-003 Page 53



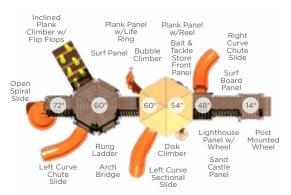
R3FX-30037-02 Page 53



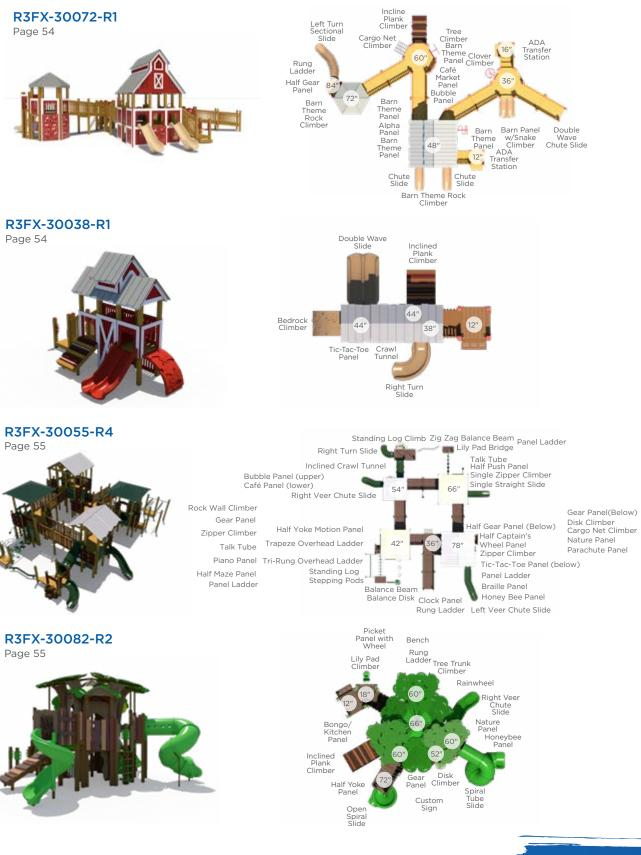




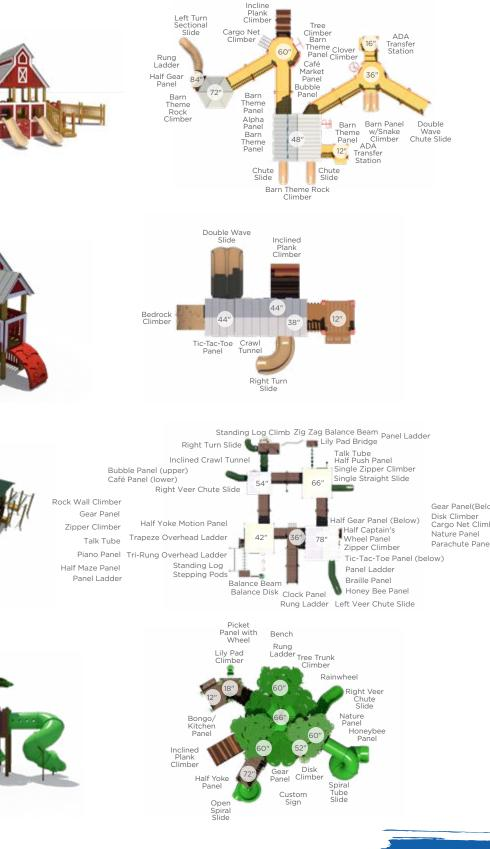




# **Play Structure Overhead Views**







R3FX-30082-R2 Page 55



### R3FX-30093-003

Page 56



**R3FX-30024-R1** Page 56

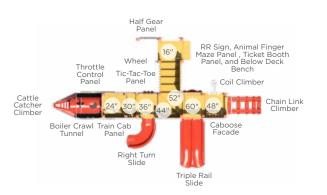


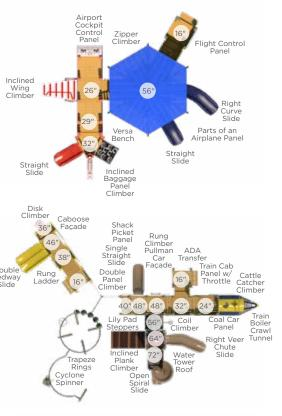
R3FX-30029-R2

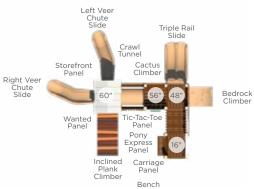


**R3FX-30099** Page 57









# **Play Structure Overhead Views**



FXT-50000 Page 59

**FXT-50003** Page 59

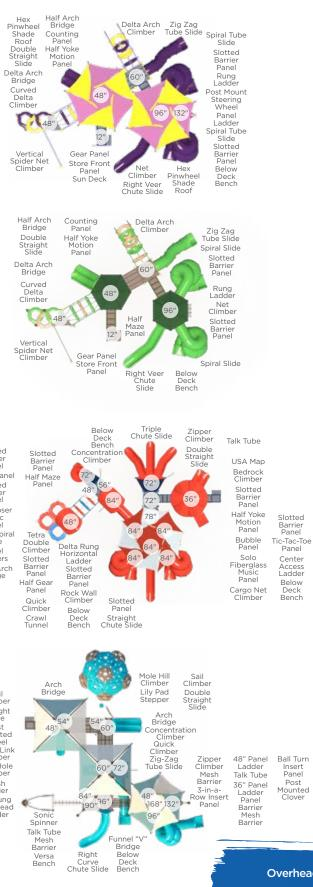


Slotted Barrier Panel Slotted Barrier Panel Composer Music Panel Open Spiral Slide Panel Ladders Delta Arch Bridge

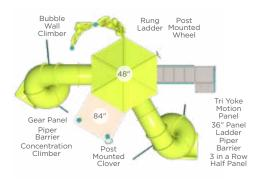
**FXT-50023** Page 60



Coil Climber Straight Slide Post Mounted Chain Link Climber Man Hole Climber Man Hole Climber Tri-Rung Overhead Ladder







Hex

FXT-50015

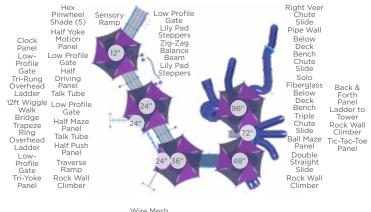


FXT-50012 Page 61



PS5-71362 Page 62









# **Play Structure Overhead Views**







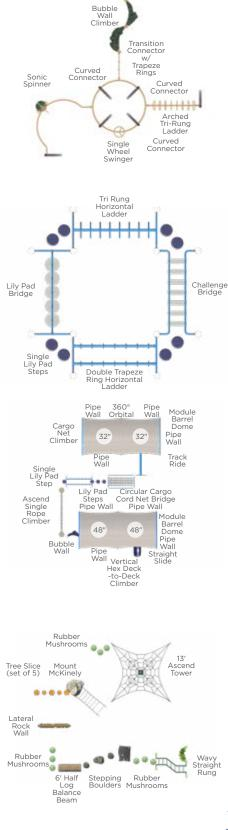


PS5-71366 Page 64



Latera Rock Wall

Rubber Mushro





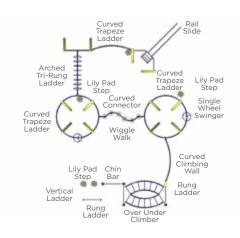


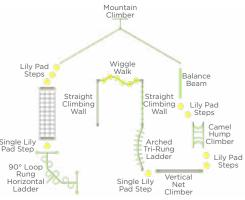
PS3-71844-1 Page 66

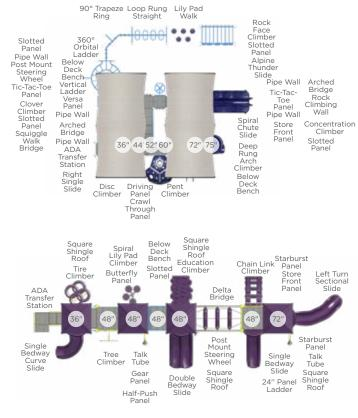


PS5-72546 Page 67









# **Play Structure Overhead Views**



PS5-70851-2 Page 68



Pipe Wa Versa Pane Crawl Thru

Rung

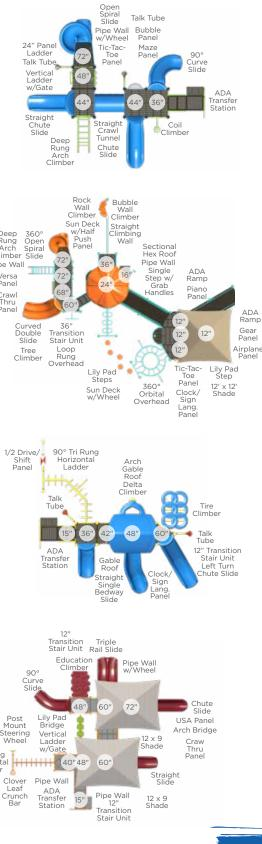
PS3-71021



PS3-71392-1 Page 69



Post Mount Tri Rung Horizonta Ladder Clover Leaf Crunch Bar



## PS3-70058





PS3-71784-1 Page 70

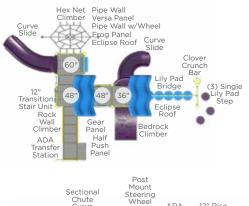


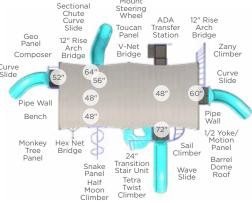
PS3-71731-1 Page 70

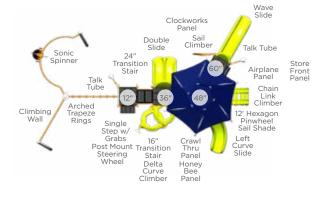


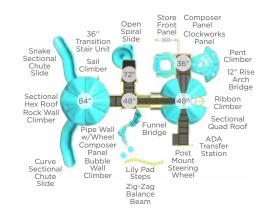
PS3-71814 Page 71











# Play Structure Overhead Views



PS5-71096 Page 72



PS3-71067 Page 72




Single Bedway Slide 

PS3-71313 Page 73



Tetr





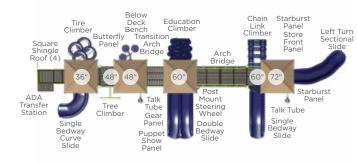
## PS3-71816



PS3-33461-2 Page 74







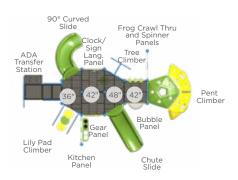
PS3-70570 Page 74



PS3-31908 Page 75



ledwa Curvec Delta ore Front Talk Tube ADA Transition Station Transition Stair Unit Gable Single Slide Tire



# Play Structure Overhead Views



PS3-72374 Page 76



PS3-71835

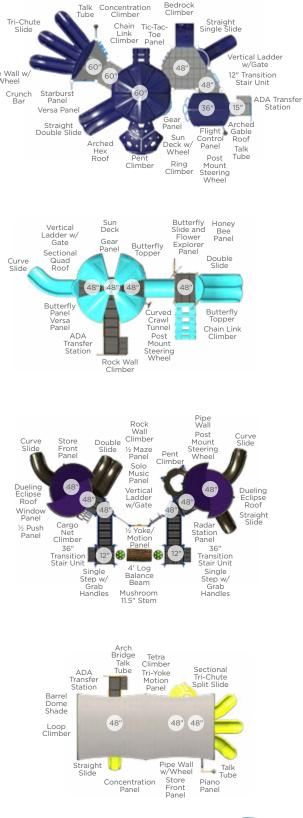
PS3-72373

Page 77



Panel ½ Push Panel

Curve



Superior 176

## PS3-71032

Page 77



PS3-71158 Page 78



PS3-71586 Page 78



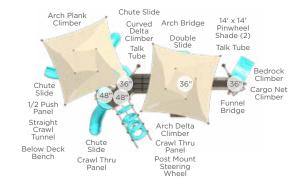
PS5-72553 Page 79





Shing Roo Post Mount urve Steeri W/h ADA Transfe Statio Pipe Wall w/ Wheel Lily Pac Climber w/ Handrail





# Play Structure Overhead Views



PS3-71098 Page 80



PS3-71401 Page 80

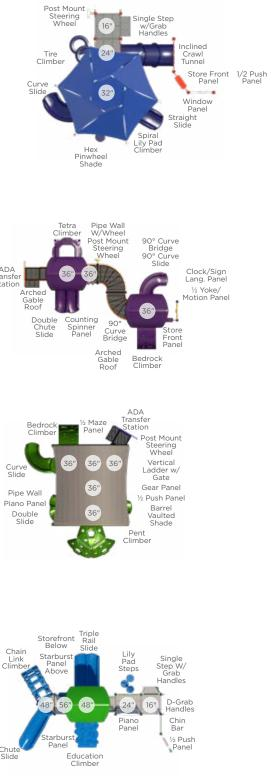


Curve

PS3-31400-1 Page 81







Sectional Hex Roof

ADA Transfer Station

Talk Tube

Single Step w/ Grab Handles

24'' Transition Stair Unit

Double Slide

Alien Maze Panel

Curve

15"

12' x 12' Double Shade Slide

ADA Transfer Station

Curve Slide Rock Wall Climbe

Butterfly

:-Tac Тое

Spinner Panel Store Front Panel

Post Mount Steering Wheel

36" 36'

1/2 Yoke/

Clock/

36"

n Pane

Nature Spinner Panel

36"

wisted Tetra

Slide Double Slide

Pipe Spiral Vall (2) Climber

Talk Stair Tube Unit

Post Mount Steering Wheel

Arched Gable Roof

Bedrock Climber

90° Curve Slide

# PS3-72549

Page 81



PS3-70693 Page 82

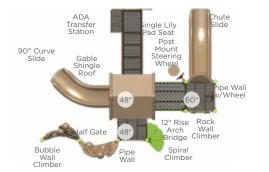


PS3-72216 Page 82



PS3-31905 Page 82





# Play Structure Overhead Views



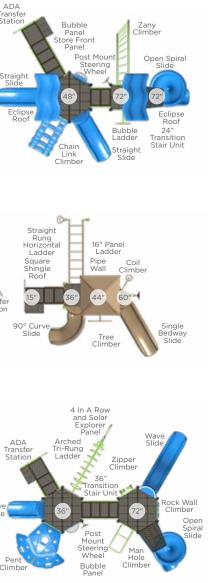


ADA Transfer Station

PS3-72338 Page 83



Clim





Ordering is as easy as contacting your local Superior sales representative. They'll answer any questions and provide up-to-date pricing and shipping information for our products. To start, visit srpplayground.com/why-superior/materials to find your local representative's contact information. Superior also makes it easy for clients to buy by utilizing reputable national purchasing cooperatives.

### **State-Specific Opportunities**



The NASPO ValuePoint Cooperative Purchasing Organization is available to all public agencies, institutes of higher education, political subdivisions, and, in some cases, non-profit organizations in states who have obtained a NASPO ValuePoint Participating Addendum. Currently, we have partnered with the following states under NASPO ValuePoint Master Agreement No.: 6482.

- ٠ Kansas
- Oklahoma South Carolina

•

•

- Montana
- ٠ New Mexico
- ٠ New York
  - North Dakota
- ٠ Oregon
- Utah Washington And More!

South Dakota

#### For Businesses



A UNITED COMMUNITY BANK COMPANY

Navitas Credit Corporation is a nationwide direct lender with a focus on small and medium sized businesses. Navitas provides capital in the form of leases and loans to assist businesses in acquiring the equipment and financing they need to grow and stay competitive.

## **For Government Entities**



BuyBoard is an online purchasing cooperative that gives its members best pricing on products, equipment, and services that they use every day. Members save time and resources because the competitive procurement process has already been completed. BuyBoard's nationwide members include those in public schools, municipalities, county government, and all types of local government agencies and non-profits.



HGACBuy is a cooperative purchasing network available to local governments, state agencies, and certain non-profit corporations nationwide. All products offered by HGACBuy have been awarded through a public competitive process. To become a member of HGACBuy and to view products like ours, visit hgacbuy.org.



GSA Advantage! is an online cooperative purchasing program that provides access to thousands of products and services. State and local government entities can take advantage of this buying power to get you the best value and price.

### **For Everyone**

Our Certified Partners have extensive knowledge and training in all Superior products. Find your closest representative by visiting srpplayground.com and clicking "Contact a Representative."

In our effort to provide safer, quality play products for children, our products meet or exceed the standards set forth by the below organizations. Additionally, we follow our own strict in-house standards and guidelines.



#### **International Play Equipment** Manufacturers Association™

In the interest of playground safety, the International Play Equipment Manufacturers Association (IPEMA<sup>™</sup>) provides a thirdparty certification service whereby a designated independent laboratory, TÜV SÜD America Inc., (TÜV), validates an equipment manufacturer's certification of conformance to the standards below.

- ASTM F1487-11, excluding sections 7.1.1, 10 and 12.6.1: Standard Consumer Safety Performance Specification for Playground Equipment for Public Use
- CAN/CSA-Z614-14, excluding clauses 9.8, 10, and 11: Children's Playspaces and Equipment

A list of current validated products may be viewed on their website at www.ipema.org. SRP is a member of this organization.

#### **American Society for Testing and Materials**

The American Society for Testing and Materials (ASTM) is an independent and world renowned developer of technical standards utilized in testing a multitude of products. ASTM developed F1487 Standard Consumer Safety Performance Specifications for Playground Equipment for Public Use. The current standard is F1487-11, published in 2011.



#### **U.S. Consumer Product Safety Commission**

The U.S. Consumer Product Safety Commission (CPSC) presents safety guidelines through the publication of their Public Playground Safety Handbook. This handbook promotes greater safety awareness among those who purchase, install, and maintain public playground equipment. The handbook can be viewed on the CPSC's website, cpsc.gov.



#### **United States Access Board**

The U.S. Access Board is a federal agency that promotes equality for people with disabilities. They've developed guidelines and standards for built environments, such as plavgrounds

#### We Use Quality Playground Materials

Learn more about the materials we use in our playgrounds by visiting srpplayground.com/why-superior/materials.



#### ISO 9001 and ISO 14001

ISO industry certification processes are issued by International Organization for Standardization. ISO 9001 is used to measure manufacturing standards and to certify company compliance with quality management systems covering design, development. production, installation, inspection, and testing. ISO 4001, also known as the "Green Certification," specifies the requirements of an organization having an environmental management system (EMS). SRP's steel playground line is manufactured in an ISO 9001 and ISO 14001 certified facility

#### PCI 4000

Certification by the Powder Coating Institute recognizes competency and processes in place to consistently produce highquality powder coated products. PCI certification is the result of an extensive and rigorous audit process and SRP's steel playground manufacturing facility has this certification.

#### In-House Standards

At Superior, we only use quality playground materials. Our playgrounds are proudly made in the USA and are built to last.

To ensure the safest play for your children, we offer:

- Quality control inspection on all parts and shipments
- All products must pass inspection in our IPEMA Certified In-House Testing Facility
- In-house production of most products
- All products meet or exceed CPSC, ASTM, and ADA Safety • Guidelines
- On-staff CPSI certified employees
- Local field factory trained installation technicians •
- Direct connect component attachment system
- Products constructed from Allied's heavy-wall galvanized steel tubing, which is protected by Allied's patented Flo-Coat<sup>®</sup> process that uses triple-coat corrosion protection (zinc, conversion coating, and clear topcoat) to provide a smooth, shiny appearance that is unmatched in strength and durability



Our warranty guarantees years of unlimited fun. View our full warranty by visiting us online at srpplayground.com/warranty.

Superior Recreational Products (SRP) warrants that its product will be free from defects in materials and workmanship as well as maintain structural integrity for the periods listed below from the date of invoice and once SRP has been paid in full. This warranty is in effect only if the product has been assembled and installed strictly in accordance with the setup instructions provided by SRP, good construction practices, and has been subjected only to normal use and exposure.

- Lifetime\* Warranty on playground steel and recycled posts, all stainless steel hardware, c-line fittings, and aluminum post caps
- 20-Year Limited Warranty on steel Shade structures
- 15-Year Limited Warranty on playground pipes, rungs, loops and rails, roto-molded plastics, HDPE plastic sheets, punched steel decks, and recycled decks
- 10-Year Limited Warranty on shade fabric and Ascend Rope Climber cable breakage
- 5-Year Limited Warranty on powder coat and climber nets and cables
- 3-Year Limited Warranty on electronic play and Ascend Rope Climber flexible rubber belting
- 1-Year Limited warranty on moving parts, Shade cable, and materials not covered above

#### Limited Warranty: Structural Steel

SRP offers a \*Lifetime Limited Warranty on structural steel frames against failure due to rust-through corrosion under normal environmental conditions. Should the parts need to be replaced under the warranty, SRP will manufacture and ship new replacement parts at no charge for the first ten years, thereafter pro-rated at 50% for the second ten years and 25% from there on. Workmanship is warranted for a period of five years. This steel warranty shall be void if damage to the steel is caused by the installer or from physical damage, damage by salt spray or sprinkler systems, contact with chemicals, chlorine, pollution, misuse, vandalism, or any act of God.

#### Limited Warranty: Powder Coat

Superior Recreational Products offers a 5-year Limited Warranty for standard powder coating and a 7-Year Limited Warranty for Corrosion Defense Package powder coating to the original purchaser. This Limited Warranty is for factory applied finish only. Damage occurring from shipping, erection, vandalism, accidents, or field modification is not covered in this limited warranty and will require field touch-up immediately and periodically thereafter. The owner must report any defect in powder coat at the time the installation is completed. Not covered by this Limited Warranty are acute angles, welds, and end plates.

The Limited Warranty for powder coating provides the following after a 5-year exposure period when applied according to the recommendations listed on the product's technical data sheet and appropriate surface preparation has been utilized.

- The coatings shall retain their original color with a ΔE of <7.5 units for high chroma colors (yellows, reds, oranges, etc.) and a ΔE of<5.0 units for low chroma colors, when tested in accordance with ASTM D 2244.
- The coating shall retain a minimum of 50% of its original gloss level after washing, when tested in accordance with ASTM D 523.
- The coating shall exhibit chalking no worse than numerical rating of 6, when evaluated in accordance with ASTM D 659-80. •

#### Stainless Steel Series (Powered by Playdale Playgrounds)

Playdale Playgrounds warrants its products to the original customer to be free from structural failure due to defect in materials or workmanship during normal use and installation in accordance with the published specifications. The warranty shall commence on the date of the invoice and terminate at the end of the period on the full warranty statement. The warranty is valid only if the products are installed properly and in conformance of the specifications, installation guides, Playdale Playgrounds design layout, and properly maintained in accordance with the maintenance schedule provided within the installation instructions. Playdale Playgrounds reserves the right to accept or reject any claim in whole or in part. Playdale Playgrounds will not accept the return of any product without prior approval by Playdale management.

#### Electronic Play

SRP guarantees the speakers, sound chips, and circuit boards used in the production of their electronic play products for 3 years, against electronic failure caused by manufacturing defects. This guarantee does not include failure as a result of any form of misuse, vandalism or neglect including, but not limited to accidental damage while changing the batteries or servicing the internal electronics, a failure to follow the battery replacement guide, the troubleshooting guide or the care and maintenance instructions for the electronics units.

#### Pricing, Cancellation, Return, and Shipping Policies

All prices are F.O.B. factor and do not include freight, installation, shipping and handling, surfacing, or applicable taxes. All prices listed were current at the time of printing and in U.S. currency. Prices are subject to change without notice. To view our return policy, please visit superiorrecreationalproducts.com/returns. For information on Return Material Authorizations please call 1.800.327.8774. To view our shipping policy, please visit superiorrecreational products.com/shipping. For any further information, please call 1.800.327.8774.

\*For the purpose of this warranty, lifetime encompasses no specific term of years, but rather that seller warrants to its original customer for as long as the original customer owns the product and uses the product for its intended purpose that the product and all parts will be free from defects in materials and manufacturing workmanship. This warranty does not cover damage caused by vandalism, misuse or abuse, altered or modified parts, or cosmetic damage such as scratches, dents, or fading or weathering and normal wear and tear. This warranty is valid only if the structures are installed in conformity with instructions provided by Superior Recreational Products using approved Superior Recreational Products parts. Superior Recreational Products will deliver the repaired or replacement part or parts to the site free of charge, but will not be responsible for labor or the labor costs of replacement. Warranty claims must be filed within the applicable warranty period and accompanied by sales order or invoice number












**Steel Deck Colors** 



#### **Ascend Rope Colors**



Superior 184



#### **Recycled Deck & Post Colors**







# **Color Schemes**

186 **Superior** 











## Circus



## Parrot



## Spring Bloom



🔵 White

Orange

Rivergum

## Spring Storm

- Champagne
- Spring Green
- Black
- Sky Blue
- 🚯 Lime

### Oasis



True Blue



1050 Columbia Drive Carrollton, GA 30117

866.699.4339

srpplayground.com





