NB-0307.5APRF

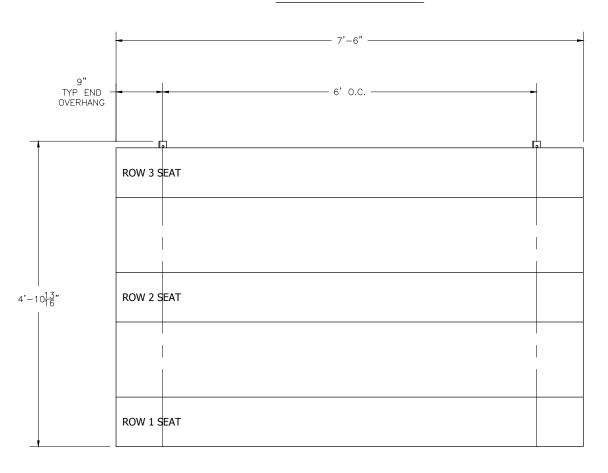
NON ELEVATED 3 ROW x 7'-6" BLEACHER

National Recreation Systems, Inc.

1300-D AIRPORT NORTH OFFICE PARK FORT WAYNE, IN 46825

CS.1 — COVER SHEET
TD.1 — BLEACHER SEATING PLAN
FP.1 — FOUNDATION PLAN
BA.1 — BLEACHER ASSEMBLY
AP.1 — ANCHORING PLAN
PF.1 — PLANK & FRAMING PLAN

BLEACHER TOP VIEW



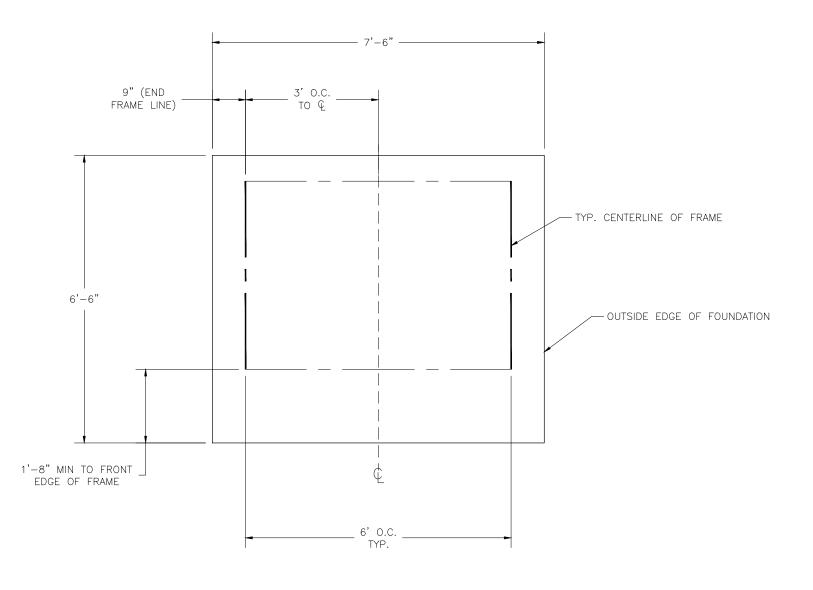
SECTION GROSS ACTUAL NO. OF NET LENGTH SEATS SEATS ROWS SEATS 5.00 5.00 15 **NET SEATS** WHEELCHAIR SPACES TOTAL NET SEATING CAPACITY (BASED ON 18" PER SEAT)

This drawing and all information contained herein is the property of NATIONAL RECREATION SYSTEMS, INC. and is not to be reproduced without express written permission of this manufacturer. We assume no responsibility for unauthorized use of this drawing. National Recreation Systems, Inc. is not responsible for local permits and occupancy requirements

National Recreation Systems, Inc. 1300-D AIRPORT NORTH OFFICE PARK FORT WAYNE, IN 46825

SCALE: N.T.S.	REVISION:	DRAWN BY:
DATE: 10/21/16	1	IMP
10/21/10		
TITLE:		
3 ROW	x 7'-6" BLEACHER S	SEATING PLAN
BLEACHER MODEL #:		DRAWING NUMBER:
BLEACHER MODEL #: NID C	307.5APRF	DRAWING NUMBER:
I NB-C	1JU / .JAMKT	1 1, 1

LOCATE FRAMES ON FOUNDATION



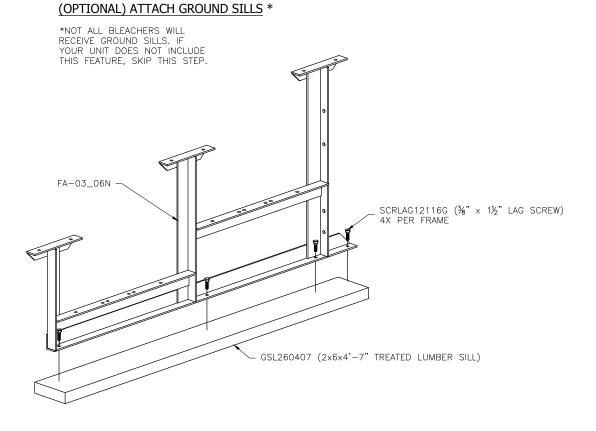
* MINIMUM FOUNDATION AREA SHOWN. DEPENDING ON LOCAL SOIL CONDITIONS, BLEACHER CAN BE INSTALLED ON A CONCRETE PAD OR FOOTERS, OR ATTACHED TO 2x6 TREATED LUMBER GROUND SILLS AND PLACED ON COMPACTED STONE, ASPHALT, OR ANY OTHER SMOOTH, SOLID, LEVEL SURFACE. CONSULT YOUR LOCAL CONCRETE CONTRACTOR TO DETERMINE PROPER CONCRETE SPECIFICATIONS FOR YOUR LOCAL SOIL AND WEATHER-RELATED CONDITIONS. THE BEARING SURFACE MUST BE CAPABLE OF SUPPORTING A MINIMUM OF 660 POUNDS PER LINEAR FOOT. TO MEET LOCAL CODES, BLEACHERS WILL NEED TO BE ANCHORED. ANCHORING SYSTEMS FOR ALL SURFACE TYPES ARE AVAILABLE - CONTACT YOUR BLEACHER SALES REPRESENTATIVE FOR MORE INFORMATION.

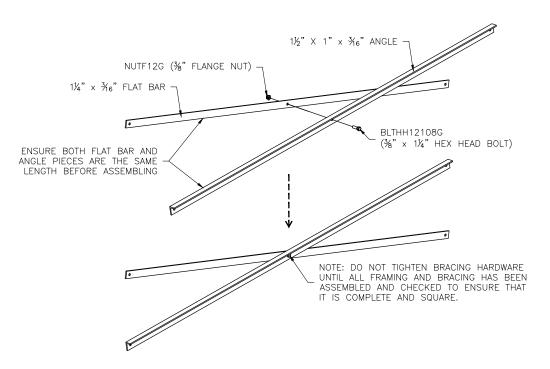
This drawing and all information contained herein is the property of NATIONAL RECREATION SYSTEMS, INC. and is not to be reproduced without express written permission of this manufacturer. We assume no responsibility for unauthorized use of this drawing. National Recreation Systems, Inc. is not responsible for local permits and occupancy requirements.

National Recreation Systems, Inc. 1300-D AIRPORT NORTH OFFICE PARK FORT WAYNE, IN 46825

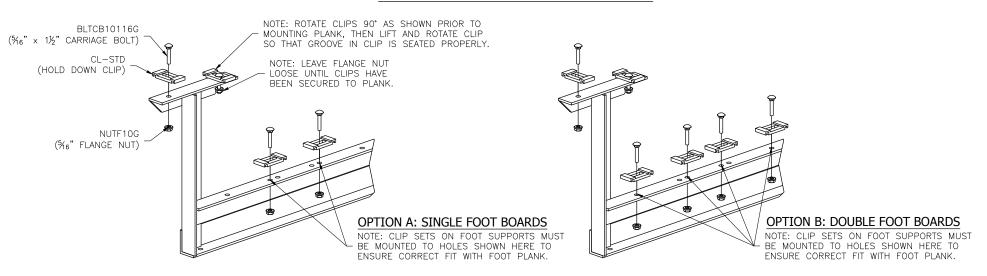
scale: N.T.S.	REVISION:	DRAWN BY:	
DATE: 10/21/16		IIVIF	
TITLE:			
3 ROW x	7'-6" BLEACHER FOUNDA	ATION PLAN	
BLEACHER MODEL #: ND O		DRAWING NUMBER:	-n
110-0	JU / .JAF NI		۲.

PRE-ASSEMBLE X-BRACE PAIR(S)





ONCE FRAMING IS COMPLETE, PRE-ASSEMBLE CLIP SETS ON BLEACHER FRAMES



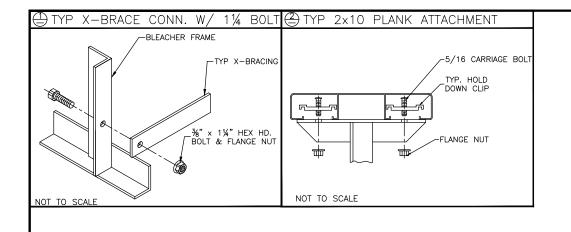
This drawing and all information contained herein is the property of NATIONAL RECREATION SYSTEMS, INC. and is not to be reproduced without express written permission of this manufacturer. We assume no responsibility for unauthorized use of this drawing. National Recreation Systems, Inc. is not responsible for local permits and occupancy requirements.

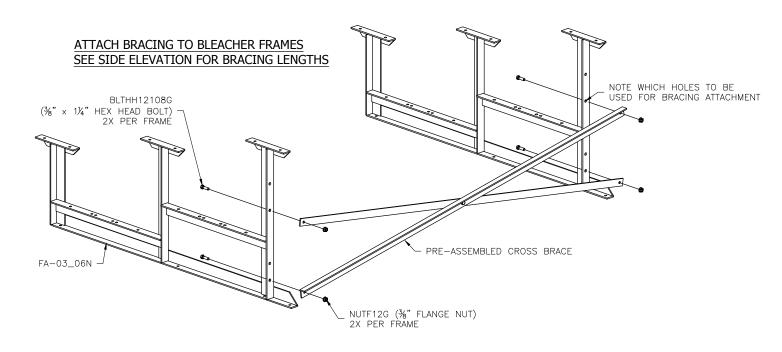
National Recreation Systems, Inc.

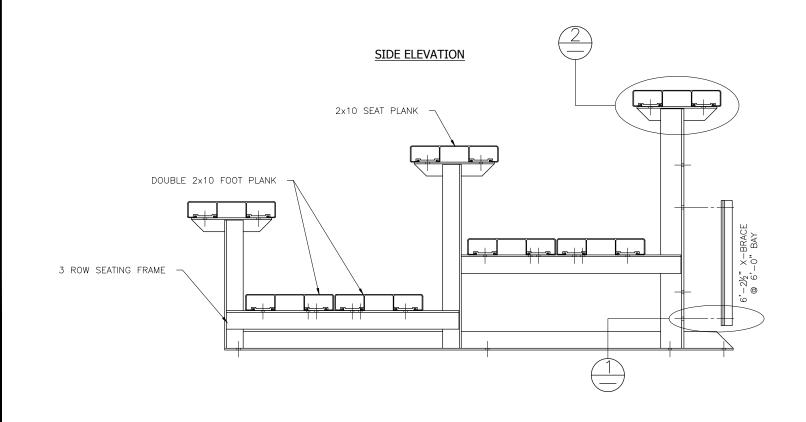
1300-D AIRPORT NORTH OFFICE PARK FORT WAYNE, IN 46825

SCALE: N.T.S. | REVISION: | DRAWN BY: | IMP

DATE:	10,	/21	/1	6							IMP	
TITLE:	3	RO	W	Χ	7'-	6"	FRAMING	&	CLIP	SET	PREPARATION	
BLEACH	HER M	IODEL	#:	NE	3-0	307	7.5APRF				DRAWING NUMBER:	BA.





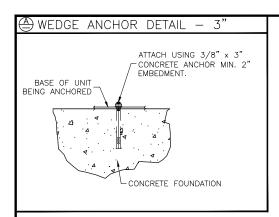


This drawing and all information contained herein is the property of NATIONAL RECREATION SYSTEMS, INC. and is not to be reproduced without express written permission of this manufacturer. We assume no responsibility for unauthorized use of this drawing. National Recreation Systems, Inc. is not responsible for local permits and occupancy requirements

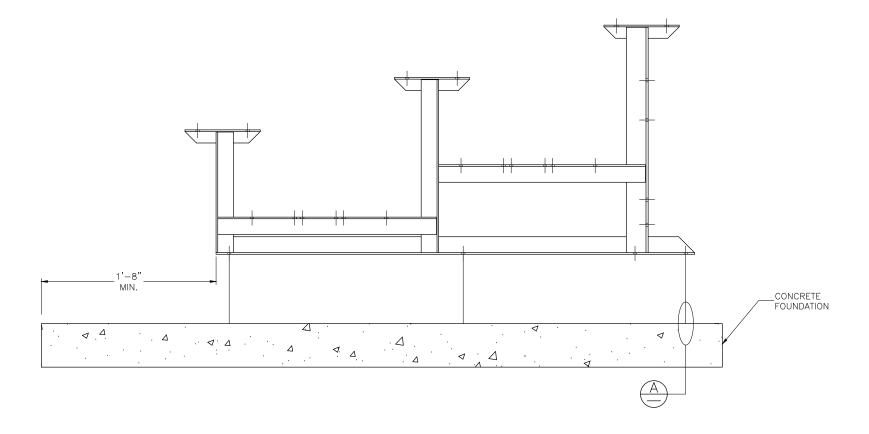
National Recreation Systems, Inc. 1300-D AIRPORT NORTH OFFICE PARK FORT WAYNE, IN 46825

N.T.S. DATE: 10/<u>24/16</u> TITLE: 10 ROW X 7'-6" FRAMING ASSEMBLY BLEACHER MODEL #:

NB-0307.5APRF



(OPTIONAL) ANCHOR BLEACHER TO CONCRETE FOUNDATION *



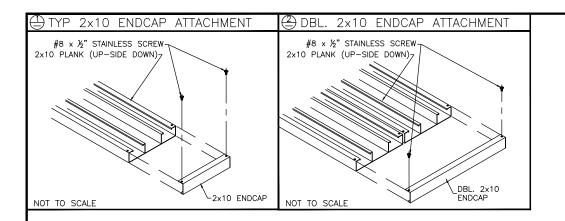
This drawing and all information contained herein is the property of NATIONAL RECREATION SYSTEMS, INC. and is not to be reproduced without express written permission of this manufacturer. We assume no responsibility for unauthorized use of this drawing. National Recreation Systems, Inc. is not responsible for local permits and occupancy requirements

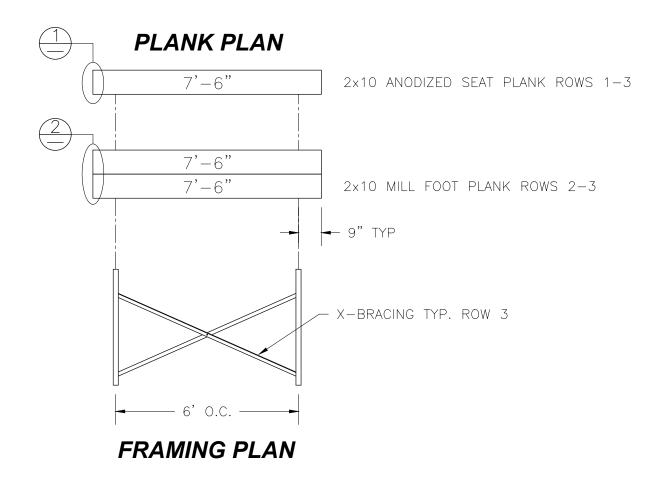
National Recreation Systems, Inc.

1300-D AIRPORT NORTH OFFICE PARK FORT WAYNE, IN 46825

N.T.S. IMP DATE: 10/24/16 TITLE: 3 ROW CONCRETE ANCHORING PLAN BLEACHER MODEL #: DRAWING NUMBER: NB-0307.5APRF

* CONCRETE WEDGE ANCHORS NOT INCLUDED WITH ALL UNITS. IF USING OTHER ANCHORING SYSTEM, SKIP THIS STEP AND REFER TO INSTRUCTIONS SPECIFIC TO THE ANCHORING SYSTEM PURCHASED FOR YOUR UNIT. SEE PRINT FP.1 (INCLUDED IN THIS PACKET) FOR GENERAL CONCRETE FOUNDATION SPECIFICATIONS.





This drawing and all information contained herein is the property of NATIONAL RECREATION SYSTEMS, INC. and is not to be reproduced without express written permission of this manufacturer. We assume no responsibility for unauthorized use of this drawing. National Recreation Systems, Inc. is not responsible for local permits and occupancy requirements.

National Recreation Systems, Inc.

1300-D AIRPORT NORTH OFFICE PARK FORT WAYNE, IN 46825

- 1	SCALE:		N.T.S.			KEV	/ISIUN:			DRAWN BY:	IMP	
ı	DATE:	10,	/24/	16						<u> </u>	IIVI P	
ı	TITLE:											
١		3	ROW	Χ	7'-	6"	BLEACHER	PLANK	&	FRAMING	PLAN	
	BLEACHER MODEL #: NB-0307.5APRF									DRAWING NUM	BER:	
				N	$R - \Omega'$	5U	/.SAPRF					۲۲.