# NB-0315APRF

## NON ELEVATED 3 ROW x 15'-0" BLEACHER

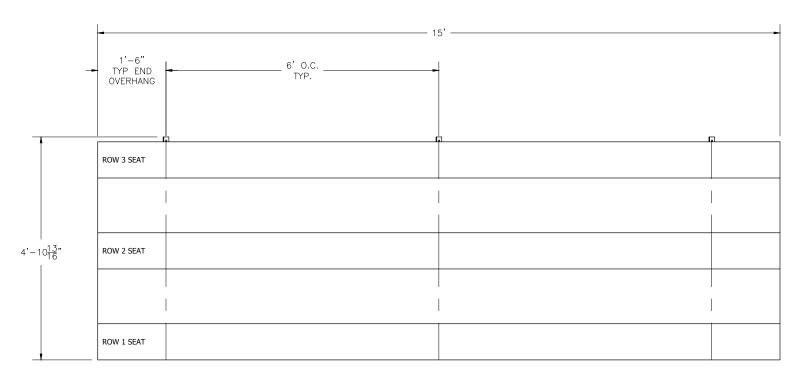
Ν	Nationa
CS.1 TD.1 FP.1 BA.1 AP.1 PF.1	



## Recreation Systems, Inc. ORT NORTH OFFICE PARK FORT WAYNE, IN 46825

- COVER SHEET
- BLEACHER SEATING PLAN
- FOUNDATION PLAN
- BLEACHER ASSEMBLY
- ANCHORING PLAN
- PLANK & FRAMING PLAN

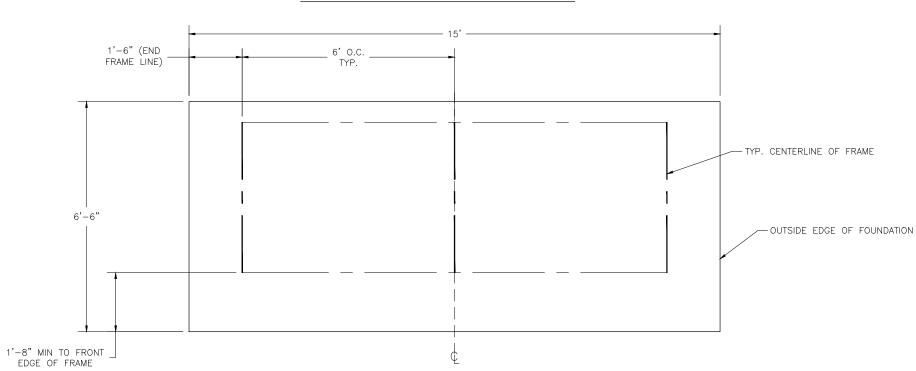
#### BLEACHER TOP VIEW



SECTION	GROSS	ACTUAL	NO. OF	NET
LENGTH	SEATS	SEATS	ROWS	SEATS
15	10.00	10.00	3	30
		NET	SEATS	30
WHEELCHAIR SPACES			0	
TOTAL NET SEATING CAPACITY			30	
(BASED ON 18" PER SEAT)				

This drawing and all information contained herein is the property of NATIONAL RECREATION SYSTEMS, INC. and is not to be reproduced without express written permission of this manufacturer. We assume no responsibility for unauthorized use of this drawing. National Recreation Systems, Inc. is not responsible for local permits and occupancy requirements.

nal Recreation Systems, Inc. AIRPORT NORTH OFFICE PARK FORT WAYNE, IN 46825			
S.  /16	REVISION:	DRAWN	by: IMP
3 ROW x	15'-0" BLEACH		
#: NB-C	)315APRF	DRAWIN	IG NUMBER: TD.1



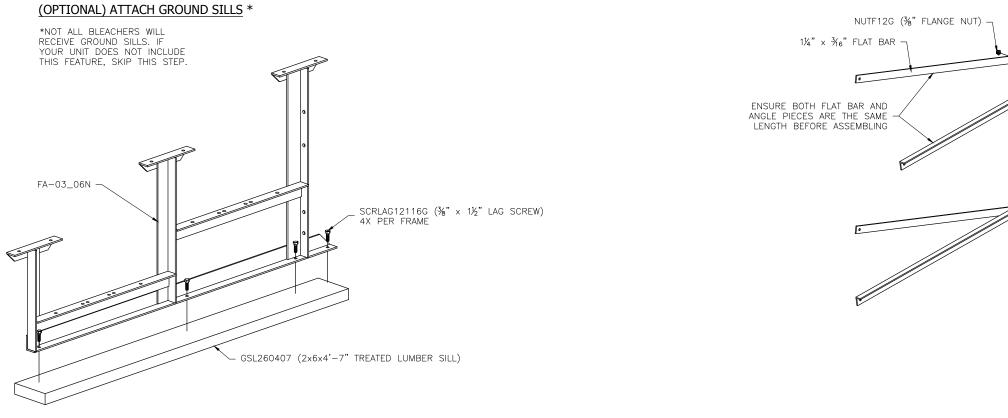
### LOCATE FRAMES ON FOUNDATION

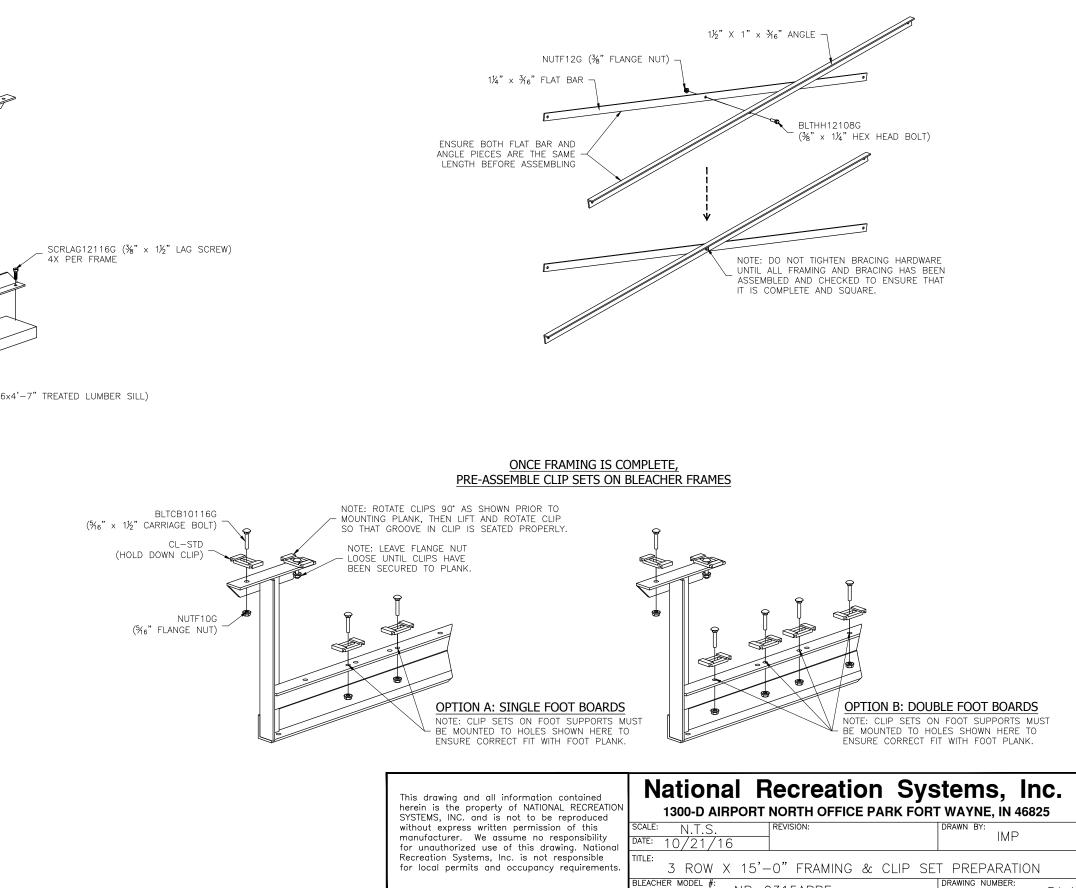
\* MINIMUM FOUNDATION AREA SHOWN. DEPENDING ON LOCAL SOIL CONDITIONS, BLEACHER CAN BE INSTALLED ON A CONCRETE PAD OR FOOTERS, OR ATTACHED TO 2x6 TREATED LUMBER GROUND SILLS AND PLACED ON COMPACTED STONE, ASPHALT, OR ANY OTHER SMOOTH, SOLID, LEVEL SURFACE. CONSULT YOUR LOCAL CONCRETE CONTRACTOR TO DETERMINE PROPER CONCRETE SPECIFICATIONS FOR YOUR LOCAL SOIL AND WEATHER-RELATED CONDITIONS. THE BEARING SURFACE MUST BE CAPABLE OF SUPPORTING A MINIMUM OF 660 POUNDS PER LINEAR FOOT. TO MEET LOCAL CODES, BLEACHERS WILL NEED TO BE ANCHORED. ANCHORING SYSTEMS FOR ALL SURFACE TYPES ARE AVAILABLE - CONTACT YOUR BLEACHER SALES REPRESENTATIVE FOR MORE INFORMATION.

This drawing and all information contained herein is the property of NATIONAL RECREATION SYSTEMS, INC. and is not to be reproduced without express written permission of this manufacturer. We assume no responsibility for unauthorized use of this drawing. National Recreation Systems, Inc. is not responsible for local permits and occupancy requirements

National Recreation Systems, Inc. 1300-D AIRPORT NORTH OFFICE PARK FORT WAYNE, IN 46825			
SCALE: N.T.S. REVISION: DATE: 10/21/16	drawn by: IMP		
TITLE: 3 ROW x 15'-0" BLEACHER FOUNDATION PLAN			
bleacher model #: NB-0315APRF	drawing number: FP.1		

#### PRE-ASSEMBLE X-BRACE PAIR(S)

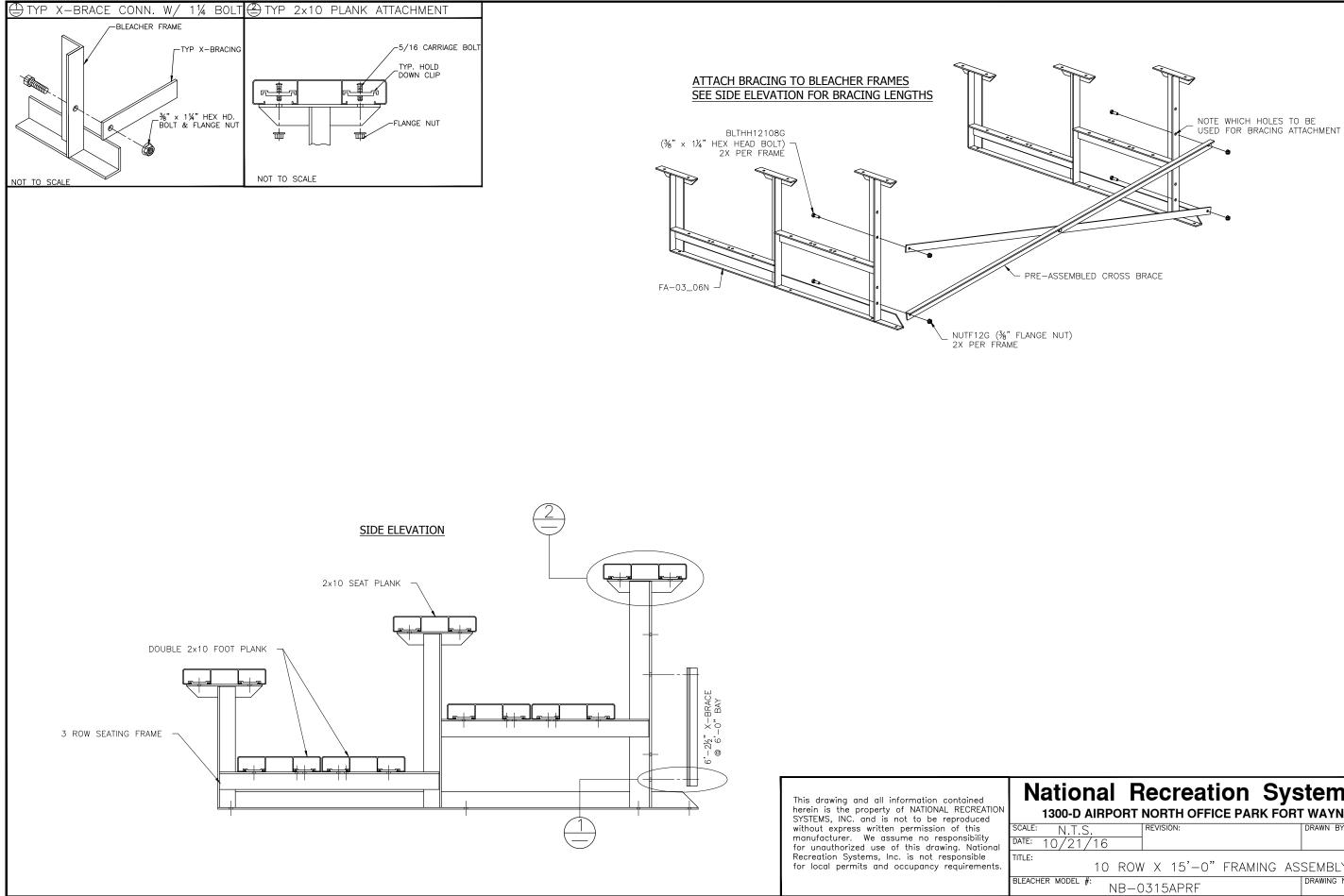




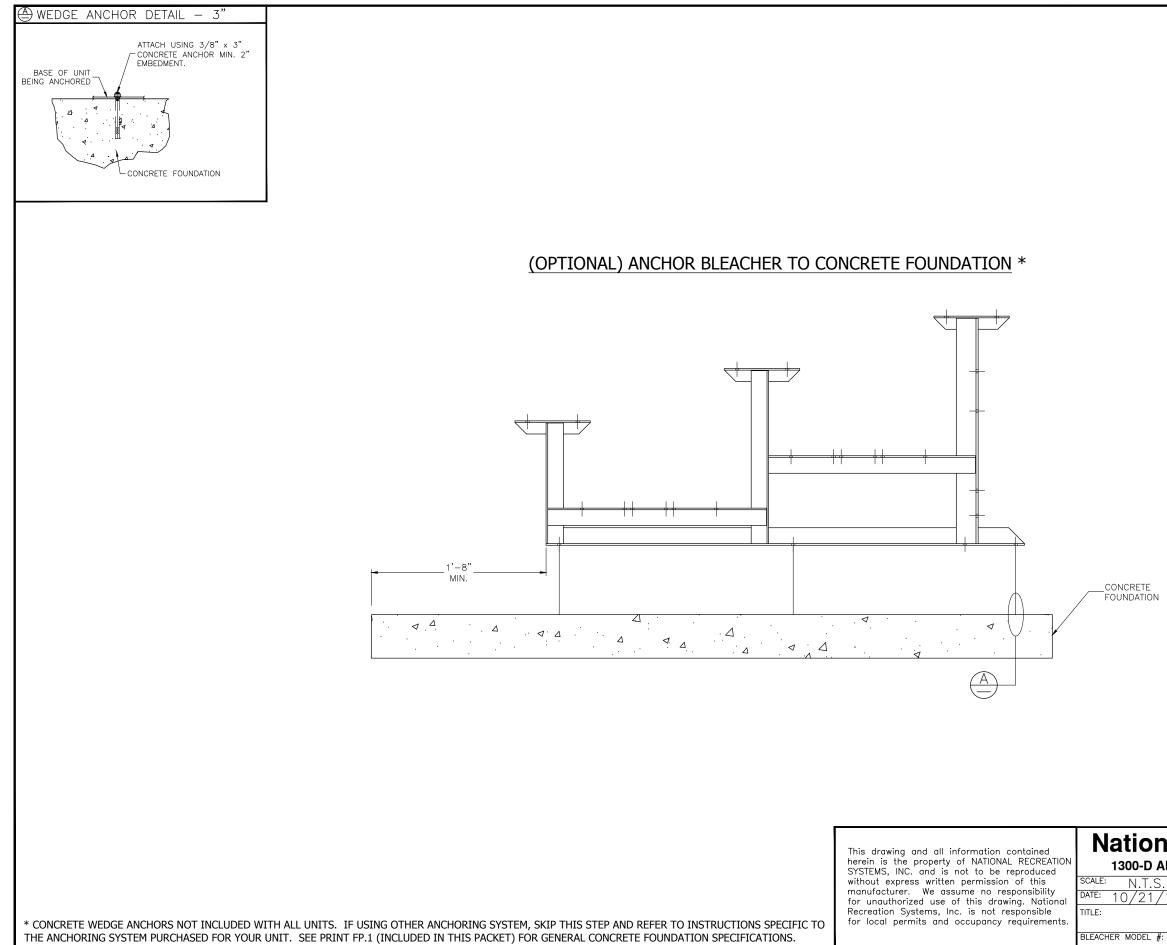
DRAWING NUMBER:

NB-0315APRF

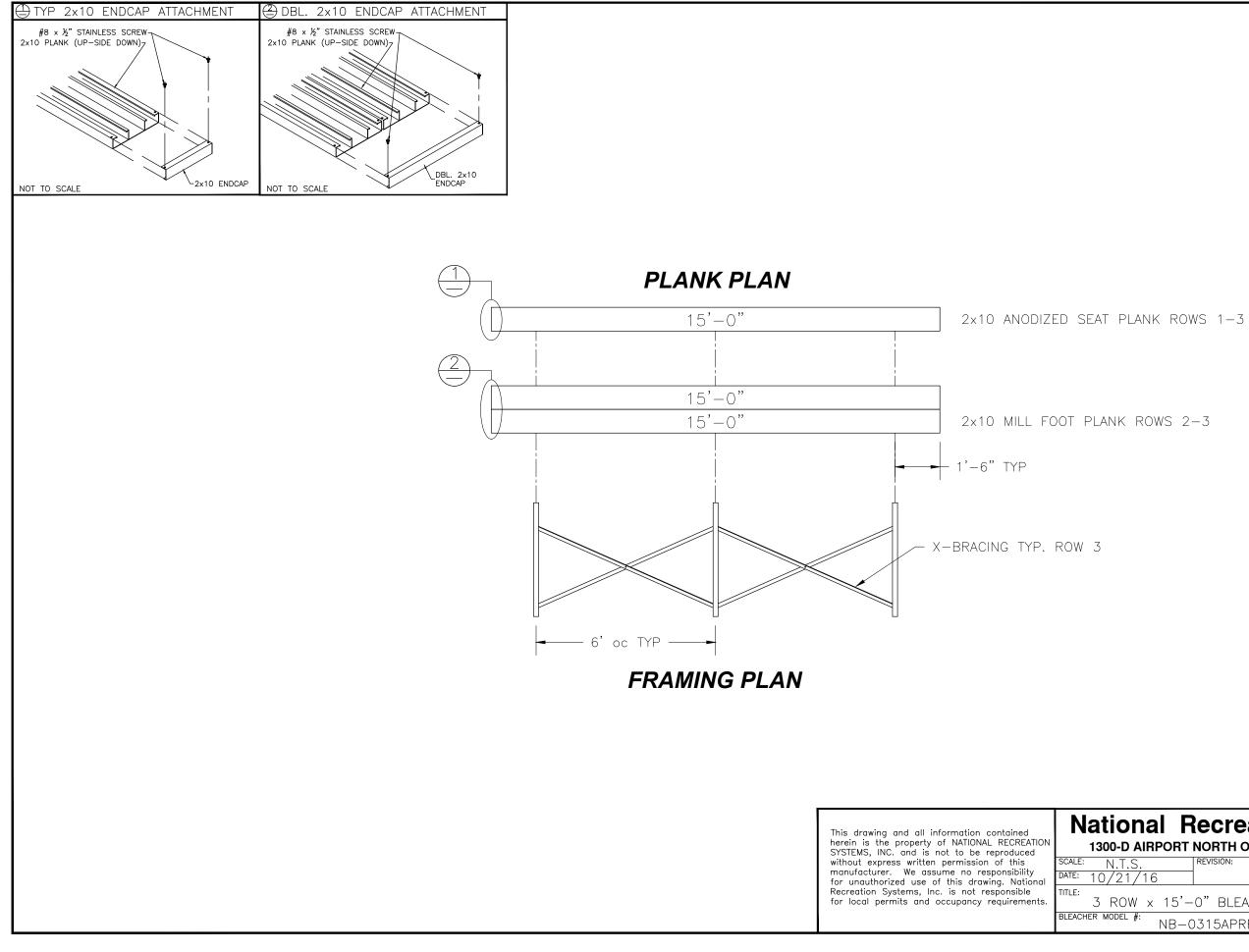
RA 1



	Recreation Sys	,
.S. 1/16	REVISION:	drawn by: IMP
10 ROW X 15'-0" FRAMING ASSEMBLY		
.#: NB-0315APRF		DRAWING NUMBER: BA.1



onal Recreation Systems, Inc.			
	NORTH OFFICE PARK FORT	•	
.S. 1/16	REVISION:	drawn by: IMP	
3 ROW CONCRETE ANCHORING PLAN			
- #: NB-0315APRF		DRAWING NUMBER: AP.1	



		Systems, Inc. Fort wayne, in 46825
.S. 1/16	REVISION:	drawn by: IMP
W x 15'-	0" BLEACHER PLANK	< & FRAMING PLAN
- #: NB-0315APRF		DRAWING NUMBER: