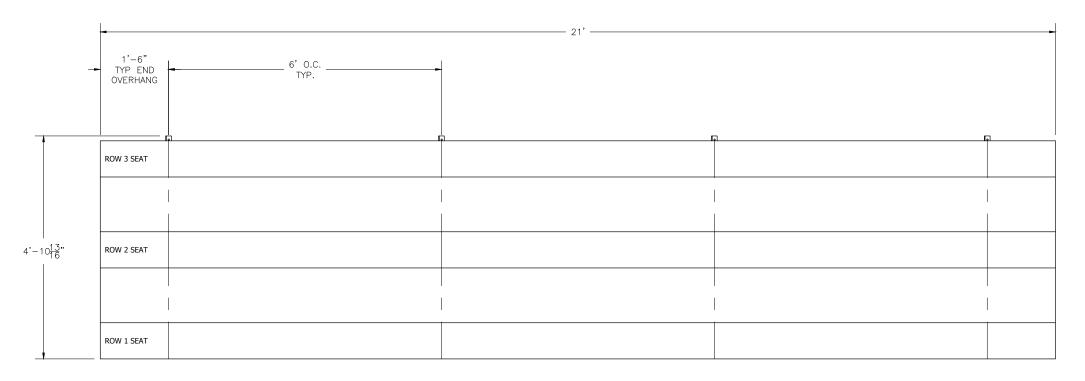
# NB-0321APRF NON ELEVATED 3 ROW x 21'-0" BLEACHER National Recreation Systems, Inc. 1300-D AIRPORT NORTH OFFICE PARK FORT WAYNE, IN 46825 - BLEACHER SEATING PLAN - FOUNDATION PLAN BA.1 - BLEACHER ASSEMBLY AP.1 PF.1 - ANCHORING PLAN - PLANK & FRAMING PLAN

#### **BLEACHER TOP VIEW**



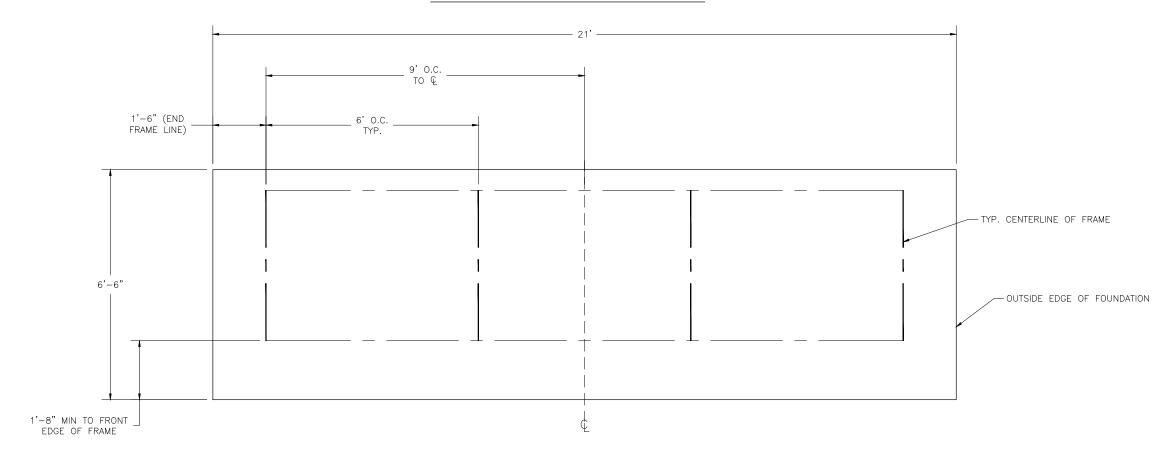
This drawing and all information contained herein is the property of NATIONAL RECREATION SYSTEMS, INC. and is not to be reproduced without express written permission of this manufacturer. We assume no responsibility for unauthorized use of this drawing. National Recreation Systems, Inc. is not responsible for local permits and occupancy requirements.

## National Recreation Systems, Inc.

1300-D AIRPORT NORTH OFFICE PARK FORT WAYNE, IN 46825

scale: N.T.S.	REVISION:	DRAWN BY:
DATE: 10/21/16		IIVIF
TITLE:		
3 ROW ×	21'-0" BLEACHER SEAT	ING PLAN
BLEACHER MODEL #: NID C	)321APRF	DRAWING NUMBER:
ND-C	JJZTAFNF	ID.I

#### LOCATE FRAMES ON FOUNDATION



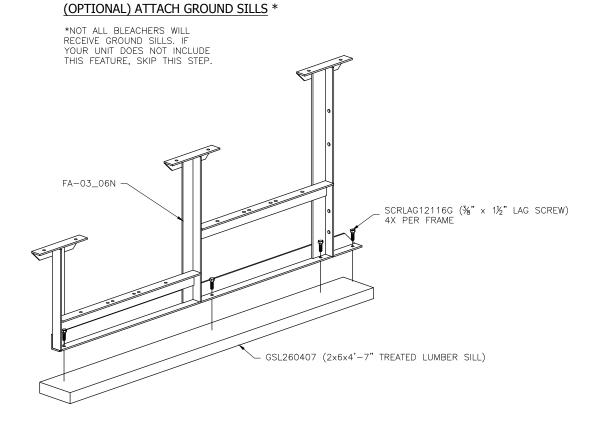
\* MINIMUM FOUNDATION AREA SHOWN. DEPENDING ON LOCAL SOIL CONDITIONS, BLEACHER CAN BE INSTALLED ON A CONCRETE PAD OR FOOTERS, OR ATTACHED TO 2x6 TREATED LUMBER GROUND SILLS AND PLACED ON COMPACTED STONE, ASPHALT, OR ANY OTHER SMOOTH, SOLID, LEVEL SURFACE. CONSULT YOUR LOCAL CONCRETE CONTRACTOR TO DETERMINE PROPER CONCRETE SPECIFICATIONS FOR YOUR LOCAL SOIL AND WEATHER-RELATED CONDITIONS. THE BEARING SURFACE MUST BE CAPABLE OF SUPPORTING A MINIMUM OF 660 POUNDS PER LINEAR FOOT. TO MEET LOCAL CODES, BLEACHERS WILL NEED TO BE ANCHORED. ANCHORING SYSTEMS FOR ALL SURFACE TYPES ARE AVAILABLE - CONTACT YOUR BLEACHER SALES REPRESENTATIVE FOR MORE INFORMATION.

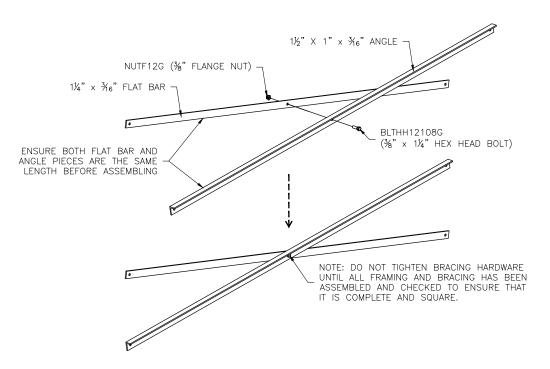
This drawing and all information contained herein is the property of NATIONAL RECREATION SYSTEMS, INC. and is not to be reproduced without express written permission of this manufacturer. We assume no responsibility for unauthorized use of this drawing. National Recreation Systems, Inc. is not responsible for local permits and occupancy requirements.

# National Recreation Systems, Inc. 1300-D AIRPORT NORTH OFFICE PARK FORT WAYNE, IN 46825

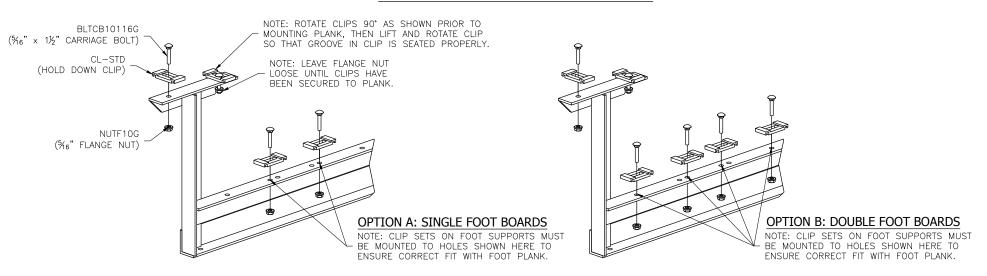
scale: N.T.S.	REVISION:	DRAWN BY:
DATE: 10/21/16		TIVIP
TITLE:		
3 ROW x 2	1'-0" BLEACHER F	OUNDATION PLAN
BLEACHER MODEL #:	).321APRF	DRAWING NUMBER:
NB-0	JJZ TAPKE	I FP

#### PRE-ASSEMBLE X-BRACE PAIR(S)





### ONCE FRAMING IS COMPLETE, PRE-ASSEMBLE CLIP SETS ON BLEACHER FRAMES

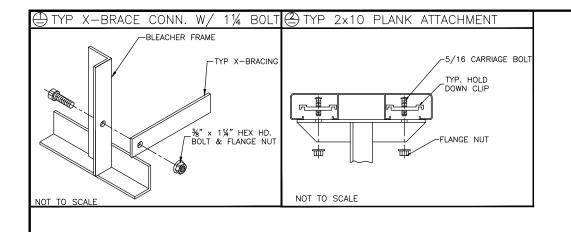


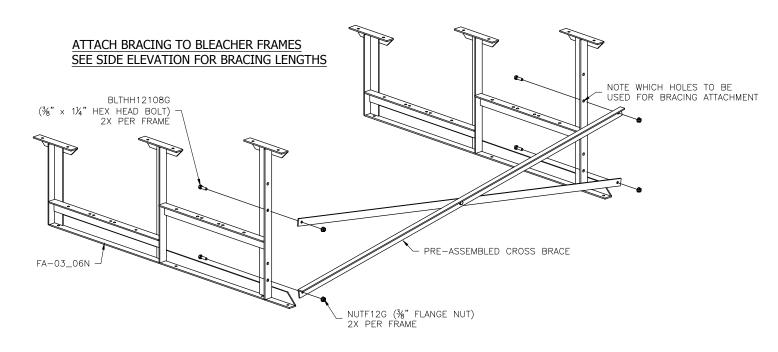
This drawing and all information contained herein is the property of NATIONAL RECREATION SYSTEMS, INC. and is not to be reproduced without express written permission of this manufacturer. We assume no responsibility for unauthorized use of this drawing. National Recreation Systems, Inc. is not responsible for local permits and occupancy requirements.

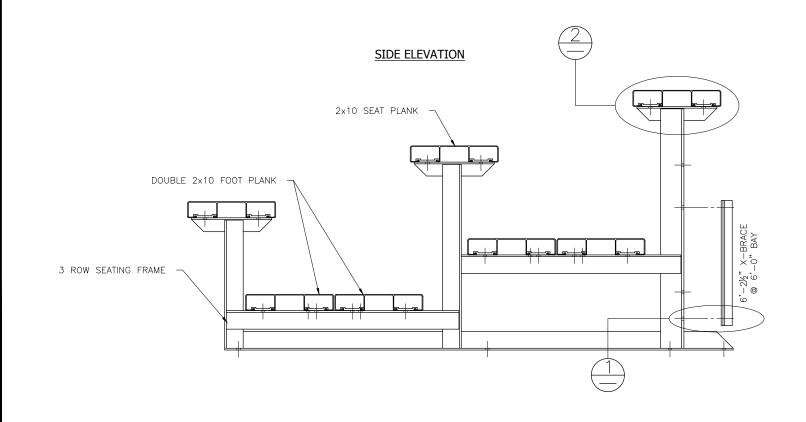
## National Recreation Systems, Inc.

1300-D AIRPORT NORTH OFFICE PARK FORT WAYNE, IN 46825

	SCALE: N.T.S.				REVISION:				DRAWN BY:			
al	DATE:	10	/21/	16							IIVIF	
-	TITLE:											
s.		3	ROW	Χ	21'-	-0″	FRAMING	&	CLIP	SE	T PREPARATION	
	BLEACH	IER N	MODEL #:		NID (	777	1 A D D E				DRAWING NUMBER:	$\Box$
	NB-0321APRF											BA.



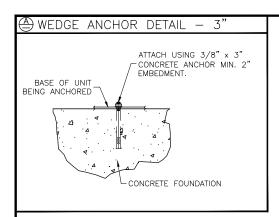




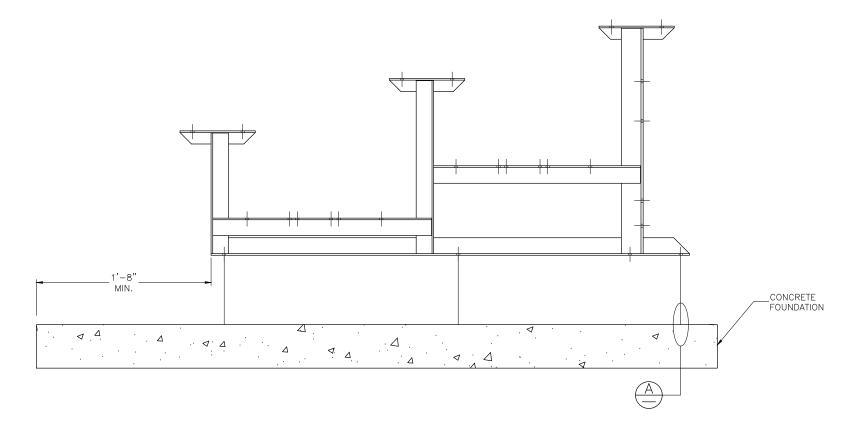
This drawing and all information contained herein is the property of NATIONAL RECREATION SYSTEMS, INC. and is not to be reproduced without express written permission of this manufacturer. We assume no responsibility for unauthorized use of this drawing. National Recreation Systems, Inc. is not responsible for local permits and occupancy requirements.

# National Recreation Systems, Inc. 1300-D AIRPORT NORTH OFFICE PARK FORT WAYNE, IN 46825

	scale: N.T.S.	REVISION:	DRAWN BY:
	DATE: 10/21/16		IMP
	TITLE:		
٠	10 ROV	V X 21'-0" FRAMING ASS	SEMBLY
	BLEACHER MODEL #: NB-(	)321APRF	DRAWING NUMBER: BA.1



#### (OPTIONAL) ANCHOR BLEACHER TO CONCRETE FOUNDATION \*

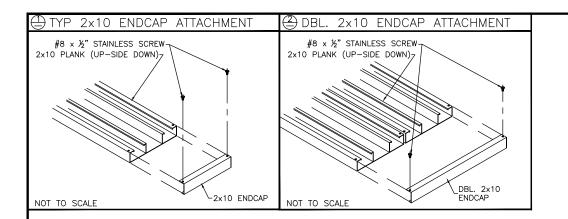


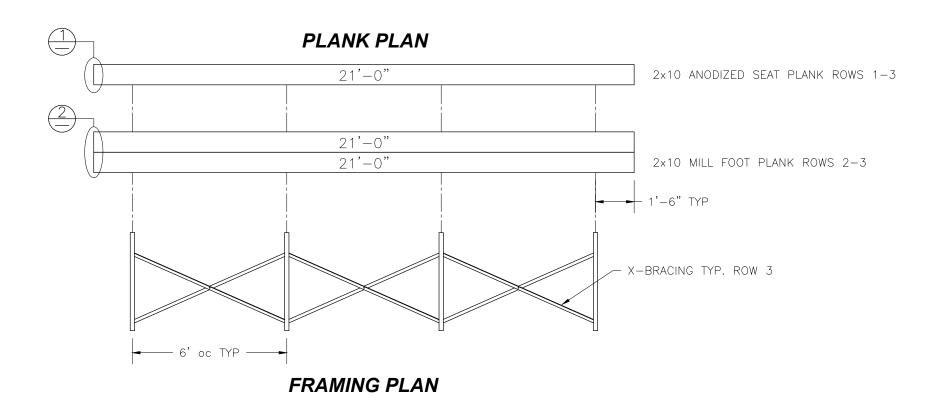
This drawing and all information contained herein is the property of NATIONAL RECREATION SYSTEMS, INC. and is not to be reproduced without express written permission of this manufacturer. We assume no responsibility for unauthorized use of this drawing. National Recreation Systems, Inc. is not responsible for local permits and occupancy requirements.

# National Recreation Systems, Inc. 1300-D AIRPORT NORTH OFFICE PARK FORT WAYNE, IN 46825 SCALE: N. T. S. REVISION: DRAWN BY:

SCALE:	N.T.S.			REVISION:			DRAWN B		
DATE:	10/21/1	6						IMP	
TITLE:		3	ROW		PETE	ANCHORING			
		J	I V O VI	CONC	111	ANCHORING	1 6/11		
BLEACHE	R MODEL #:	Ν	IB-0	321APF	₹F		DRAWING	NUMBER:	AP.1

\* CONCRETE WEDGE ANCHORS NOT INCLUDED WITH ALL UNITS. IF USING OTHER ANCHORING SYSTEM, SKIP THIS STEP AND REFER TO INSTRUCTIONS SPECIFIC TO THE ANCHORING SYSTEM PURCHASED FOR YOUR UNIT. SEE PRINT FP.1 (INCLUDED IN THIS PACKET) FOR GENERAL CONCRETE FOUNDATION SPECIFICATIONS.





This drawing and all information contained herein is the property of NATIONAL RECREATION SYSTEMS, INC. and is not to be reproduced without express written permission of this manufacturer. We assume no responsibility for unauthorized use of this drawing. National Recreation Systems, Inc. is not responsible for local permits and occupancy requirements.

## National Recreation Systems, Inc.

1300-D AIRPORT NORTH OFFICE PARK FORT WAYNE, IN 46825

SCALE: N.T.S. REVISION: DRAWN BY: IMP

3 ROW x 21'-0" BLEACHER PLANK & FRAMING PLAN

BLEACHER MODEL #: NB-0321APRF PRAWING NUMBER: F