

Structure: SRPFX-50305-E

Theme: Western

As Engineered Design
Designer: N.Guice Date: 12/03/21















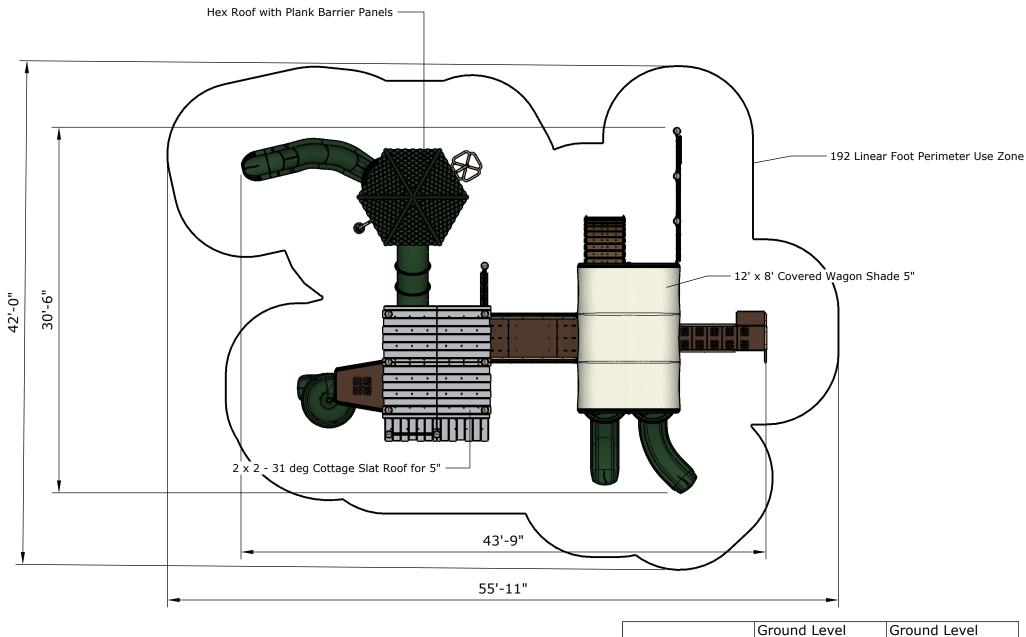










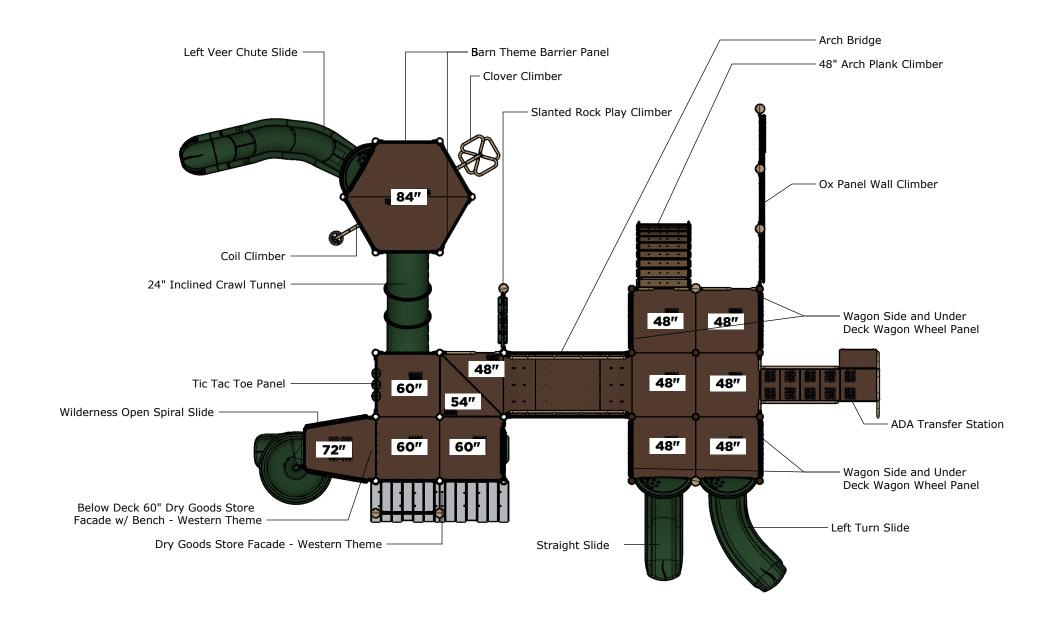


Ages	Capacity	Use Zone	Fall Height			Elevated Activities
5-12	123	56'x42'	7'	44'x31'	48	12

0_	4	8

Scale: 1/8" = 1'

	Ground Level	Ground Level		
	Accessible Play	Accessible Activity		
	Activities	Types		
Required	4	3		
Provided	1	1		



Ages	Capacity	Use Zone	Fall Height			Elevated Activities	
5-12	123	56'x42'	7′	44'x31'	48	12	


0 3 6

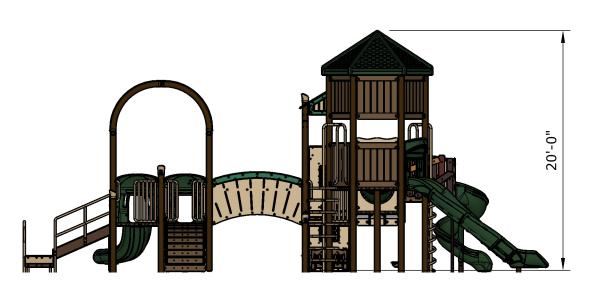
Scale: 1/6" = 1'

	Ground Level	Ground Level
	Accessible Play	Accessible Activity
	Activities	Types
Required	4	3
Provided	1	1











Ages	Capacity	Use Zone	Fall Height			Elevated Activities	
5-12	123	56'x42'	7′	44'x31'	48	12	

Scale: 1/6" = 1'

		Ground Level
	Accessible Play	Accessible Activity
	Activities	Types
Required	4	3
Provided	1	1







