



Structure: SRPFX-50309-E

**Theme: Native American** 

As Engineered Design
Designer: N.Guice Date: 04/19/2021


















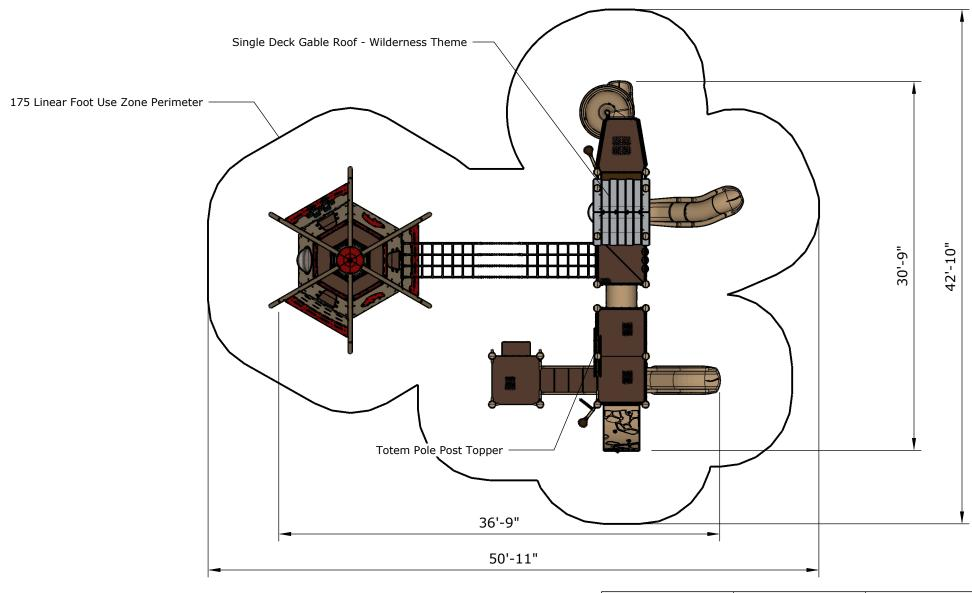








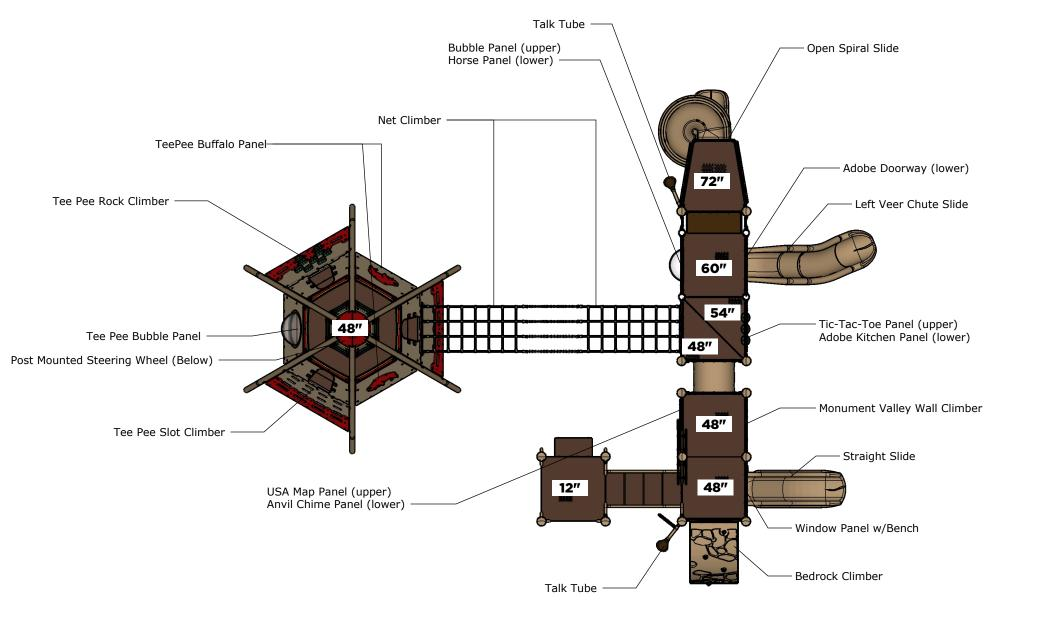




_	Ages	Capacity	Use Zone	Fall Height	Actual Size		Elevated Activities
	2-12	85	51'x43'	6′	37'x31'	44	14



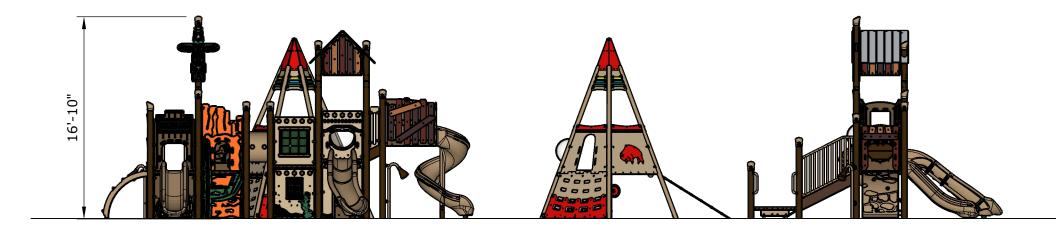
	Ground Level	Ground Level	
	Accessible Play	Accessible Activity	
	Activities	Types	
Required	5	3	
Provided	5	5	

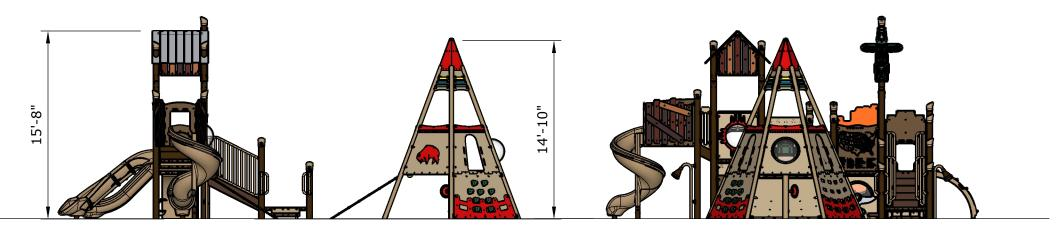


			Use	Fall	Actual	Timber	Elevated		
_	Ages	Capacity	Zone	Height	Size	Count	Activities		
	2-12	85	51'x43'	6′	37'x31'	44	14	Scale: 1/6" = 1'	0 3

	Ground Level	Ground Level	
	Accessible Play	Accessible Activity	
	Activities	Types	
Required	5	3	
Provided	5	5	







Ages	Capacity	Use Zone	Fall Height			Elevated Activities	
2-12	85	51′x43′	6′	37′x31′	44	14	

0 3 6

Scale: 1/6" = 1'

	Ground Level	Ground Level	
	Accessible Play	Accessible Activity	
	Activities	Types	
Required	5	3	
Provided	5	5	







