

BY SUPERIOR RECREATIONAL PRODUCTS

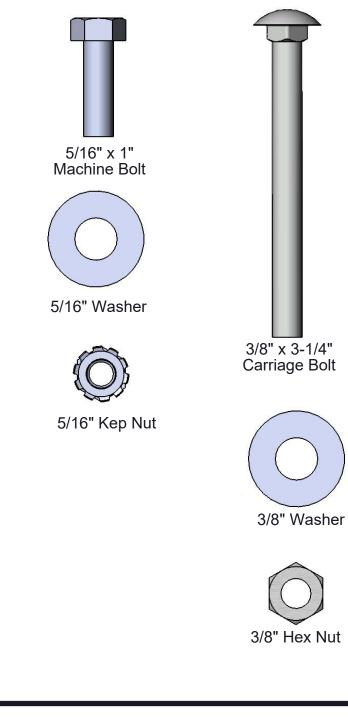


Model # T42RASSINNV-3



2/22/2019

HARDWARE





PRODUCT SPECIFICATIONS

T42RASSINNV-3 46" PORTABLE PICNIC TABLE WALK-THROUGH DESIGN

Top & Seats: 11 gauge die formed angle frame $1^{x}1-7/8^{x}$. A 12 gauge piece of sheet steel is precision punched with a $5/8^{x}$ hole to create the punched hole pattern. The understructure/attachment plates are fabricated from 7 gauge x $1-1/2^{x}$ flat bar. Seat side and attachment plates are 7ga laser cut. Electrically MIG welded.

Coating: Oven fused functionalized polyethylene copolymer-based thermoplastic. Fluidized bed coating application with superior mechanical performance, impact resistance and UV-stability.

Frame: 2-3/8" O.D. x 12 gauge pre-galvanized structural steel tubing. Cross braces 1-5/16" O.D. x 15 gauge pre-galvanized structural steel tubing. Seat and top mounting points 7 gauge x 1-1/2" die stamped steel flat bar. Legs are bent over a mandrel through the bend radius producing a wrinkle free bend. All electrically MIG welded.

Frame Coating: Electrostatic powder coated application oven cured.

Hardware: Stainless steel and zinc coated hardware fasteners.

Dimensions: 46" 3 seat handicap portable picnic table walk-through design. Top is 46" diameter and is 30" high. Seats are 18" wide x 23-3/4" deep and 18" high. Outside to outside dimension is 92" round x 37" high.



COMPONENTS

8

0

3

2

10

11

Optional Surface Mount Hardware: 5/16" x 4" Concrete Expansion Anchor Bolts (Not Included)

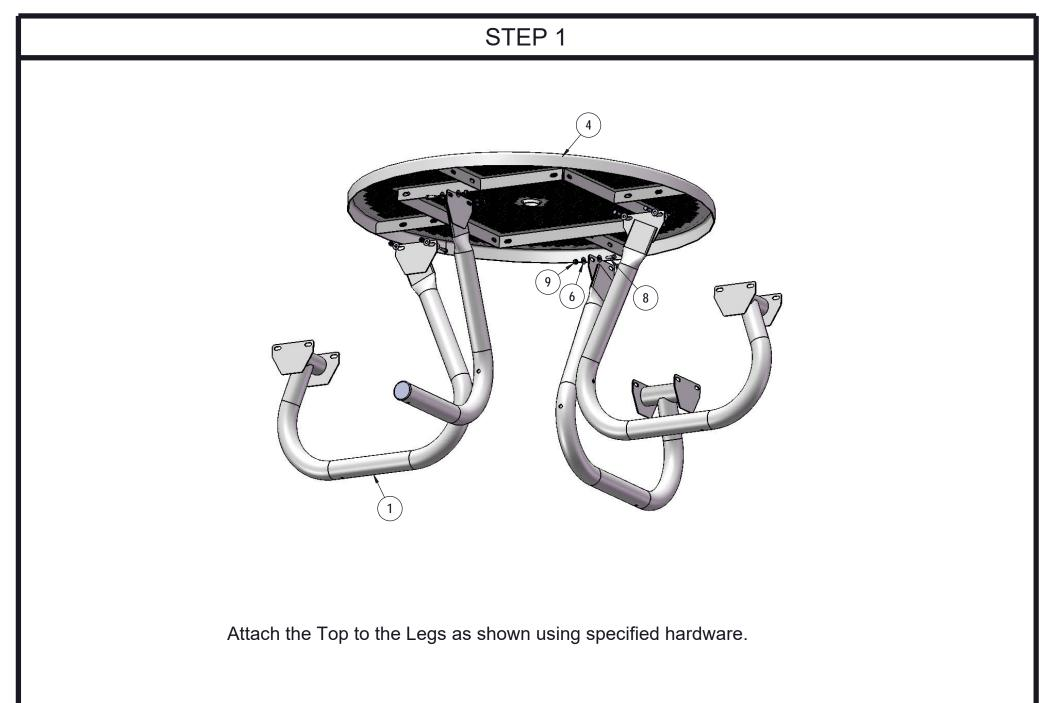
5

NOTE: Surface Mounting is required.

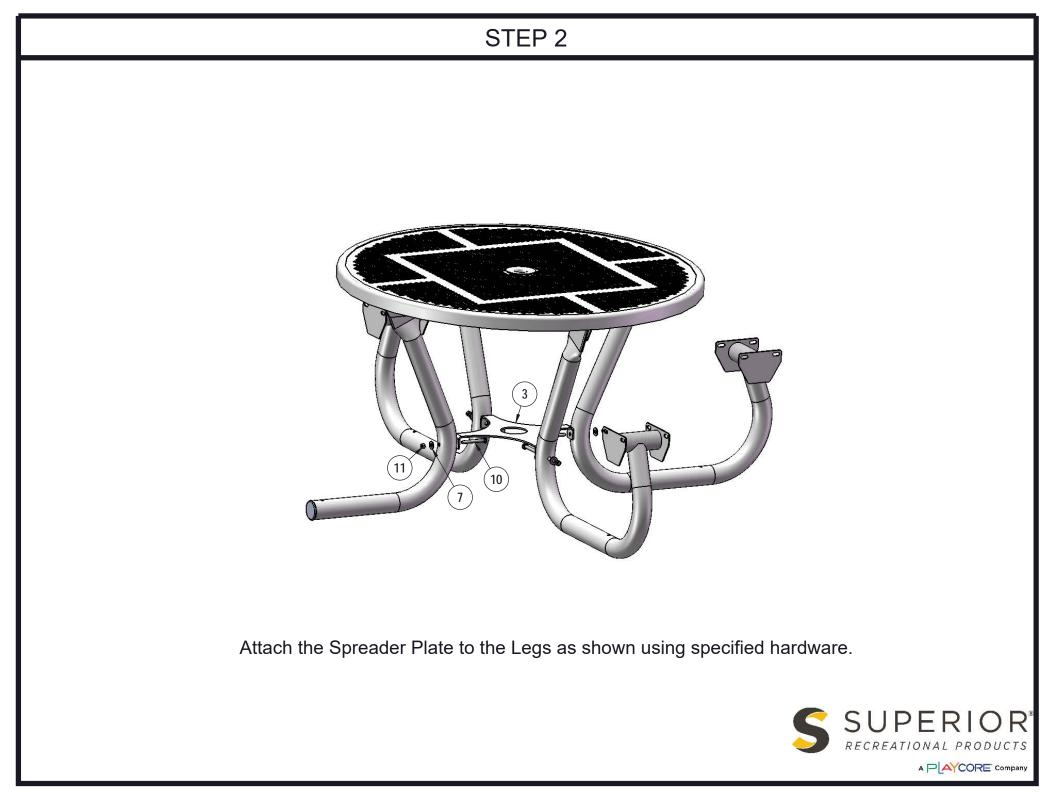
ITEM NO.	PartNo	DESCRIPTION	QTY
1	P-V230	230 Leg	3
2	P-V230H	230H Leg	1
3	01-04-0245	230 Spreader Plate	1
4	T-P46RD-230	46" Round Punched Top for 230 Table	1
5	T-P18CT-S	18" punched contour seat	3
6	33-02-0007	5/16" SS Washer	40
7	33-02-0002	3/8" Zinc Plated Washer	4
8	33-05-0029	5/16" x 1" Machine Bolt (SS)	20
9	33-03-0012	5/16" Kep Nut (SS)	20
10	33-06-0009	3/8" x 3-1/4" Carriage Bolt (Zinc)	4
11	33-01-0002	3/8" Hex Nut (Zinc)	4

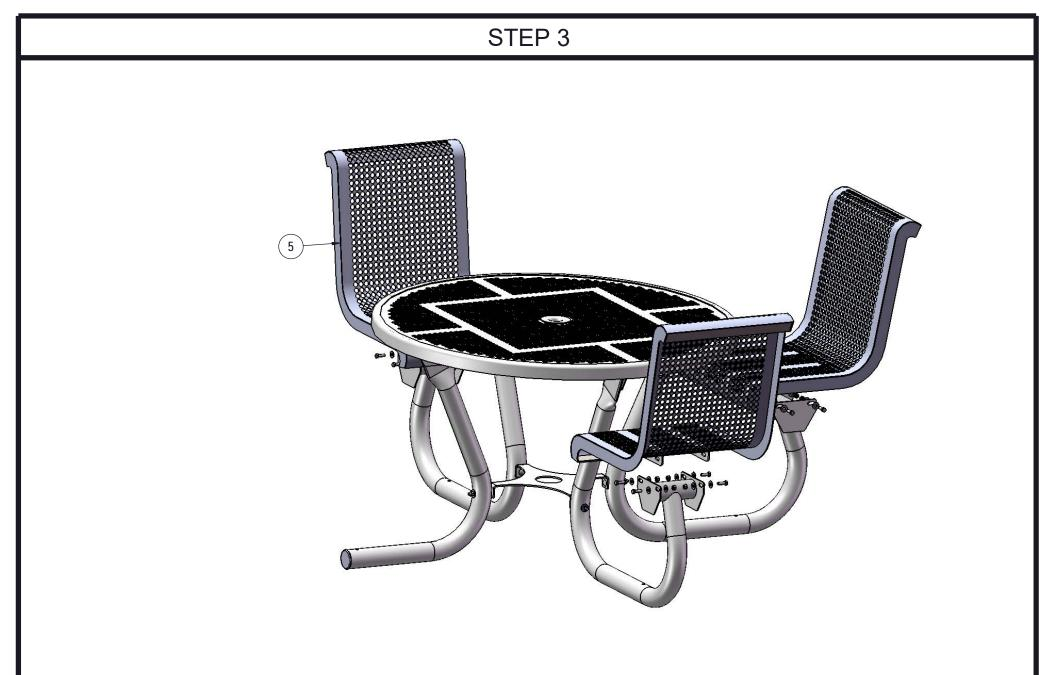
SUPERIOR[®] RECREATIONAL PRODUCTS

2/22/2019





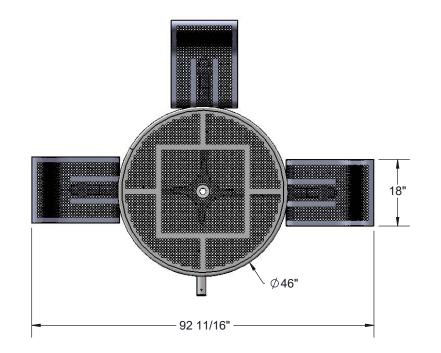




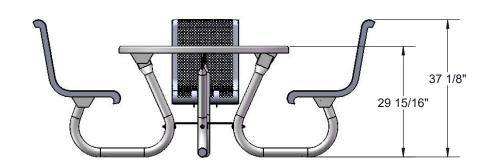
Attach the Seats to the Frames as shown using specified hardware.



OVERALL DIMENSIONS







NOTE: Surface Mounting is required.

