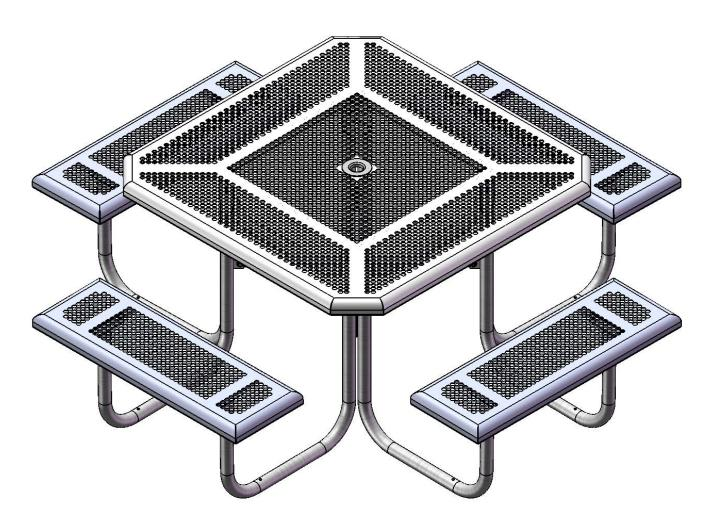
## Site Amenities

BY SUPERIOR RECREATIONAL PRODUCTS



Model # T46OCTPERF T46OCTPERF-SM



3/12/2019 Page 1 of 9

#### **HARDWARE**



5/16" x 1" Machine Bolt



5/16" Washer



5/16" Kep Nut



#### PRODUCT SPECIFICATIONS

## T46OCTPERF T46OCTPERF-SM 46" PORTABLE OCTAGON TABLE WITH 4 SEATS

Top & Seats: Top and seats shall have a 1  $\frac{1}{2}$ " radius edge, fabricated from 14 ga. plate. Holes are precision punched at 5/8" diameter to create the punched hole pattern. The understructure/attachment plates are fabricated from 7 gauge x 1-1/2" flat bar. Top is additionally supported to the outer frame with 7 gauge x 1-1/2" flat bar. Electrically MIG welded.

Coating: Oven fused functionalized polyethylene copolymer-based thermoplastic. Fluidized bed coating application with superior mechanical performance, impact resistance and UV-stability.

Frame: 1-5/8" O.D. x 14 gauge pre-galvanized structural steel tubing. Brace attachment points are 1-1/2"x2"x3/16" steel flat bar. Cross braces 1" O.D. x 16 gauge pre-galvanized structural steel tubing. Top is attached with 7 gauge 2"x2" die formed angle. Seat mounting points are 7 gauge x 1-1/2" die stamped steel flat bar. Legs are bent over a mandrel through the bend radius producing a wrinkle free bend. Holes are predrilled in legs for optional surface mounting. All electrically MIG welded.

Frame Coating: Electrostatic powder coated application oven cured.

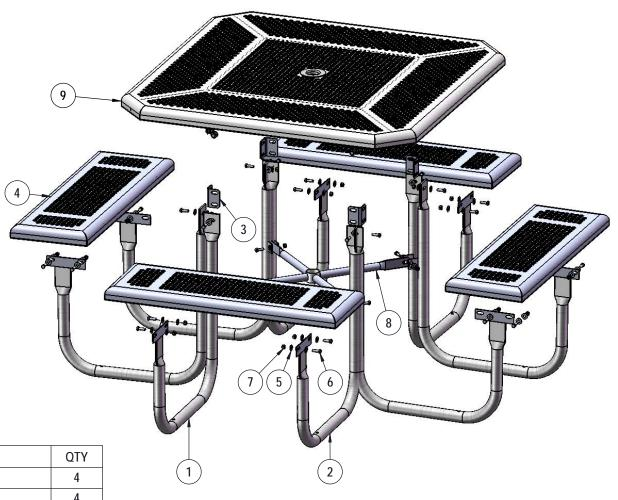
Hardware: All stainless steel hardware fasteners.

Dimensions: Top is 46" square x 30" high. Seats are 12" wide x 36" long x 18-1/4" high. Outside to outside dimensions of 4 seat table is 78-7/8" square.



3/12/2019 Page 3 of 9

### COMPONENTS

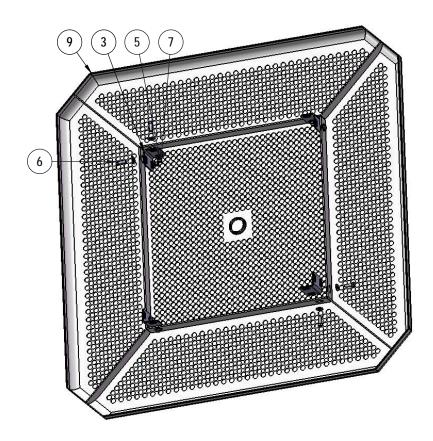


ITEM NO.	PartNo	DESCRIPTION	QTY
1	P-V358-L	358 Vinyl Leg L	4
2	P-V358-R	358 Vinyl Leg R	4
3	P-01-04-0121	358 Extension Tab	4
4	T-PR36-S	3' Punched Rolled Seat	4
5	33-02-0007	5/16" SS Washer	72
6	33-05-0029	5/16" x 1" Machine Bolt (SS)	36
7	33-03-0012	5/16" Kep Nut (SS)	36
8	P-01-04-0122	358 Crossbrace w/ Umbrella Tube	1
9	T-OPR46-T	46" Octagon Punched Rolled Top	1



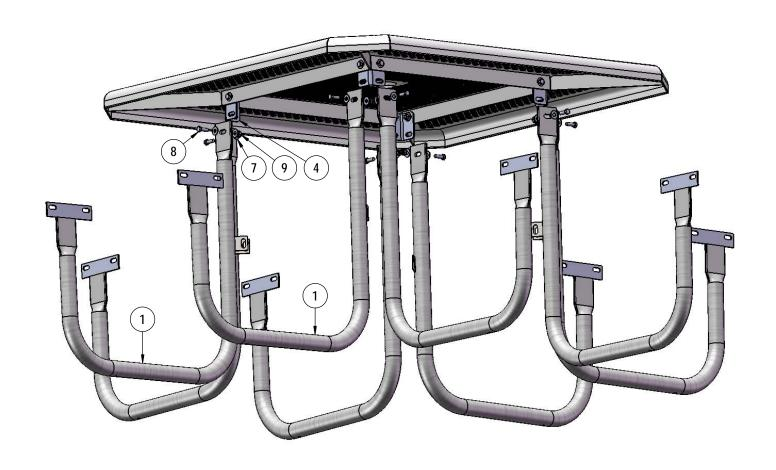
3/12/2019 Page 4 of 9

Attach the Extension Tabs to the 46" Octagon Top using specified hardware.





3/12/2019 Page 5 of 9



Attach the Legs to the Extension Tabs using specified hardware.



Page 6 of 9 3/12/2019

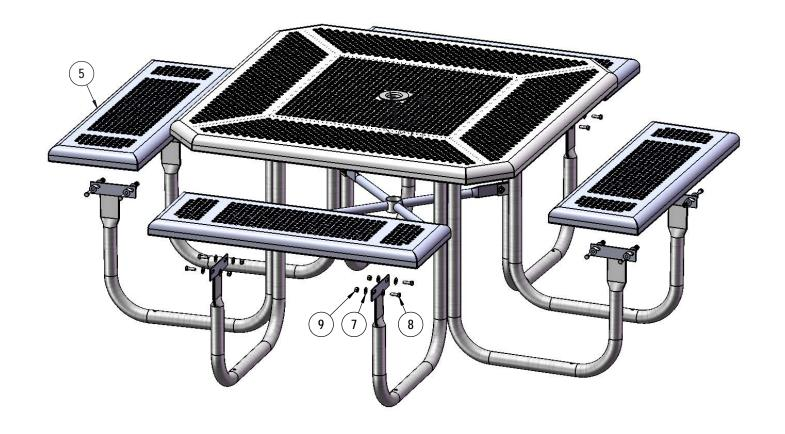


Attach the Crossbrace between the table legs as shown using specified hardware.



A PLAYCORE Company

Page 7 of 9 3/12/2019



Attach the 3' Seats to the Legs using specified hardware.



3/12/2019 Page 8 of 9

# **OVERALL DIMENSIONS** (Q): 78 7/8" 29 15/16" 18 5/16" SUPERIOR<sup>®</sup> RECREATIONAL PRODUCTS A PLAYCORE Company

3/12/2019 Page 9 of 9