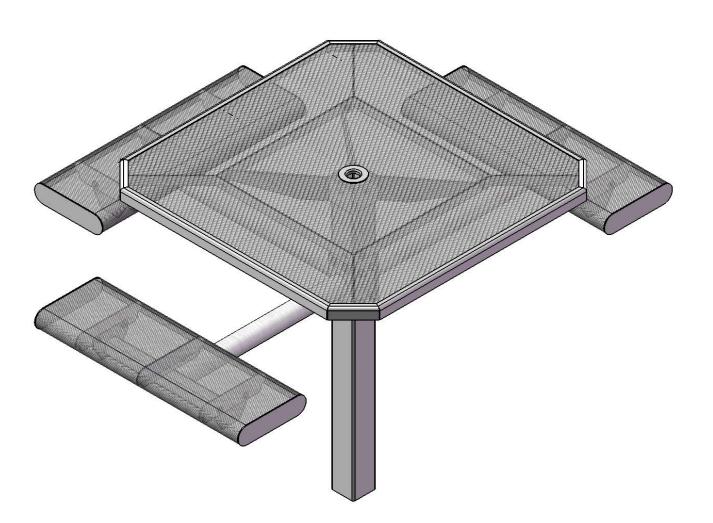
Site Amenities-

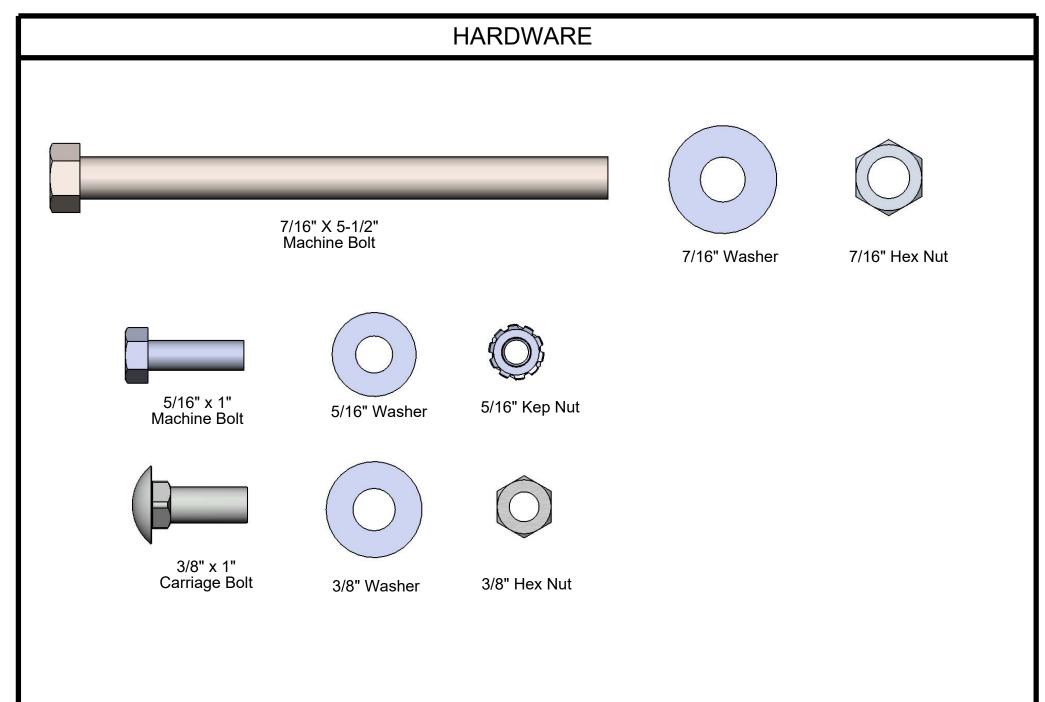
BY SUPERIOR RECREATIONAL PRODUCTS



Model # T46OCTROLLPED-3S



2/26/2021 Page 1 of 10





2/26/2021 Page 2 of 10

PRODUCT SPECIFICATIONS

T46OCTROLLPED-3S 46" SQUARE INGROUND TABLE WITH 3 SEATS

Top & Seats: Table top frame is 11 gauge die formed angle frame 1"x1-7/8" with 3" radius corners. 3/4" #9 steel expanded metal. 7 gauge x 1-1/2" flat bar center support and mounting bracket understructure. Top is additionally supported to the corners with 7 gauge x 1-1/2" flat bar. Seat end plates are fabricated out of 7 gauge x 3" with a 3" diameter corners. 5/8" rod to finish off expanded edge. Electrically MIG welded.

Coating: Oven fused functionalized polyethylene copolymer-based thermoplastic. Fluidized bed coating application with superior mechanical performance, impact resistance and UV-stability.

Frame: Main support column is 4"x4"x11 gauge pre-galvanized structural steel tubing. Arms are fabricated from 2-7/8" O.D. x 12 gauge pre -galvanized structural steel tubing welded to 1/4" precision punched plates for attachment to the main column and 2"x2"x3/16" structural steel angle for lateral seat support. Seat attachment points are 10 gauge precision punched tabs. Table top attachment structure is fabricated from 2"x2"x3/16" structural steel angle and top attachment points are 7 gauge x 1-1/2" steel flat bar.

Frame Coating: Electrostatic powder coated application oven cured.

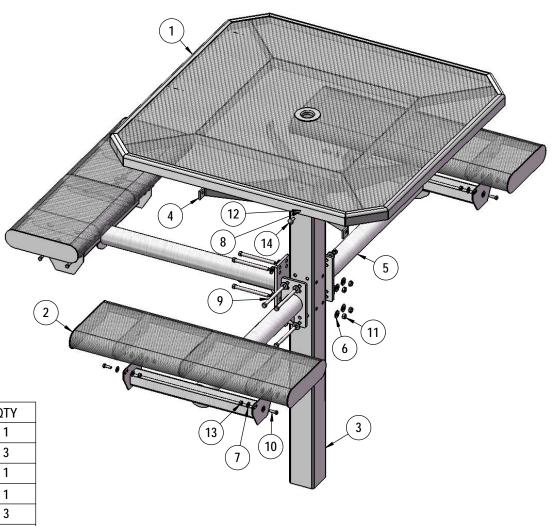
Hardware: All stainless steel hardware fasteners.

Dimensions: Top is 46" square x 30-1/4" high. Seats are 12" wide x 36" long x 19" high. Outside to outside dimensions of 3 seat table is 76-1/2" x 61-1/4".



2/26/2021 Page 3 of 10

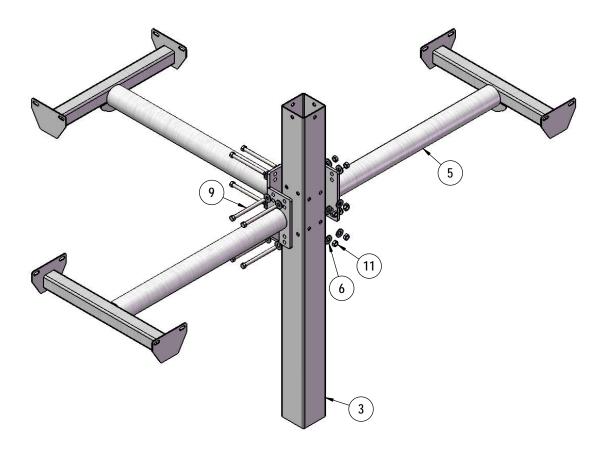
COMPONENTS



ITEM NO.	PartNo	DESCRIPTION	QTY
1	T-OV46-T	46" Octagon Expanded Top	1
2	T-VR36-S	3' Vinyl Rolled Seat	3
3	P-338S or G-338S	338 IG post asem	1
4	P-01-04-0150	H Bracket	1
5	P-V338-ARM	338 vinyl arm	3
6	33-02-0004	7/16" SS Washer	16
7	33-02-0007	5/16" SS Washer	32
8	33-02-0008	3/8" Flat Washer (SS)	4
9	33-06-0050	7/16" x 5-1/2" Machine Bolt	8
10	33-05-0029	5/16" x 1" Machine Bolt (SS)	16
11	33-01-0006	7/16" Hex Nut (SS)	8
12	33-01-0018	3/8" Hex Nut (SS)	4
13	33-03-0012	5/16" Kep Nut (SS)	16
14	33-06-0042	3/8" x 1" Carriage Bolt (SS)	4



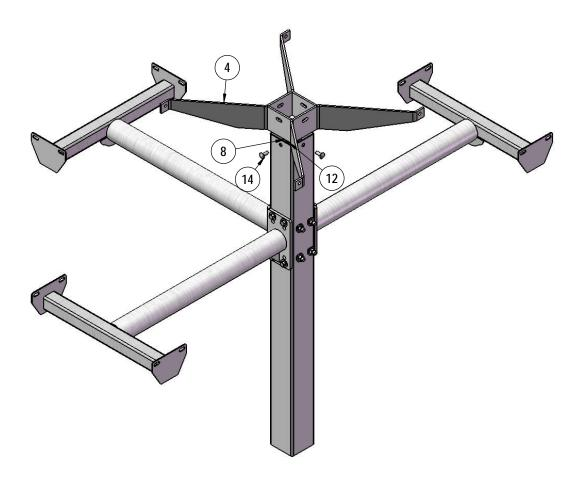
2/26/2021 Page 4 of 10



Attach the Arms to the Post using specified hardware.



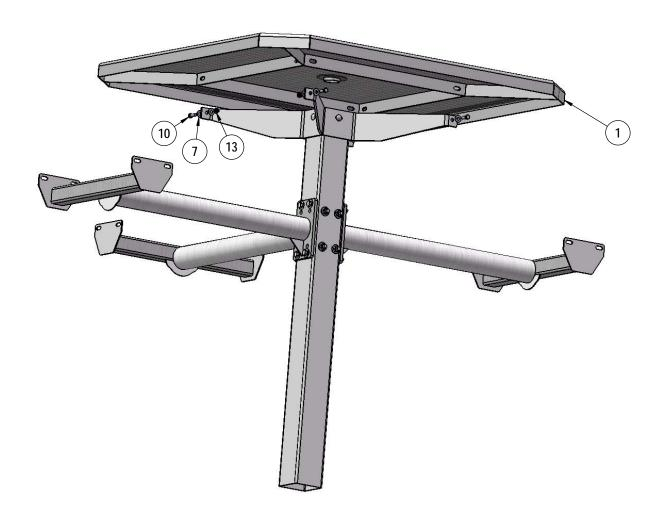
2/26/2021 Page 5 of 10



Attach the H Bracket to the Post using specified hardware.



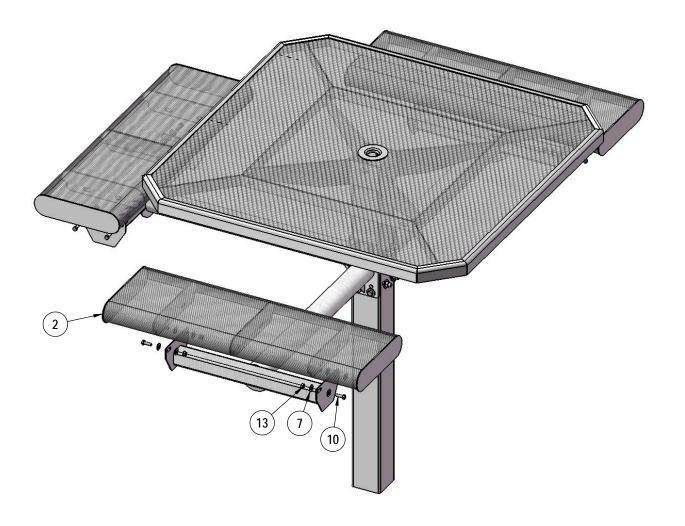
2/26/2021 Page 6 of 10



Attach the 46" Octagon Top to the H Bracket using specified hardware.



2/26/2021 Page 7 of 10

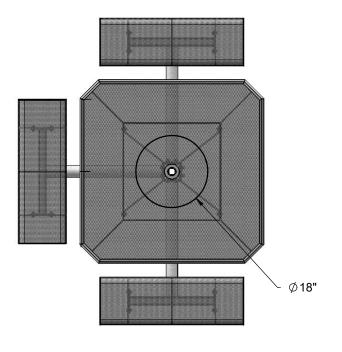


Attach the 3' Seats to the Arms using specified hardware.

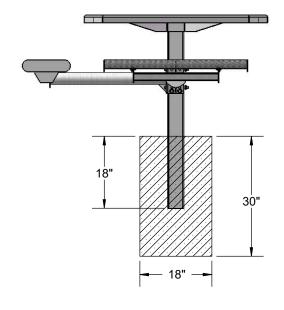


2/26/2021 Page 8 of 10

FOOTINGS



Estimated Required Concrete: 12 - 50 lb Bags of Concrete Mix

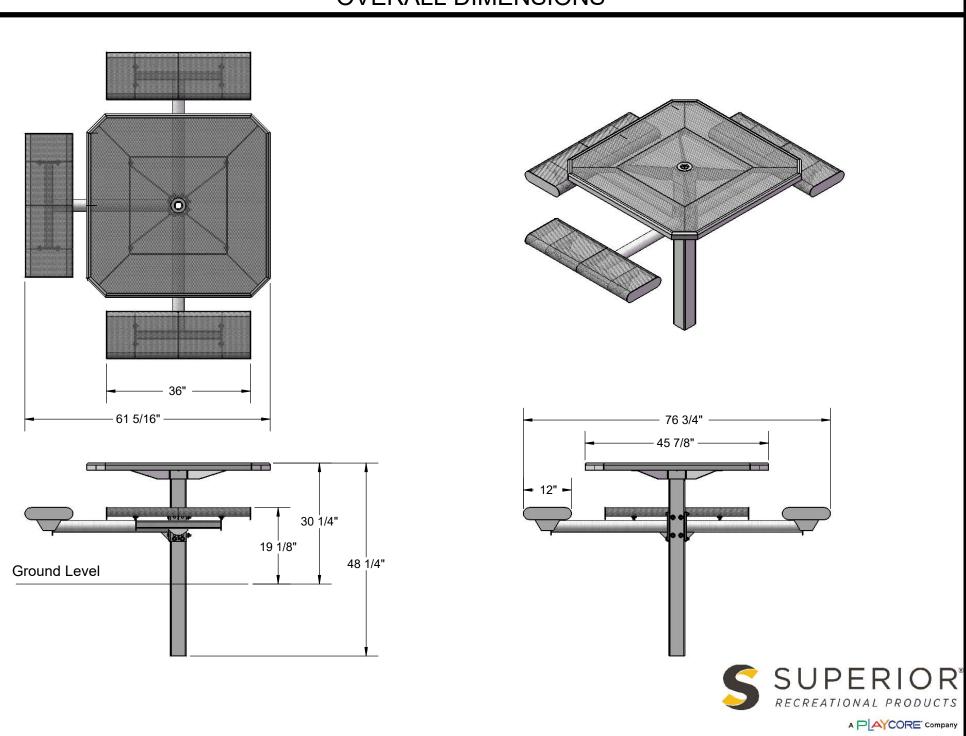






2/26/2021 Page 9 of 10

OVERALL DIMENSIONS



2/26/2021 Page 10 of 10