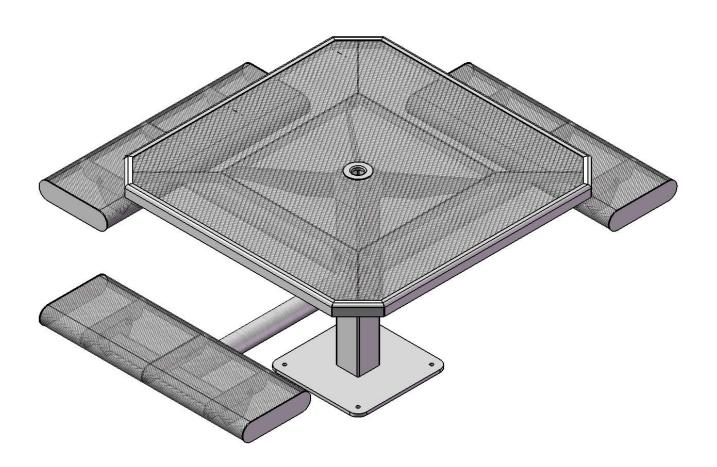
Site Amenities

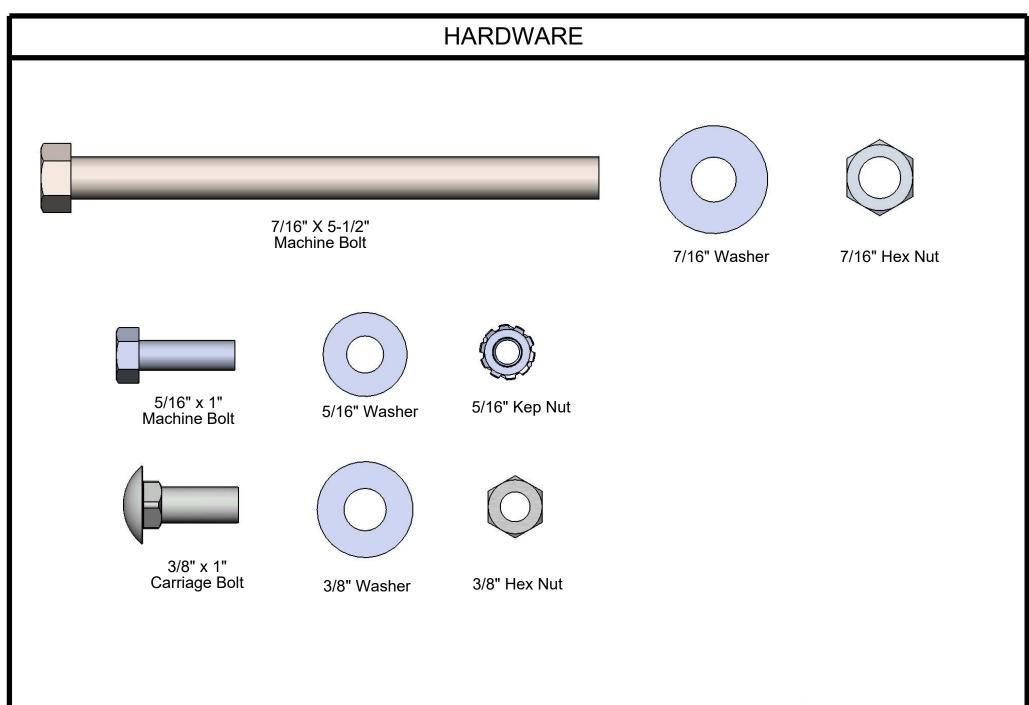
BY SUPERIOR RECREATIONAL PRODUCTS



Model # T46OCTROLLPED-3SM



2/26/2021 Page 1 of 9





2/26/2021 Page 2 of 9

PRODUCT SPECIFICATIONS

T46OCTROLLPED-3SM 46" SQUARE SURFACE MOUNT TABLE WITH 3 SEATS

Top & Seats: Table top frame is 11 gauge die formed angle frame 1"x1-7/8" with 3" radius corners. 3/4" #9 steel expanded metal. 7 gauge x 1-1/2" flat bar center support and mounting bracket understructure. Top is additionally supported to the corners with 7 gauge x 1-1/2" flat bar. Seat end plates are fabricated out of 7 gauge x 3" with a 3" diameter corners. 5/8" rod to finish off expanded edge. Electrically MIG welded.

Coating: Oven fused functionalized polyethylene copolymer-based thermoplastic. Fluidized bed coating application with superior mechanical performance, impact resistance and UV-stability.

Frame: Main support column is 4"x4"x11 gauge pre-galvanized structural steel tubing. Arms are fabricated from 2-7/8" O.D. x 12 gauge pre -galvanized structural steel tubing welded to 1/4" precision punched plates for attachment to the main column and 2"x2"x3/16" structural steel angle for lateral seat support. Seat attachment points are 10 gauge precision punched tabs. Table top attachment structure is fabricated from 2"x2"x3/16" structural steel angle and top attachment points are 7 gauge x 1-1/2" steel flat bar.

Frame Coating: Electrostatic powder coated application oven cured.

Hardware: All stainless steel hardware fasteners.

Dimensions: Top is 46" square x 30-1/4" high. Seats are 12" wide x 36" long x 19" high. Outside to outside dimensions of 3 seat table is 61-1/4" x 76-1/2".



2/26/2021 Page 3 of 9

COMPONENTS

Recommended Surface Mount Hardware: 3/8" x 3-1/2" Concrete Expansion Anchor Bolts (Not Included)

DESCRIPTION

46" Octagon Expanded Top

3' Vinyl Rolled Seat

H Bracket

338 vinyl arm 7/16" SS Washer

5/16" SS Washer

3/8" Flat Washer (SS)

7/16" x 5-1/2" Machine Bolt

5/16" x 1" Machine Bolt (SS)

ITEM NO.

2

3

4

5

6

9

10

11

12

13

PartNo T-OV46-T

T-VR36-S

P-01-04-0150

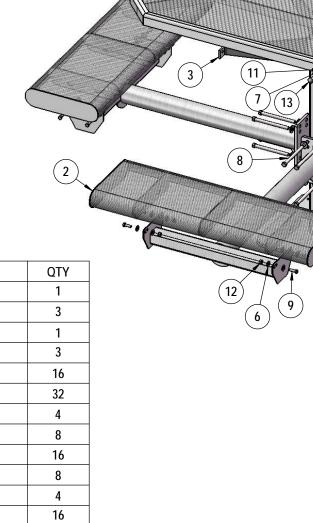
P-V338-ARM

33-02-0004

33-02-0007 33-02-0008

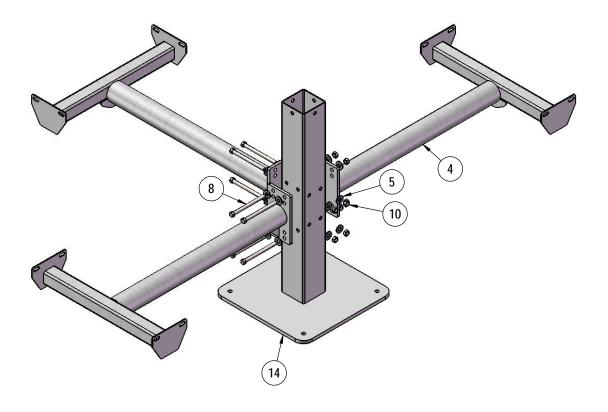
33-06-0050

33-05-0029





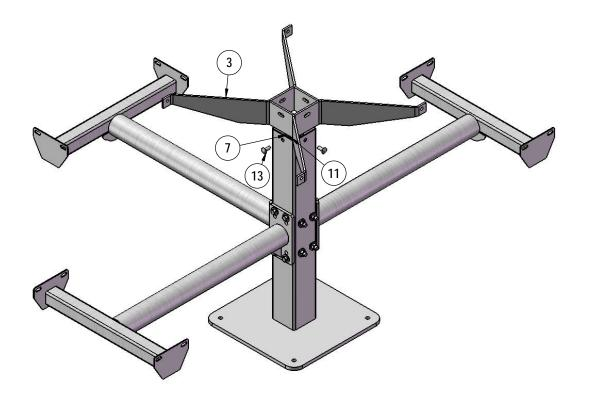
2/26/2021 Page 4 of 9



Attach the Arms to the Post using specified hardware.



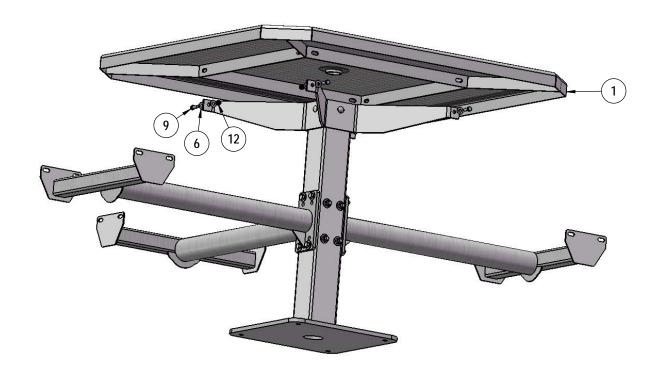
2/26/2021 Page 5 of 9



Attach the H Bracket to the Post using specified hardware.



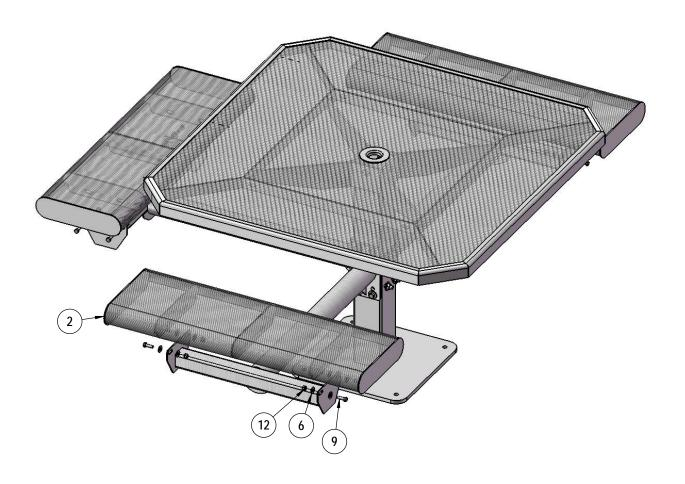
2/26/2021 Page 6 of 9



Attach the 46" Octagon Top to the H Bracket using specified hardware.



2/26/2021 Page 7 of 9

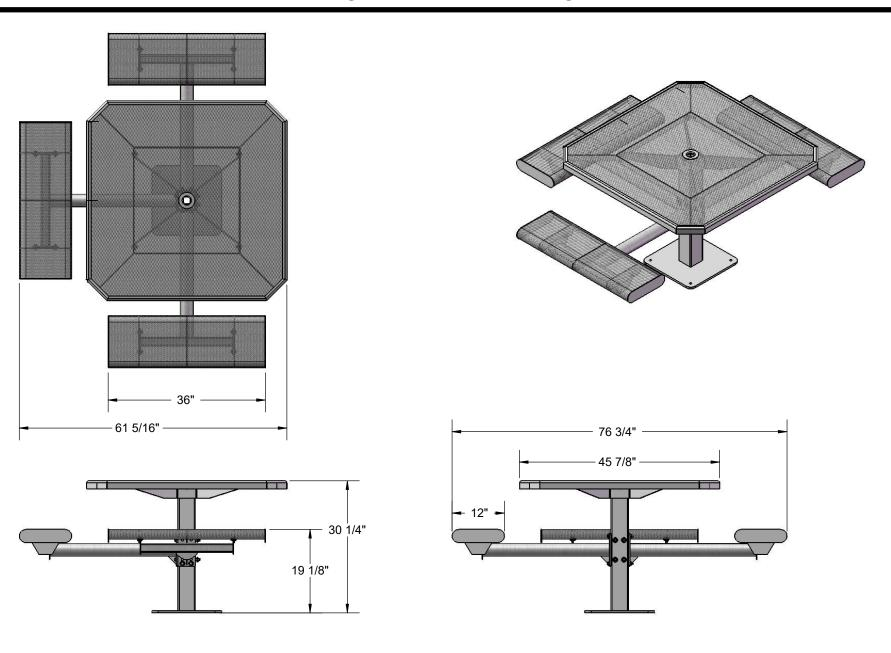


Attach the 3' Seats to the Arms using specified hardware.



2/26/2021 Page 8 of 9

OVERALL DIMENSIONS





A PLAYCORE Company