-Site Amenities-

BY SUPERIOR RECREATIONAL PRODUCTS



Model # T46PERFPED-3S



3/5/2019 Page 1 of 9

HARDWARE 7/16" x 5-1/2" Machine Bolt 7/16" Hex Nut 7/16" Washer 5/16" x 1" 5/16" Kep Nut Machine Bolt 5/16" Washer 3/8" x 1" Carriage Bolt 3/8" Hex Nut 3/8" Washer SUPERIOR® RECREATIONAL PRODUCTS

3/5/2019 Page 2 of 9

A PLAYCORE Company

PRODUCT SPECIFICATIONS

T46PERFPED-3S 46" SQUARE INGROUND TABLE WITH 3 SEATS

Top & Seats: Top and seats shall have a 1-1/2" radius edge, fabricated from a 14ga. plate. Holes are precision punched at 5/8" diameter to create the punched hole pattern. 7ga. x 1-1/2" flat bar center support and mounting bracket understructure. Top is additionally diagonally supported to the corner with 7ga. x 1-1/2" flat bar. Electrically MIG welded.

Coating: Oven fused functionalized polyethylene copolymer-based thermoplastic. Fluidized bed coating application with superior mechanical performance, impact resistance and UV-stability.

Frame: Main support column is 4"x4"x11 gauge pre-galvanized structural steel tubing. Arms are fabricated from 2-7/8" O.D. x 12 gauge pre-galvanized structural steel tubing welded to 1/4" precision punched plates for attachment to the main column and 2"x2"x3/16" structural steel angle for lateral seat support. Seat attachment points are 10 gauge precision punched tabs. Table top attachment structure is fabricated from 2"x2"x3/16" structural steel angle and top attachment points are 7 gauge x 1-1/2" steel flat bar.

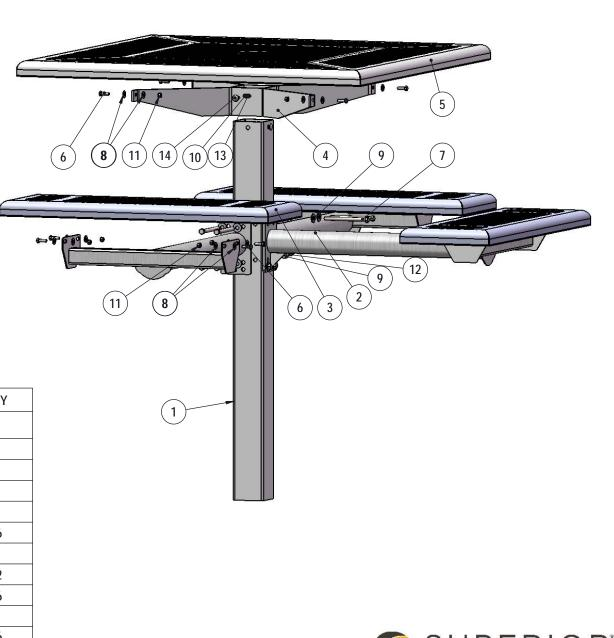
Frame Coating: Electrostatic powder coated application oven cured.

Hardware: All stainless steel hardware fasteners.

Dimensions: Top is 46" square x 30" high. Seats are 12" wide x 36" long x 18" high. Outside to outside dimensions of 3 seat table is 61-1/4" x 76-1/2".



COMPONENTS

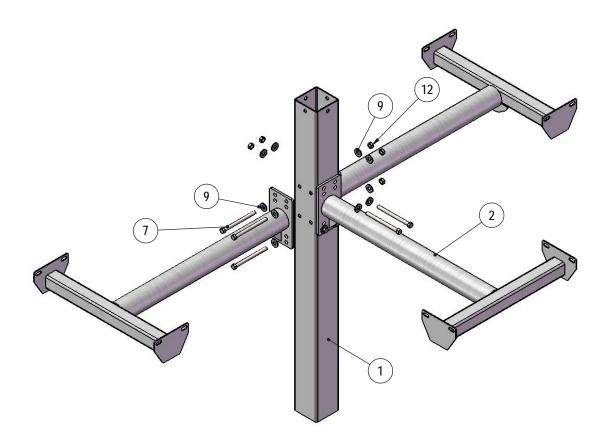


ITEM NO.	PartNo	DESCRIPTION	QTY
1	P-338S or G- 338S	338 IG post asem	1
2	P-V338-ARM	338 vinyl arm	3
3	T-PR36-S	3' Punched Rolled Seat	3
4	P-01-04-0150	H Bracket	1
5	T-PR46-T	46" Square Punched Rolled Top	1
6	33-05-0029	5/16" x 1" Machine Bolt (SS)	16
7	33-06-0050	7/16" x 5-1/2" Machine Bolt	8
8	33-02-0007	5/16" SS Washer	32
9	33-02-0004	7/16" SS Washer	16
10	33-02-0008	3/8" Flat Washer (SS)	4
11	33-03-0012	5/16" Kep Nut (SS)	16
12	33-01-0006	7/16" Hex Nut (SS)	8
13	33-01-0018	3/8" Hex Nut (SS)	4
14	33-06-0042	3/8" x 1" Carriage Bolt (SS)	4

SUPERIOR[®]
RECREATIONAL PRODUCTS
APLAYCORE Company

3/5/2019 Page 4 of 9

STEP 1

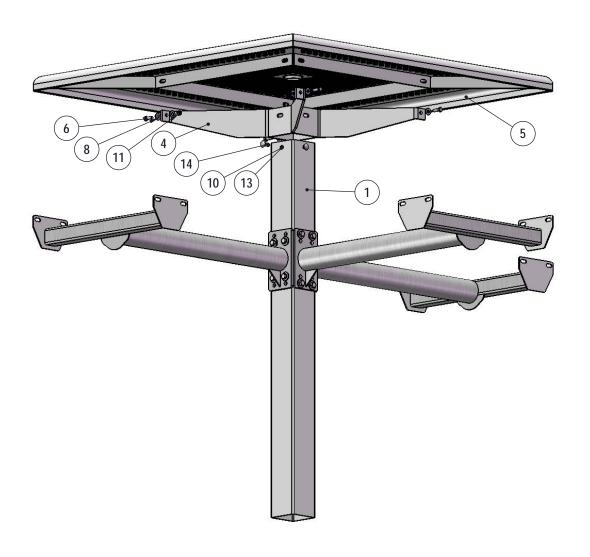


Attach the Arms to the Post using specified hardware.



3/5/2019 Page 5 of 9

STEP 2

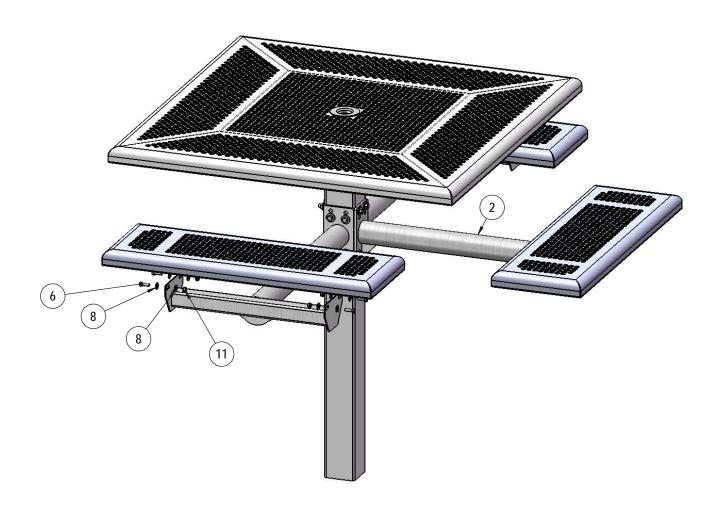


Attach the H-Bracket to the Post using specified hardware. Then Attach the 46" Square Top to the H-Bracket using specified hardware.



3/5/2019 Page 6 of 9

STEP 3



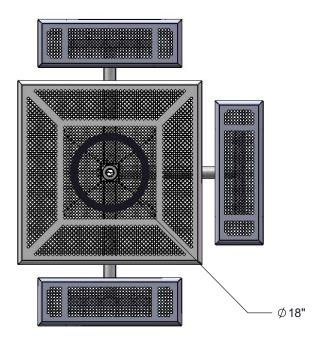
Attach the 3' Seats to the Arms using specified hardware.



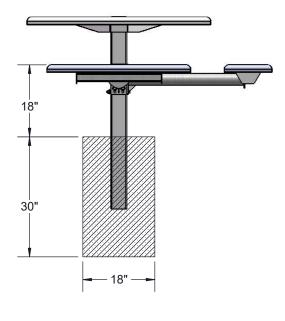
A PLAYCORE Company

3/5/2019 Page 7 of 9

FOOTINGS

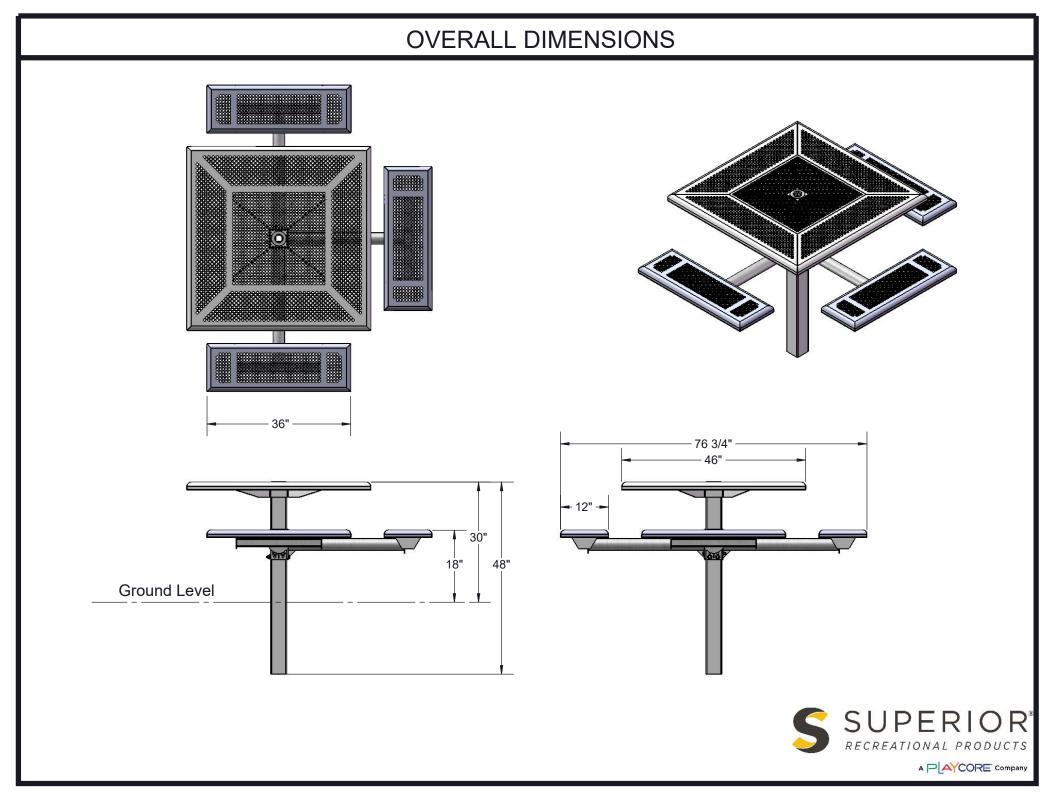


Estimated Required Concrete: 12-50lb. Bags of Concrete Mix





Page 8 of 9



3/5/2019 Page 9 of 9