Superior Amenities ·



Model # T46RC-3



3/25/2020 Page 1 of 9

HARDWARE



5/16" x 1" Machine Bolt



5/16" Washer



5/16" Kep Nut



3/25/2020 Page 2 of 9

PRODUCT SPECIFICATIONS

T46RC-3 46" PORTABLE TABLE WITH 3 SEATS

Top & Seats: 11 gauge die formed angle frame 1"x1-7/8". 3/4" #9 steel expanded metal. 10 gauge x 1-1/2" flat bar center support and mounting bracket understructure. Top is additionally supported to the corners with 10 gauge x 1-1/2" flat bar. Electrically MIG welded.

Coating: Oven fused functionalized polyethylene copolymer-based thermoplastic. Fluidized bed coating application with superior mechanical performance, impact resistance and UV-stability.

Frame: 1-5/8" O.D. x 14 gauge pre-galvanized structural steel tubing. Brace attachment points are 1-1/2"x2"x3/16" steel flat bar. Cross braces 1" O.D. x 16 gauge pre-galvanized structural steel tubing. Top is attached with 7 gauge 2"x2" die formed angle. Seat mounting points are 7 gauge x 1-1/2" die stamped steel flat bar. Legs are bent over a mandrel through the bend radius producing a wrinkle free bend. Holes are predrilled in legs for optional surface mounting. All electrically MIG welded.

Frame Coating: Electrostatic powder coated application oven cured.

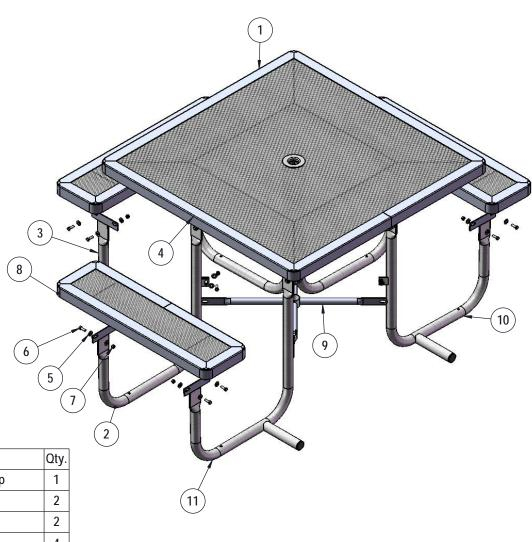
Hardware: All stainless steel hardware fasteners.

Dimensions: Top is 46" square x 30-7/16" high. Seats are 10" wide x 36" long x 18-5/16" high. Outside to outside dimensions of 3 seat table is 61-11/16" x 77-5/16".



3/25/2020 Page 3 of 9

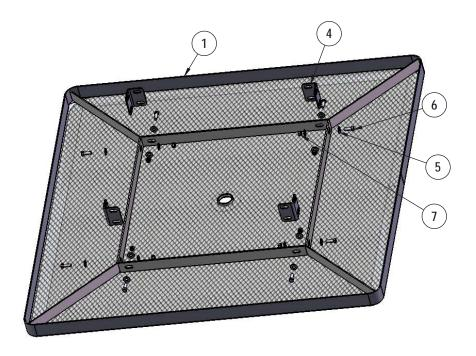
COMPONENTS



| ITEM NO. | PartNo | DESCRIPTION | Qty. |
|----------|--------------|--|------|
| 1 | RC46-T | 46" square regal expanded top | 1 |
| 2 | P-V358-L | 358 Vinyl Leg L | 2 |
| 3 | P-V358-R | 358 Vinyl Leg R | 2 |
| 4 | P-01-04-0121 | 358 Extension Tab | 4 |
| 5 | 33-02-0007 | 5/16" SS Washer | 60 |
| 6 | 33-05-0029 | 5/16" x 1" Machine Bolt (SS) | 30 |
| 7 | 33-03-0012 | 5/16" Kep Nut (SS) | 30 |
| 8 | RC36-S | 3' long x 10" wide regal expanded seat | 3 |
| 9 | P-01-04-0122 | 358 Crossbrace w/ Umbrella Tube | 1 |
| 10 | P-01-04-0440 | 358 Vinyl Leg LH | 1 |
| 11 | P-01-04-0441 | 358 Vinyl Leg RH | 1 |



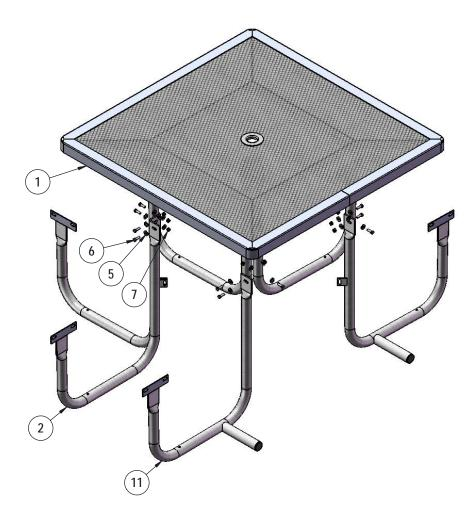
3/25/2020 Page 4 of 9



Attach the Extension Tabs to the 46" Square Top using specified hardware.



3/25/2020 Page 5 of 9



Attach the Legs to the outside of the Extension Tabs using specified hardware.



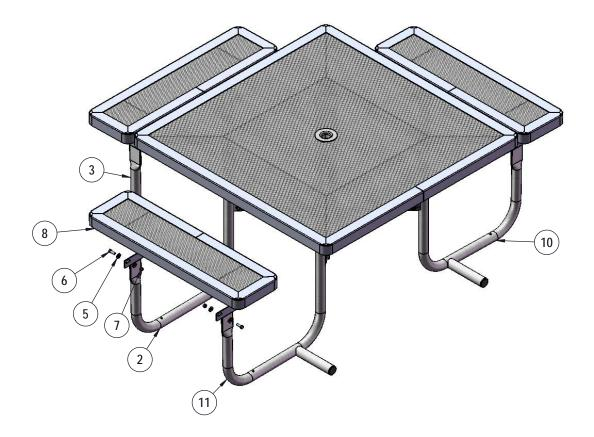
3/25/2020 Page 6 of 9



Attach the Crossbrace between the table legs as shown using specified hardware.



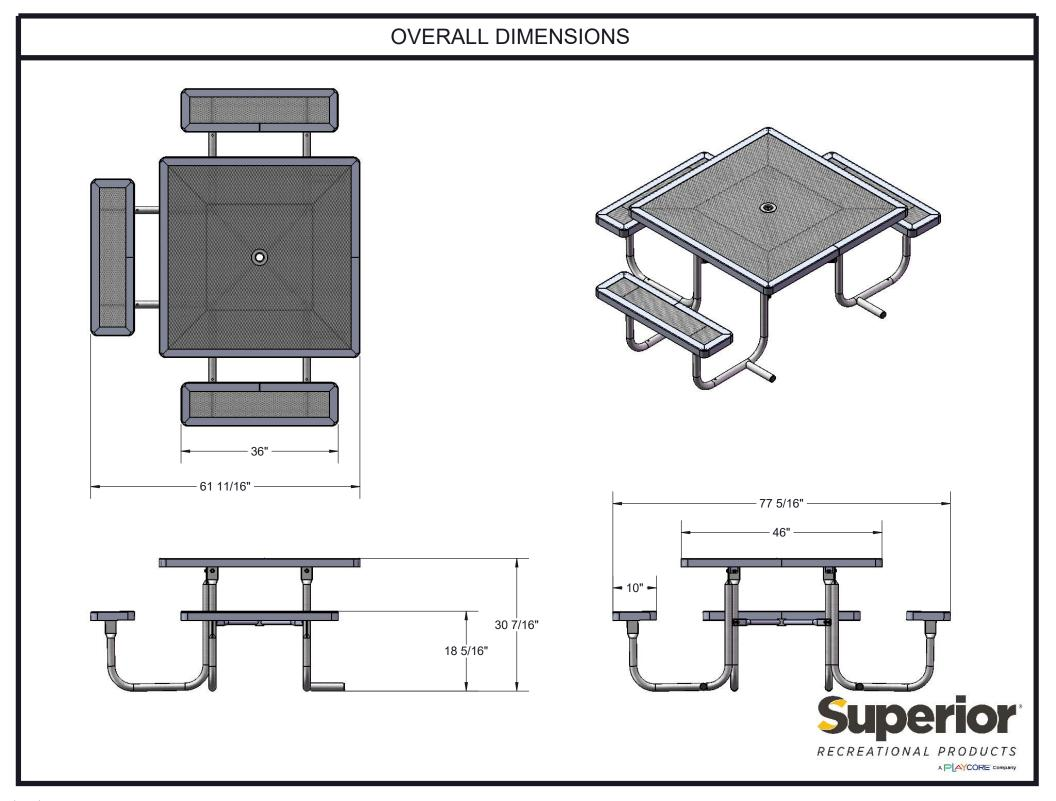
3/25/2020 Page 7 of 9



Attach the 3' Seats to the Legs using specified hardware.



3/25/2020 Page 8 of 9



3/25/2020 Page 9 of 9