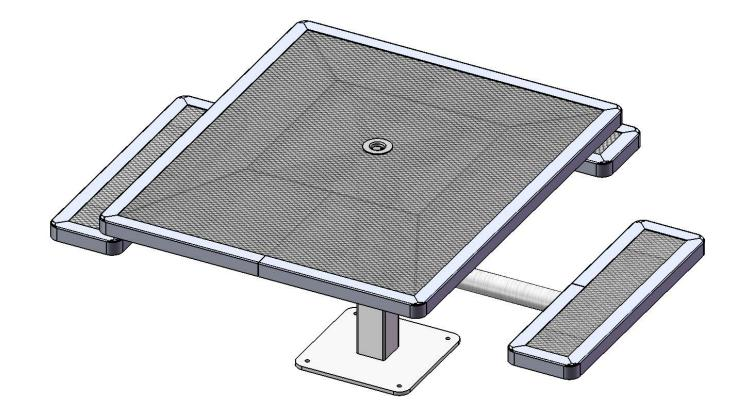
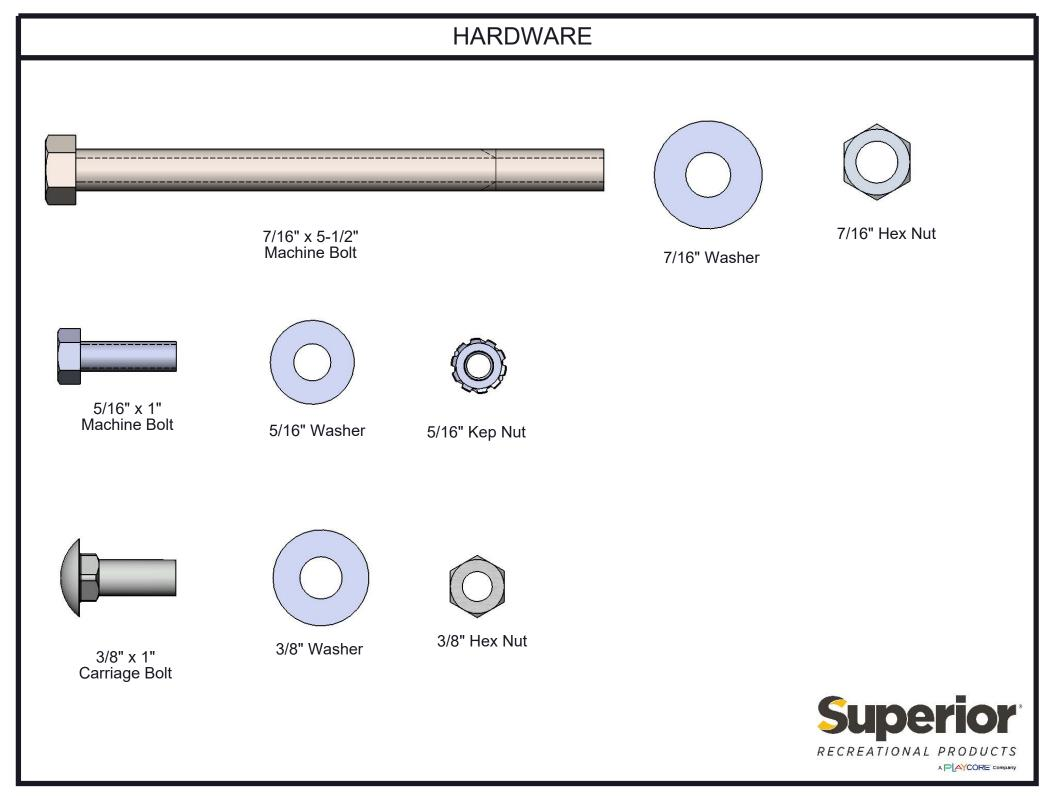
- Superior: Amenities -



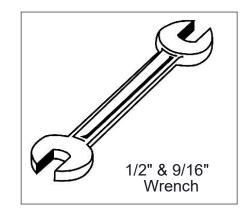
Model # T46RCPED-3SMADA

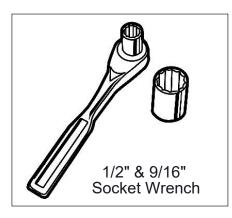


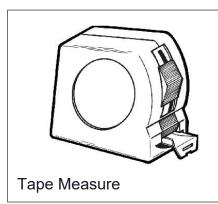
1/24/2020

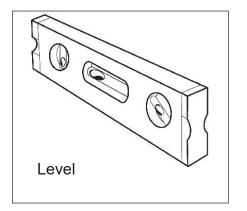


TOOLS REQUIRED











1/24/2020

T46RCPED-3SMADA 46" SURFACE MOUNT ACCESSIBLE TABLE WITH 3 SEATS

Top & Seats: 2" x 2" x 1/8" angle frame. 3/4" #9 steel expanded metal. 7 gauge x 1-1/2" flat bar center support and mounting bracket understructure. Top is additionally supported to the corners with 7 gauge x 1-1/2" flat bar. Electrically MIG welded.

Coating: Oven fused functionalized polyethylene copolymer-based thermoplastic. Fluidized bed coating application with superior mechanical performance, impact resistance and UV-stability.

Frame: 2-3/8" O.D. x 13 gauge pre-galvanized structural steel tubing. Brace attachment points are 1-1/2"x2"x3/16" steel flat bar. Cross braces 1" O.D. x 16 gauge pre-galvanized structural steel tubing. Top is attached with 7 gauge 2"x2" die formed angle. Seat mounting points are 7 gauge x 1-1/2" die stamped steel flat bar. Legs are bent over a mandrel through the bend radius producing a wrinkle free bend. Holes are predrilled in legs for optional surface mounting. All electrically MIG welded.

Frame Coating: Electrostatic powder coated application oven cured.

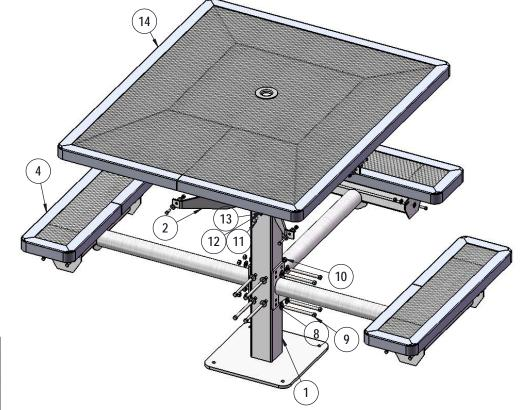
Hardware: All stainless steel hardware fasteners.

Dimensions: Top is 46" x 55" x 30-1/4" high. Seats are 10" wide x 36" long x 18-1/8" high. Outside to outside dimensions of 3 seat table is 69-5/16" x 74-5/8".



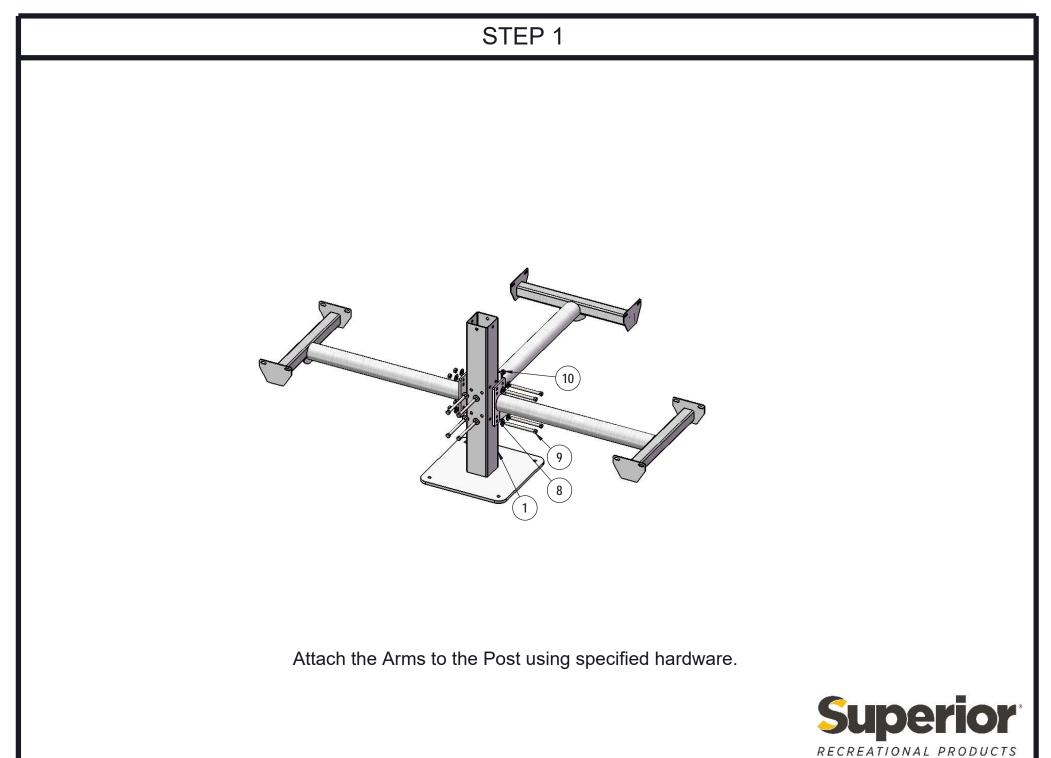
COMPONENTS

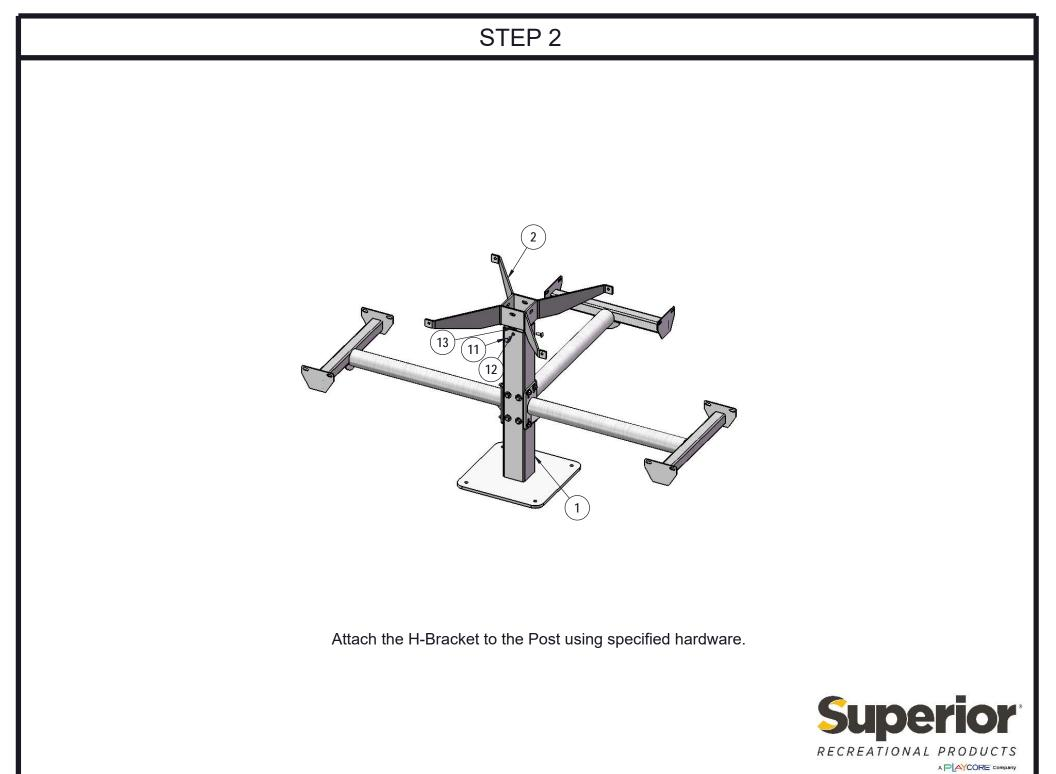
Recommended Surface Mount Hardware: 3/8" x 3-1/2" Concrete Expansion Anchor Bolts (Not Included)



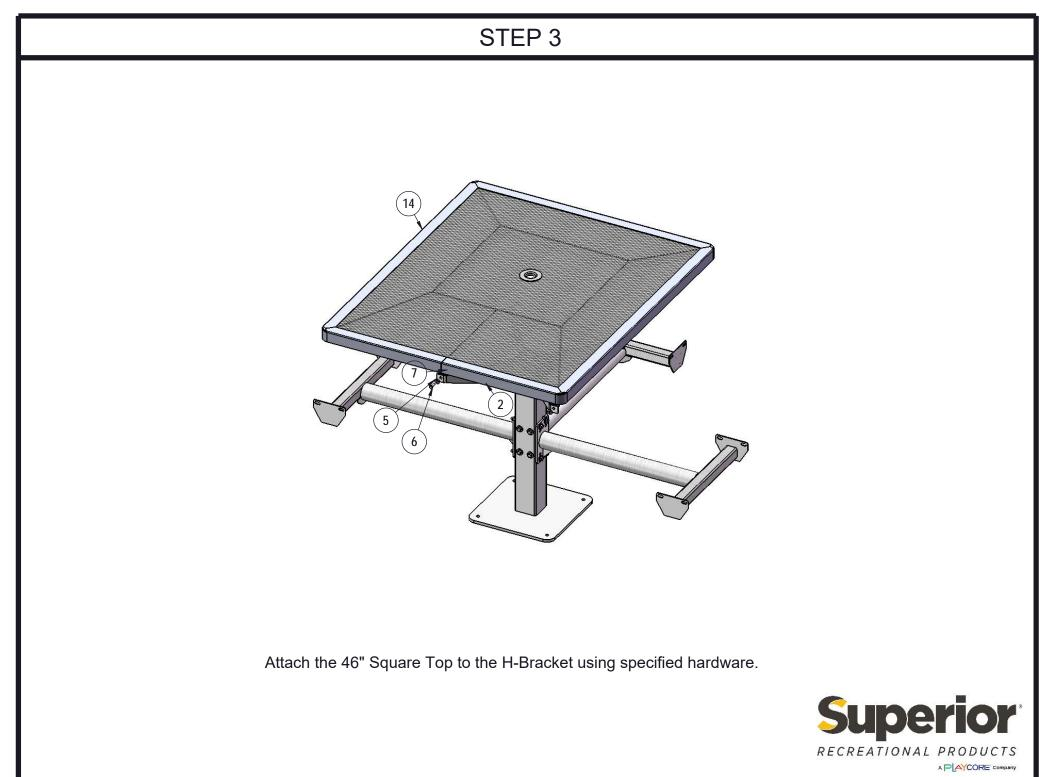
ITEM NO.	PartNo	DESCRIPTION	Qty.
1	338SM	338 SM post asem	1
2	P-01-04-0150	H Bracket	1
3	P-V338-ARM	338 vinyl arm	3
4	RC36-S	3' long x 10" wide regal expanded seat	3
5	33-02-0007	5/16" SS Washer	32
6	33-05-0029	5/16" x 1" Machine Bolt (SS)	16
7	33-03-0012	5/16" Kep Nut (SS)	16
8	33-02-0004	7/16" SS Washer	16
9	33-06-0050	7/16" x 5-1/2" Machine Bolt	8
10	33-01-0006	7/16" Hex Nut (SS)	8
11	33-06-0042	3/8" x 1" Carriage Bolt (SS)	4
12	33-02-0008	3/8" Flat Washer (SS)	4
13	33-01-0018	3/8" Hex Nut (SS)	4
14	RC46H-T	46" x 57" ADA square regal expanded top	1



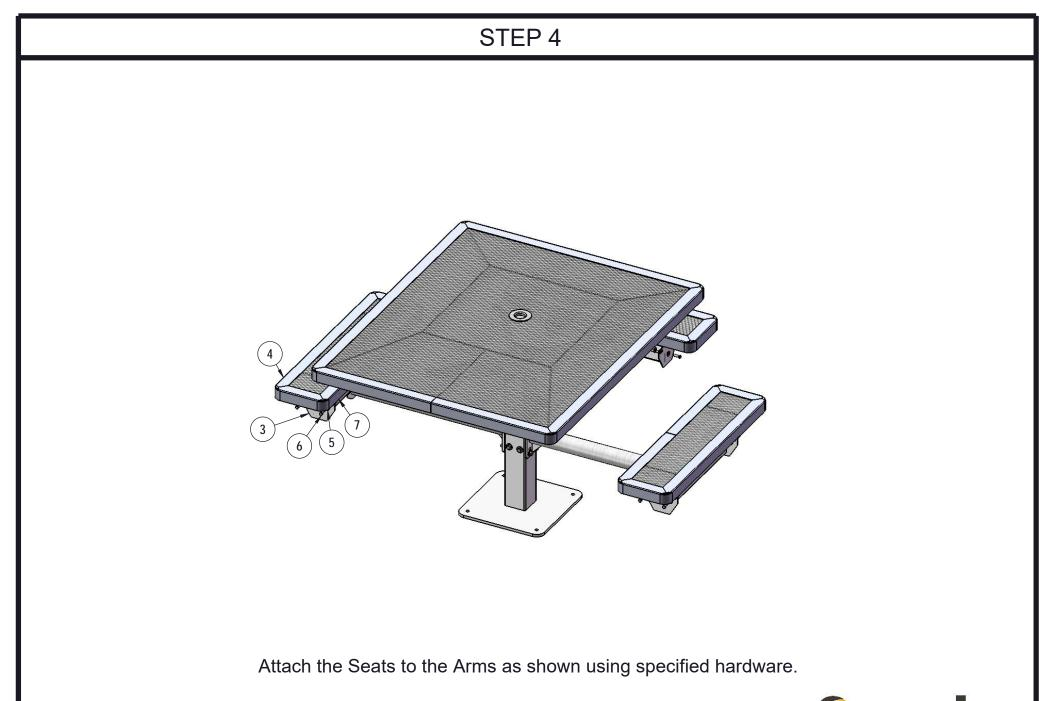




Page 7 of 10

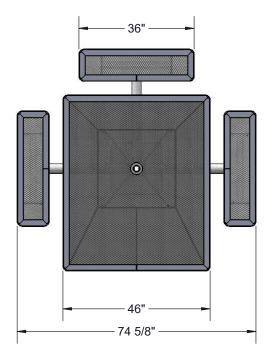


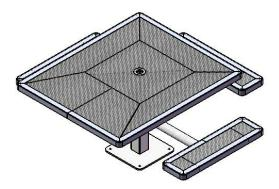
Page 8 of 10

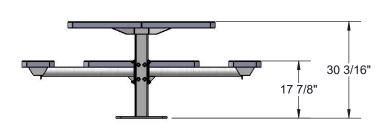


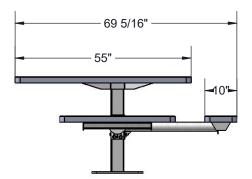


OVERALL DIMENSIONS











Page 10 of 10