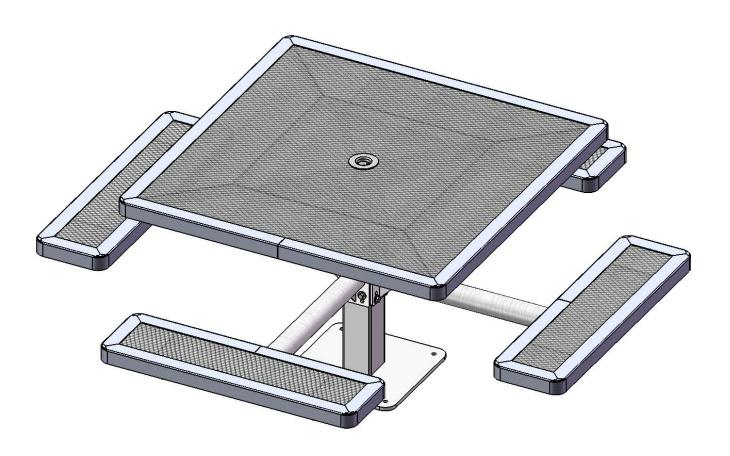
## Superior Amenities -



Model # T46RCPEDSM



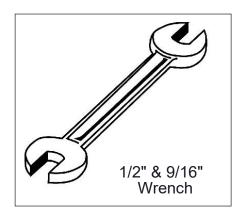
1/24/2020 Page 1 of 10

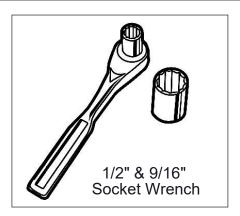
# **HARDWARE** 7/16" Hex Nut 7/16" x 5-1/2" Machine Bolt 7/16" Washer 5/16" x 1" Machine Bolt 5/16" Washer 5/16" Kep Nut 3/8" Hex Nut 3/8" Washer 3/8" x 1" Carriage Bolt RECREATIONAL PRODUCTS

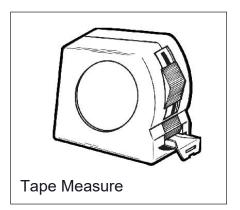
1/24/2020 Page 2 of 10

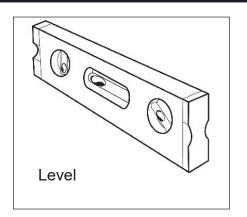
A PAYCORE Company

## TOOLS REQUIRED











1/24/2020 Page 3 of 10

#### PRODUCT SPECIFICATIONS

#### T46RCPEDSM 46" SURFACE MOUNT TABLE WITH 4 SEATS

Top & Seats: 2" x 2" x 1/8" angle frame. 3/4" #9 steel expanded metal. 7 gauge x 1-1/2" flat bar center support and mounting bracket understructure. Top is additionally supported to the corners with 7 gauge x 1-1/2" flat bar. Electrically MIG welded.

Coating: Oven fused functionalized polyethylene copolymer-based thermoplastic. Fluidized bed coating application with superior mechanical performance, impact resistance and UV-stability.

Frame: 2-3/8" O.D. x 13 gauge pre-galvanized structural steel tubing. Brace attachment points are 1-1/2"x2"x3/16" steel flat bar. Cross braces 1" O.D. x 16 gauge pre-galvanized structural steel tubing. Top is attached with 7 gauge 2"x2" die formed angle. Seat mounting points are 7 gauge x 1-1/2" die stamped steel flat bar. Legs are bent over a mandrel through the bend radius producing a wrinkle free bend. Holes are predrilled in legs for optional surface mounting. All electrically MIG welded.

Frame Coating: Electrostatic powder coated application oven cured.

Hardware: All stainless steel hardware fasteners.

Dimensions: Top is 46" x 46" x 30-1/4" high. Seats are 10" wide x 36" long x 18-1/8" high. Outside to outside dimensions of 4 seat table is 74-5/8" square.



1/24/2020 Page 4 of 10

#### **COMPONENTS**

Recommended Surface Mount Hardware: 3/8" x 3-1/2" Concrete Expansion Anchor Bolts (Not Included)

3/8" Flat Washer (SS)

3/8" Hex Nut (SS)

ITEM NO.

2 3

4

5

6

7

8

9

10

11

12

13

14

PartNo

338SM RC46-T

P-01-04-0150

P-V338-ARM

RC36-S

33-02-0007

33-05-0029 33-03-0012

33-02-0004

33-06-0050

33-01-0006

33-06-0042

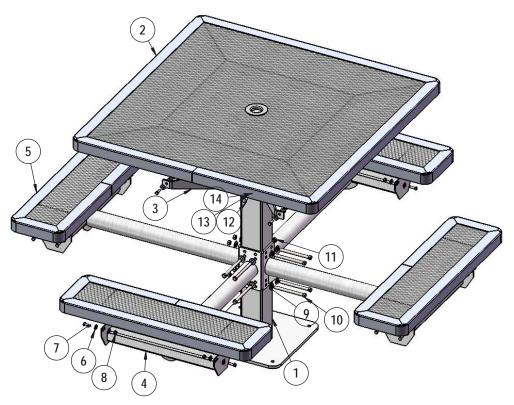
33-02-0008

33-01-0018

		ĺ
DESCRIPTION	Qty.	
338 SM post asem	1	
46" square regal expanded top	1	
H Bracket	1	
338 vinyl arm	4	
3' long x 10" wide regal expanded seat	4	
5/16" SS Washer	40	
5/16" x 1" Machine Bolt (SS)	20	
5/16" Kep Nut (SS)	20	
7/16" SS Washer	16	
7/16" x 5-1/2" Machine Bolt	8	
7/16" Hex Nut (SS)	8	
3/8" x 1" Carriage Bolt (SS)	4	
	$\overline{}$	

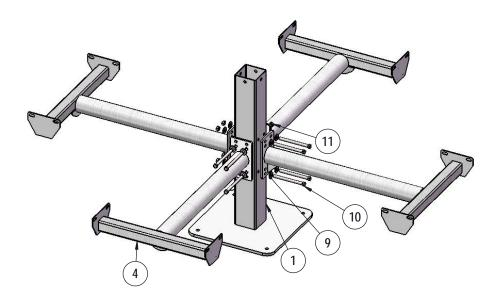
4

4





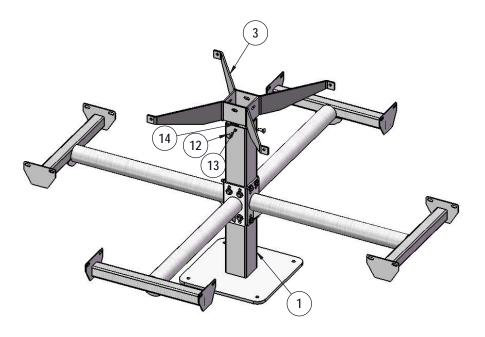
1/24/2020 Page 5 of 10



Attach the Arms to the Post using specified hardware.



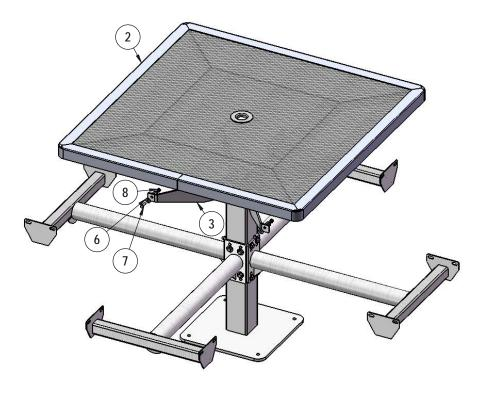
1/24/2020 Page 6 of 10



Attach the H-Bracket to the Post using specified hardware.



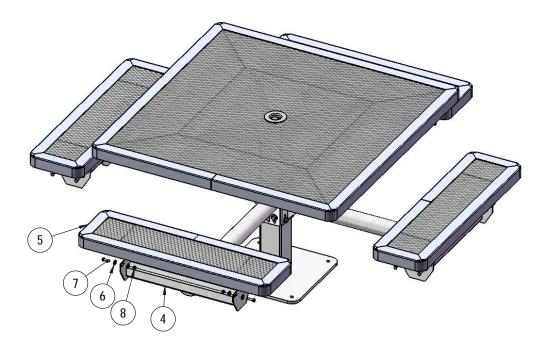
1/24/2020 Page 7 of 10



Attach the 46" Square Top to the H-Bracket using specified hardware.



1/24/2020 Page 8 of 10

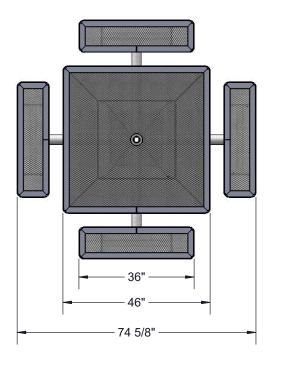


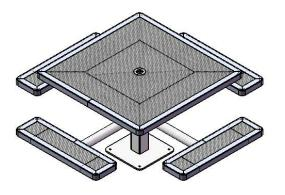
Attach the Seats to the Arms as shown using specified hardware.

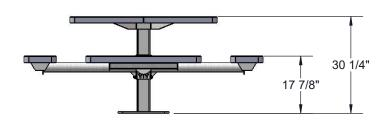


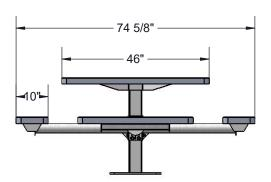
1/24/2020 Page 9 of 10

#### **OVERALL DIMENSIONS**











1/24/2020 Page 10 of 10