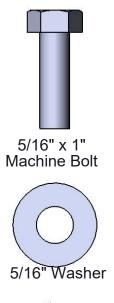


HARDWARE

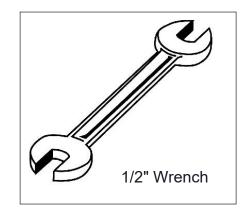


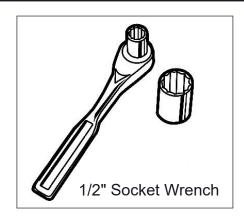


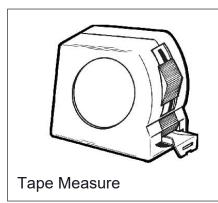


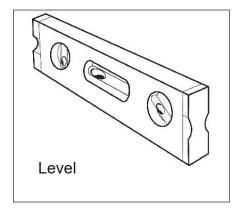
1/24/2020

TOOLS REQUIRED











T46WEB-3SADA 46" INGROUND ACCESSIBLE TABLE WITH 3 SEATS

Top & Seats: 2" x 2" x 1/8" angle frame. 3/4" #9 steel expanded metal. 7 gauge x 1-1/2" flat bar center support and mounting bracket understructure. Top is additionally supported to the corners with 7 gauge x 1-1/2" flat bar. Electrically MIG welded.

Coating: Oven fused functionalized polyethylene copolymer-based thermoplastic. Fluidized bed coating application with superior mechanical performance, impact resistance and UV-stability.

Frame: 2-3/8" O.D. x 13 gauge pre-galvanized structural steel tubing. Brace attachment points are 1-1/2"x2"x3/16" steel flat bar. Cross braces 1" O.D. x 16 gauge pre-galvanized structural steel tubing. Top is attached with 7 gauge 2"x2" die formed angle. Seat mounting points are 7 gauge x 1-1/2" die stamped steel flat bar. Legs are bent over a mandrel through the bend radius producing a wrinkle free bend. Holes are predrilled in legs for optional surface mounting. All electrically MIG welded.

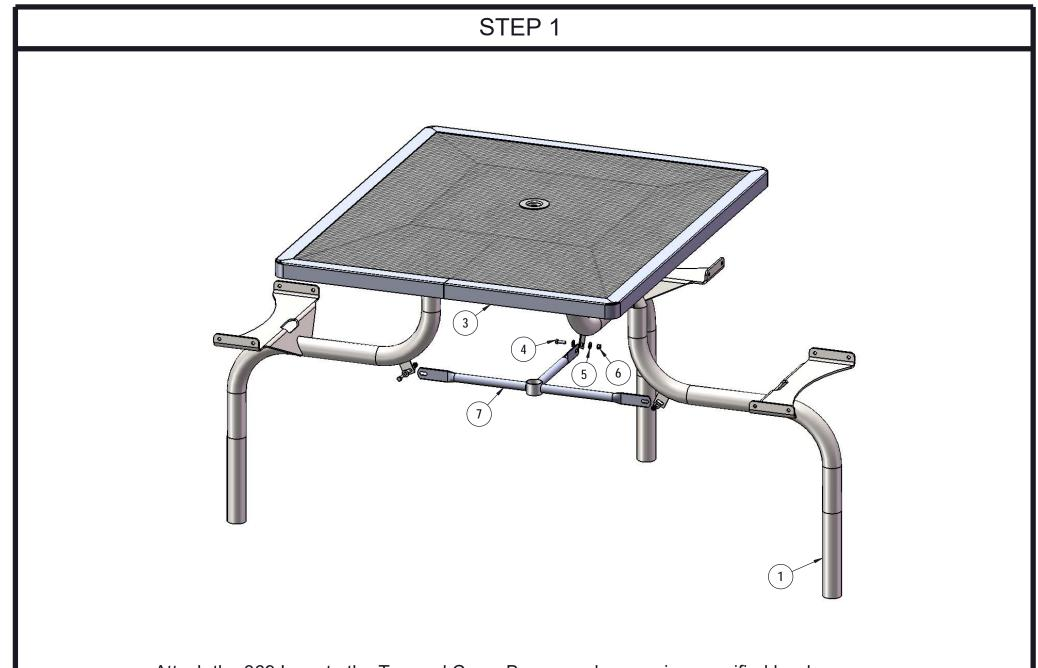
Frame Coating: Electrostatic powder coated application oven cured.

Hardware: All stainless steel hardware fasteners.

Dimensions: Top is 46" x 55" x 30" high from ground. Overall height is 41". Seats are 10" wide x 36" long x 18" high from ground. Outside to outside dimensions of 3 seat table is 77-1/2" x 70-3/4".



				COMPONENTS
ITEM NO.	PartNo	DESCRIPTION	Qty.	
1	P-V369S	V369S Leg	3	
1 2	P-V369S RC36-S	V369S Leg 3' long x 10" wide regal expanded seat	3	
1 2 3	P-V369S RC36-S RC46H-T	V369S Leg 3' long x 10" wide regal expanded seat 46" x 57" ADA square regal expanded top	3 3 1	
1 2 3 4	P-V369S RC36-S RC46H-T 33-05-0029	V369S Leg 3' long x 10" wide regal expanded seat 46" x 57" ADA square regal expanded top 5/16" x 1" Machine Bolt (SS)	3 3 1 21	
1 2 3	P-V369S RC36-S RC46H-T	V369S Leg 3' long x 10" wide regal expanded seat 46" x 57" ADA square regal expanded top	3 3 1	

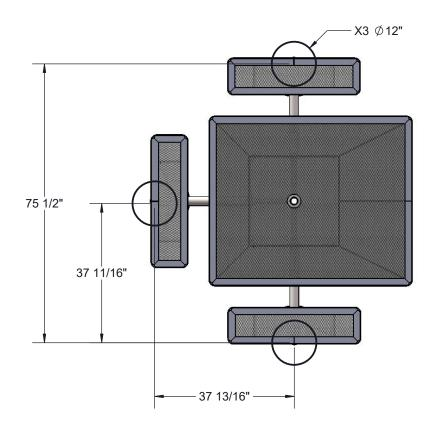


Attach the 369 Legs to the Top and Cross Brace as shown using specified hardware.

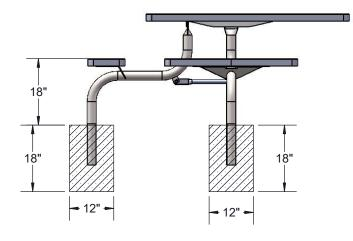




FOOTINGS



Estimated Required Concrete: 10 - 50lb Bags of Concrete Mix





1/24/2020

OVERALL DIMENSIONS

