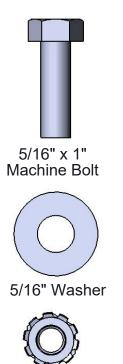


BY SUPERIOR RECREATIONAL PRODUCTS



Model #

HARDWARE



5/16" Kep Nut

SUPERIOR[®] RECREATIONAL PRODUCTS

PRODUCT SPECIFICATIONS

T46WEBRACSS 46" INGROUND TABLE WITH 4 SEATS

Top & Seats: 11 gauge die formed angle frame 1"x1-7/8" with 3" radius corners. 3/4" #9 steel expanded metal. 7 gauge x 1-1/2" flat bar center support and mounting bracket understructure. Top is additionally supported to the corners with 7 gauge x 1-1/2" flat bar. Electrically MIG welded.

Coating: Oven fused functionalized polyethylene copolymer-based thermoplastic. Fluidized bed coating application with superior mechanical performance, impact resistance and UV-stability.

Frame: 2-3/8" O.D. x 13 gauge pre-galvanized structural steel tubing. Brace attachment points are 1-1/2"x2"x3/16" steel flat bar. Cross braces 1" O.D. x 16 gauge pre-galvanized structural steel tubing. Top is attached with 7 gauge 2"x2" die formed angle. Seat mounting points are 7 gauge x 1-1/2" die stamped steel flat bar. Legs are bent over a mandrel through the bend radius producing a wrinkle free bend. Holes are predrilled in legs for optional surface mounting. All electrically MIG welded.

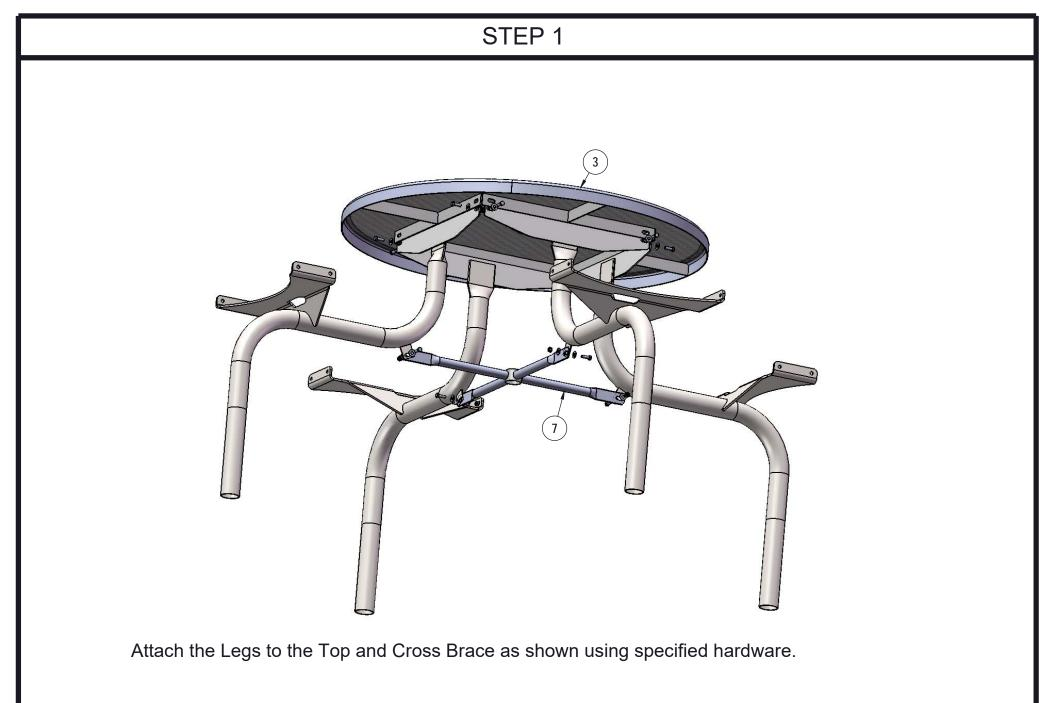
Frame Coating: Electrostatic powder coated application oven cured.

Hardware: All stainless steel hardware fasteners.

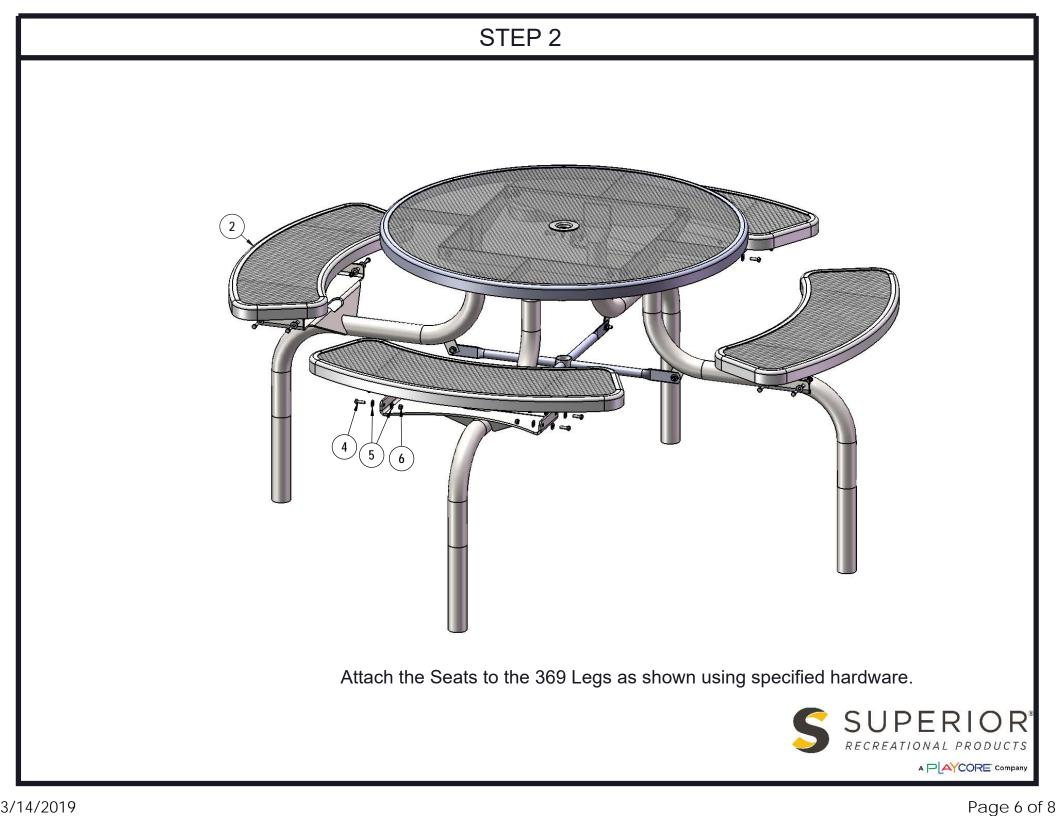
Dimensions: Top is 46" round x 30" high. Seats are 12" wide x 36" long x 18" high. Outside to outside dimensions of 4 seat table is 85" round.



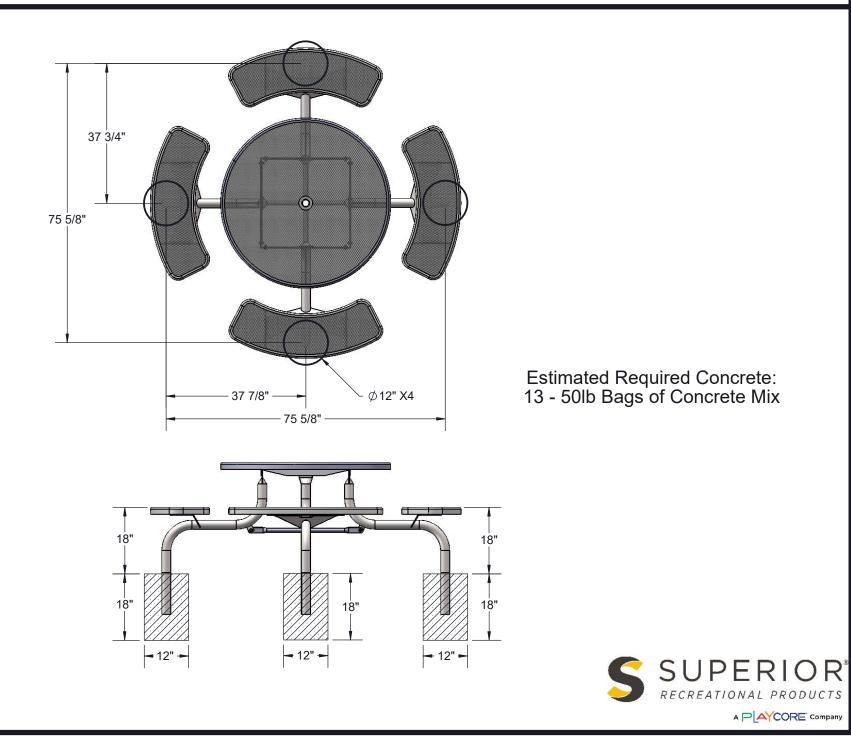
	COMPONENTS					
1 P-V369S V369S Leg 4 2 T-V36RD-S 3' Expanded Round Seat 4 3 T-V46RD-T 46" Round Expanded Top 1 4 33-05-0029 5/16" x 1" Machine Bolt (SS) 28 5 33-02-0007 5/16" SS Washer 56 6 33-03-0012 5/16" Kep Nut (SS) 28						
2 T-V36RD-S 3' Expanded Round Seat 4 3 T-V46RD-T 46" Round Expanded Top 1 4 33-05-0029 5/16" x 1" Machine Bolt (SS) 28 5 33-02-0007 5/16" SS Washer 56 6 33-03-0012 5/16" Kep Nut (SS) 28						
3 T-V46RD-T 46" Round Expanded Top 1 4 33-05-0029 5/16" x 1" Machine Bolt (SS) 28 5 33-02-0007 5/16" SS Washer 56 6 33-03-0012 5/16" Kep Nut (SS) 28						
4 33-05-0029 5/16" x 1" Machine Bolt (SS) 28 5 33-02-0007 5/16" SS Washer 56 6 33-03-0012 5/16" Kep Nut (SS) 28						
5 33-02-0007 5/16" SS Washer 56 6 33-03-0012 5/16" Kep Nut (SS) 28	3				4	
					SUPERIOR	
7 P-01-04-0122 358 Crossbrace w/ Umbrella Tube 1						
	7	P-01-04-0122	358 Crossbrace w/ Umbrella Tube	1		







FOOTINGS



OVERALL DIMENSIONS

