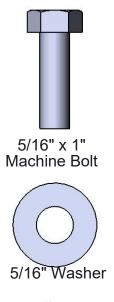


## HARDWARE




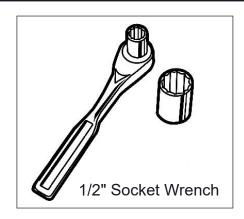


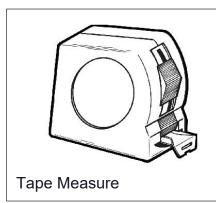


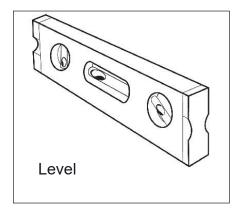
2/24/2020

### **TOOLS REQUIRED**











### **PRODUCT SPECIFICATIONS**

#### T46WEBS 46" INGROUND TABLE WITH 4 SEATS

Top & Seats: 2" x 2" x 1/8" angle frame. 3/4" #9 steel expanded metal. 7 gauge x 1-1/2" flat bar center support and mounting bracket understructure. Top is additionally supported to the corners with 7 gauge x 1-1/2" flat bar. Electrically MIG welded.

Coating: Oven fused functionalized polyethylene copolymer-based thermoplastic. Fluidized bed coating application with superior mechanical performance, impact resistance and UV-stability.

Frame: 2-3/8" O.D. x 13 gauge pre-galvanized structural steel tubing. Brace attachment points are 1-1/2"x2"x3/16" steel flat bar. Cross braces 1" O.D. x 16 gauge pre-galvanized structural steel tubing. Top is attached with 7 gauge 2"x2" die formed angle. Seat mounting points are 7 gauge x 1-1/2" die stamped steel flat bar. Legs are bent over a mandrel through the bend radius producing a wrinkle free bend. Holes are predrilled in legs for optional surface mounting. All electrically MIG welded.

Frame Coating: Electrostatic powder coated application oven cured.

Hardware: All stainless steel hardware fasteners.

Dimensions: Top is 46" x 46" x 30" high from ground. Overall height is 41". Seats are 10" wide x 36" long x 18" high from ground. Outside to outside dimensions of 4 seat table is 77-1/2" x 77-1/2".

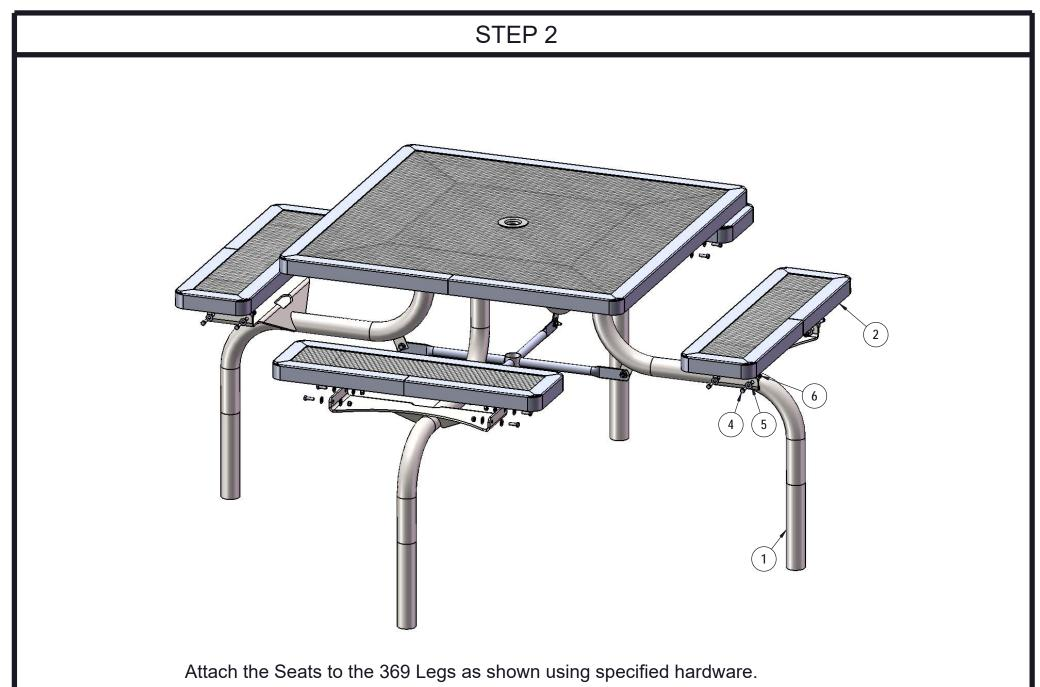


# COMPONENTS

ITEM NO.	PartNo P-V369S	DESCRIPTION	Qty.	
2	RC36-S	V369S Leg 3' long x 10" wide regal expanded seat	4	
3	RC36-3 RC46-T	46" square regal expanded top	4	
			_	
4	33-05-0029	5/16" x 1" Machine Bolt (SS)	28	Superior
5	33-02-0007	5/16" SS Washer	56	RECREATIONAL PRODUCTS
6 7	33-03-0012 P-01-04-0122	5/16" Kep Nut (SS) 358 Crossbrace w/ Umbrella Tube	28	

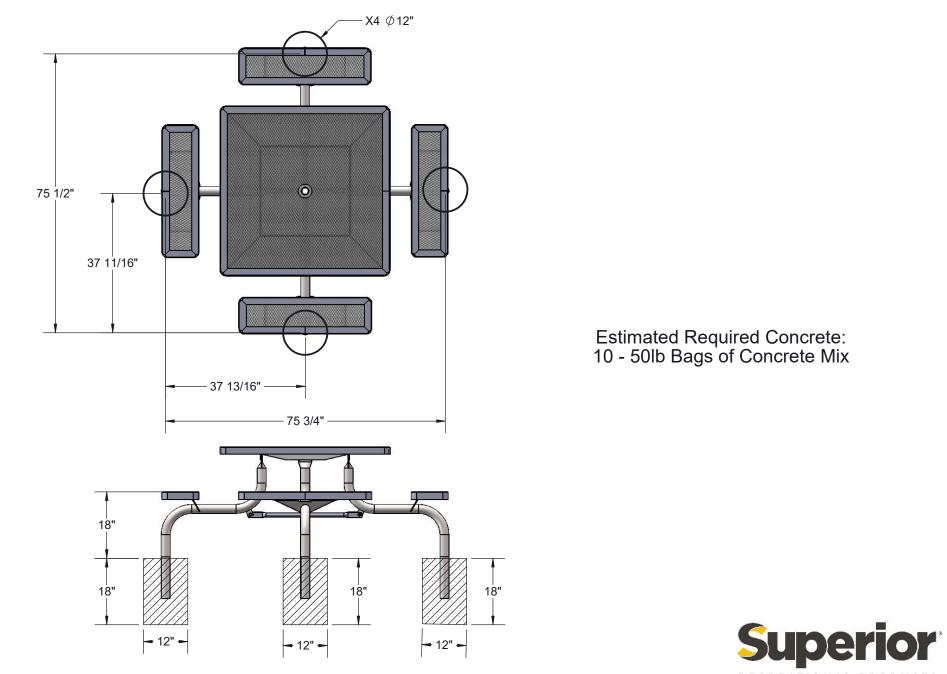








## FOOTINGS



RECREATIONAL PRODUCTS

## **OVERALL DIMENSIONS**

