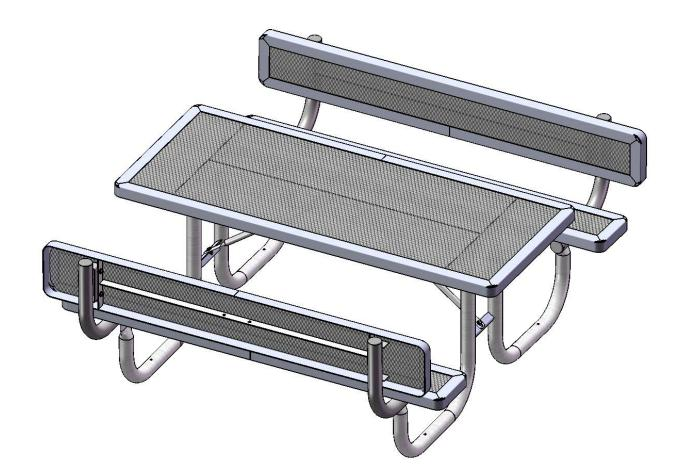
Superior: Amenities -




Model # T6RCWB

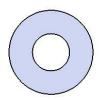


1/16/2020

HARDWARE



5/16" x 1" Machine Bolt



5/16" Washer



5/16" Washer



1/16/2020

PRODUCT SPECIFICATIONS

T6RCWB PORTABLE PICNIC TABLE WITH SEAT BACKS WALK THROUGH DESIGN

Seat & Back: 2" x 2" x 1/8" formed angle frame with 1-1/2" radius corners. 3/4" #9 steel expanded metal. 7 gauge x 1-1/2" flat bar center support and mounting bracket understructure. Electrically MIG welded.

Coating: Oven fused functionalized polyethylene copolymer-based thermoplastic. Fluidized bed coating application with superior mechanical performance, impact resistance and UV-stability.

Frame: 2-3/8" O.D. x 12 gauge pre-galvanized structural steel tubing. Cross braces 1" O.D. x 16 gauge pre-galvanized structural steel tubing. Brace attachment points 1-1/2"x1-1/2"x3/16" steel angle. Seat and top mounting points 7 gauge x 1-1/2" die stamped steel flat bar. Legs are bent over a mandrel through the bend radius producing a wrinkle free bend. Holes are predrilled in legs for optional surface mounting. All electrically MIG welded.

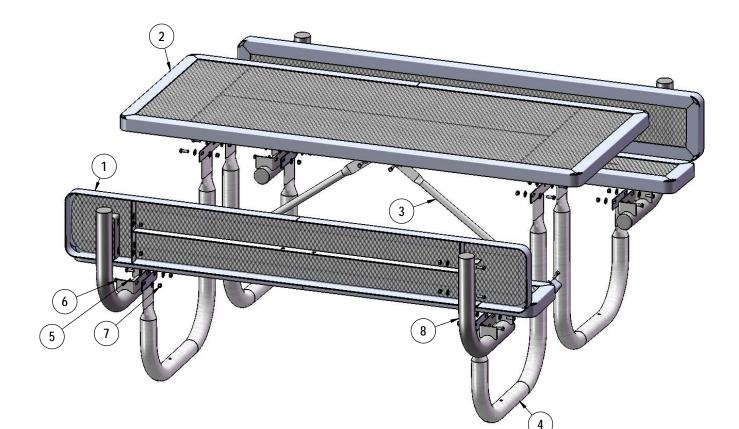
Frame Coating: Electrostatic powder coated application oven cured.

Hardware: All stainless steel hardware fasteners.

Dimensions: 6' portable pincinc table walk-through design. Top is 30" wide x 72" long x 30-13/16" high. Seats are 10" wide x 72" long x 18-13/16" high. Outisde to outside dimensions are 84-3/16" x 72" x 32-3/8".



COMPONENTS



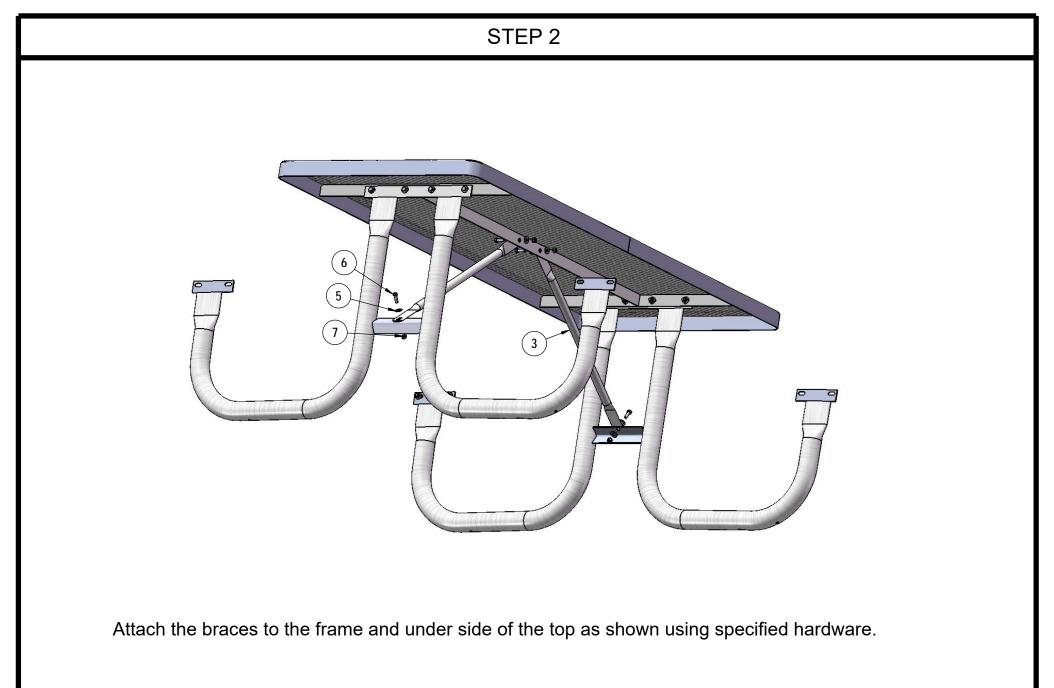
ITEM NO.	PartNo	DESCRIPTION	QTY
1	RC72-S	6' long x 10" wide regal expanded seat	4
2	RC72-T	6' regal expanded top	1
3	P-01-04-0125	29 7/8" Brace	2
4	P-V238	238 Vinyl Frame	2
5	33-02-0007	5/16" SS Washer	56
6	33-05-0029	5/16" x 1" Machine Bolt (SS)	28
7	33-03-0012	5/16" Kep Nut (SS)	28
8	01-04-0671	238 table with back seat arm	4



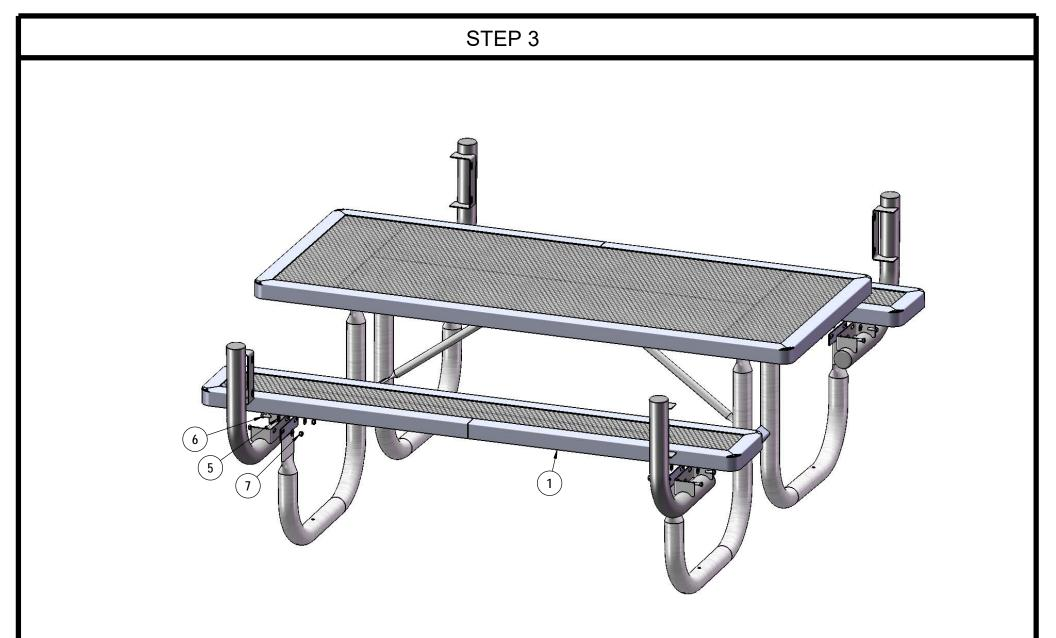
1/16/2020





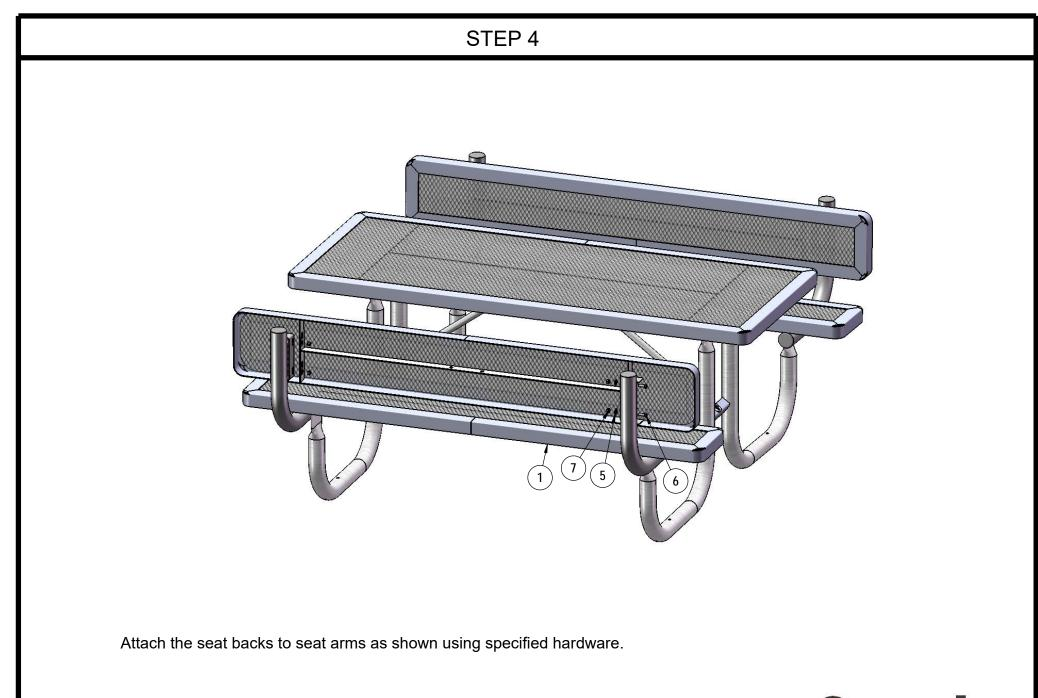






Attach the seats and seat arms to the frame as shown using specified hardware.







OVERALL DIMENSIONS

