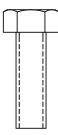


3/6/2019 Page 1 of 8

## **HARDWARE**



5/16" X 1" Machine Bolt



5/16" Washer



5/16" Kep Nut



3/6/2019 Page 2 of 8

#### PRODUCT SPECIFICATIONS

# T6ROLL4-4S 6' INGROUND PICNIC TABLE WALK-THROUGH DESIGN

Top & Seats: End plates are fabricated out of 7 gauge x 3" with a 3" diameter corners. 3/4" #9 steel expanded metal. 7 gauge x 1-1/2" flat bar center support and mounting bracket understructure. 5/8" rod to finish off expanded edge. Electrically MIG welded.

Coating: Oven fused functionalized polyethylene copolymer-based thermoplastic. Fluidized bed coating application with superior mechanical performance, impact resistance and UV-stability.

Frame: 4 x 4 x 11 gauge structural steel square tubing. Legs are capped with a 4 x 4 x 3/16" steel flat bar. Seat and top mounting points 7 gauge x 1-1/2" die stamped steel flat bar. All electrically MIG welded.

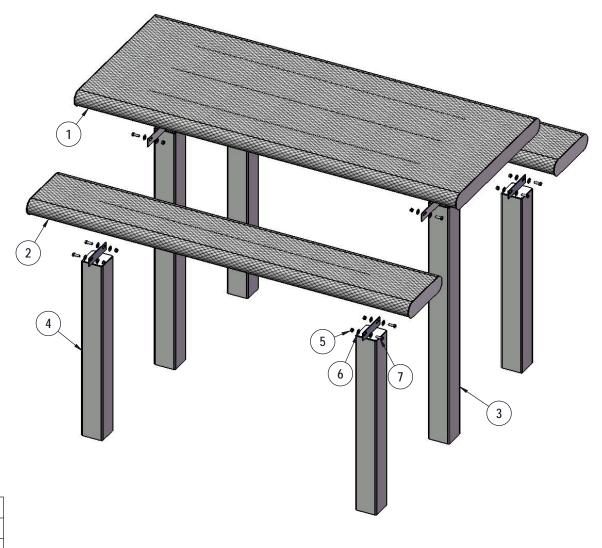
Frame Coating: Electrostatic powder coated application oven cured.

Hardware: All stainless steel hardware fasteners.

Dimensions: 6' permanent picnic table walk-through design. Top is 30-1/8" wide x 72-1/8" long and is 30" high. Seats are 12-1/8" wide x 72-1/8" long and 18" high. Outside to outside dimension is 64" x 72-1/8".



# COMPONENTS

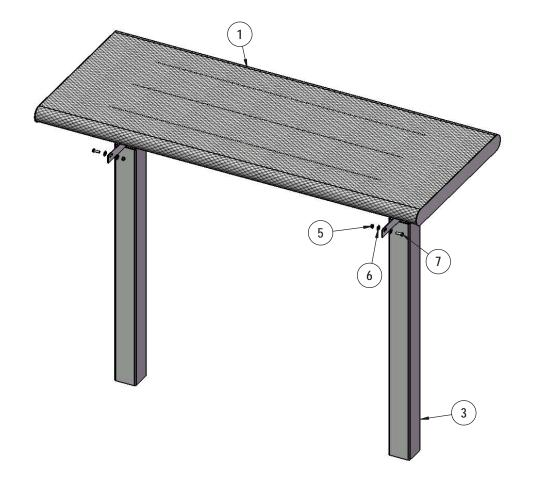


ITEM NO.	PartNo	DESCRIPTION	QTY
1	VR72-T	6' Vinyl Rolled Top	1
2	VR72-S	6' Vinyl Rolled Seat	2
3	P-V349S-T	Vinyl S top leg	2
4	P-V349S-S	Vinyl S Seat leg	4
5	33-03-0012	5/16" Kep Nut (SS)	16
6	33-02-0007	5/16" SS Washer	32
7	33-05-0029	5/16" x 1" Machine Bolt (SS)	16

SUPERIOR®
RECREATIONAL PRODUCTS
APACORE Company

3/6/2019 Page 4 of 8

### STEP 1



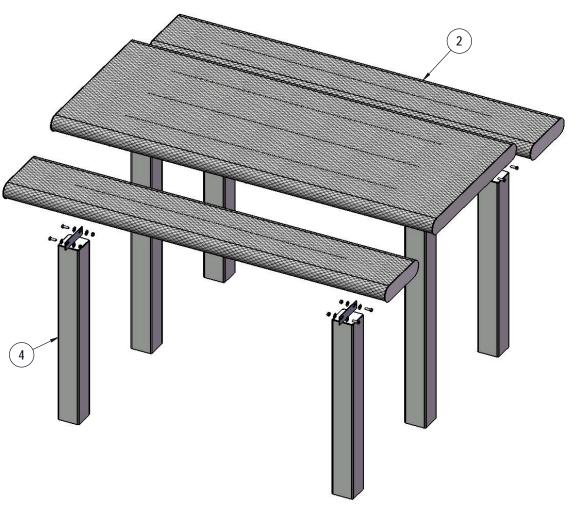
Attach the 6' Top to the Top Legs using specified hardware.



3/6/2019 Page 5 of 8

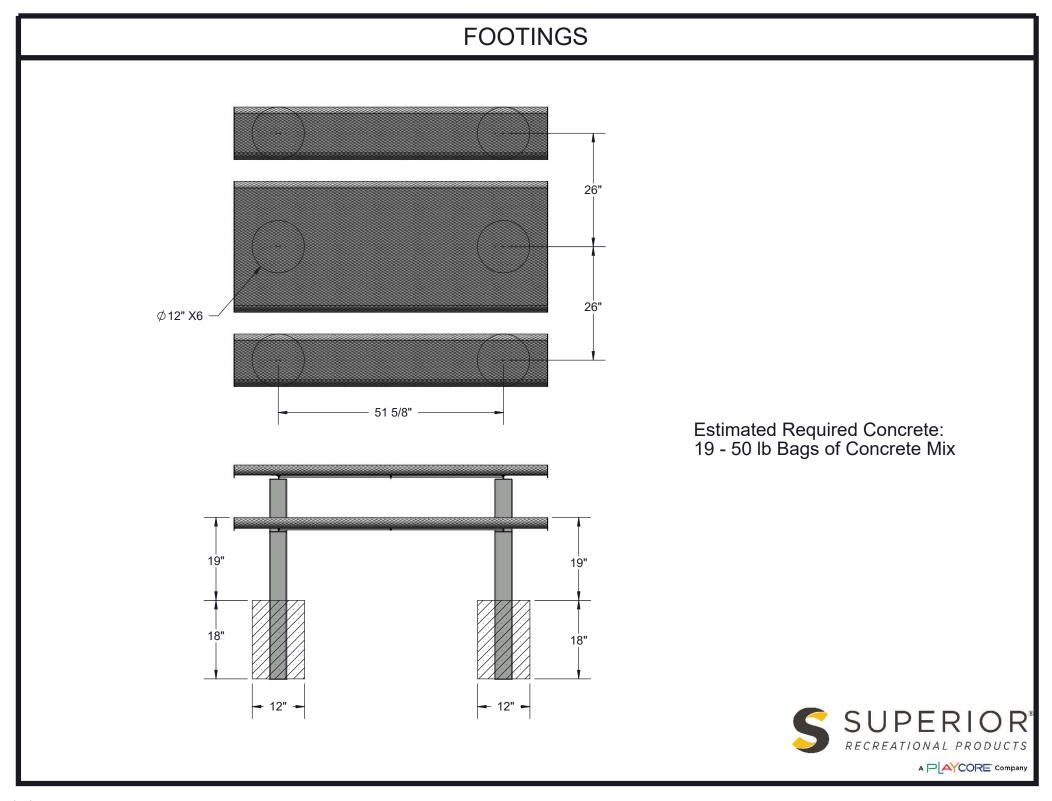
### STEP 2

Attach the 6' Seats to the Seat Legs using specified hardware.

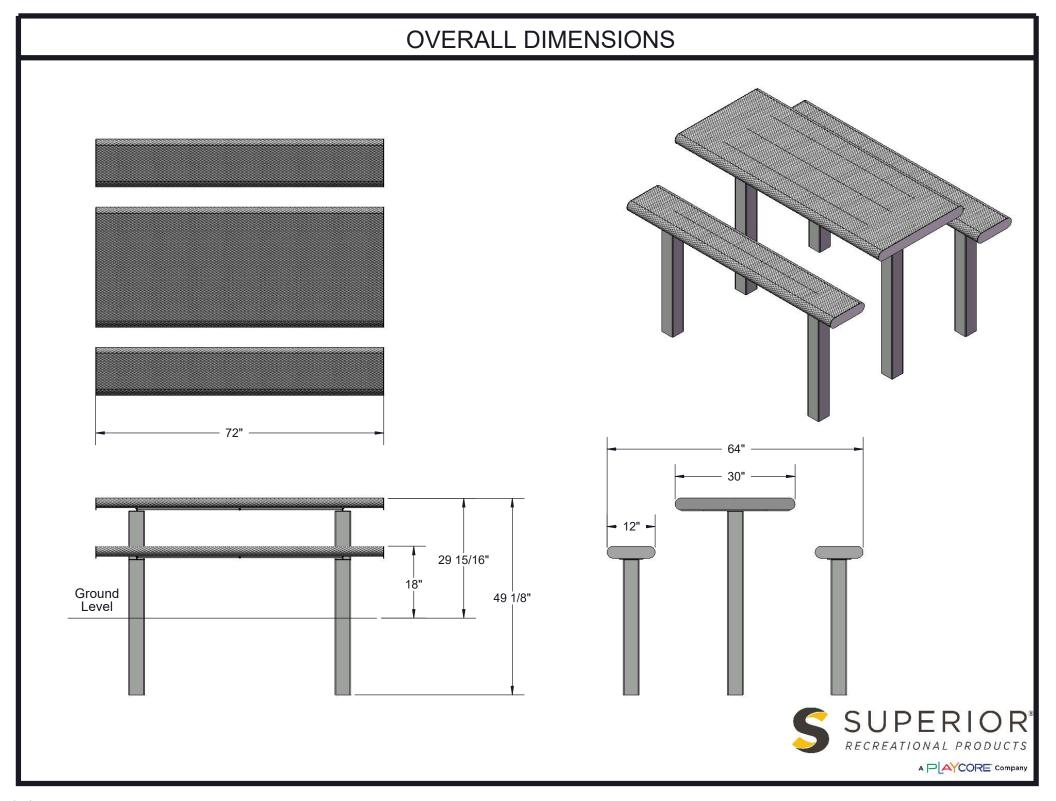




A PLAYCORE Company



3/6/2019 Page 7 of 8



3/6/2019 Page 8 of 8