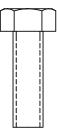
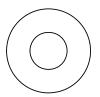


3/6/2020 Page 1 of 8

## HARDWARE



5/16" X 1" Machine Bolt



5/16" Washer



5/16" Kep Nut



## PRODUCT SPECIFICATIONS

## T8PERF4-4S T8PERFDBLPEDS 8' ACCESSIBLE INGROUND PICNIC TABLE WALK-THROUGH DESIGN

Top & Seats: 1" radius edge, fabricated from 14 gauge sheet steel. Holes are precision punched at 5/8" diameter. 7 gauge x 1-1/2" flat bar center support and mounting bracket understructure. Electrically MIG welded.

Coating: Oven fused functionalized polyethylene copolymer-based thermoplastic. Fluidized bed coating application with superior mechanical performance, impact resistance and UV-stability.

Frame: 4 x 4 x 11 gauge structural steel square tubing. Legs are capped with a 4 x 4 x 3/16" steel flat bar. Surface mount plates are fabricated from a 1/4" flat plate. Seat and top mounting points 7 gauge x 1-1/2" die stamped steel flat bar. All electrically MIG welded.

Frame Coating: Electrostatic powder coated application oven cured.

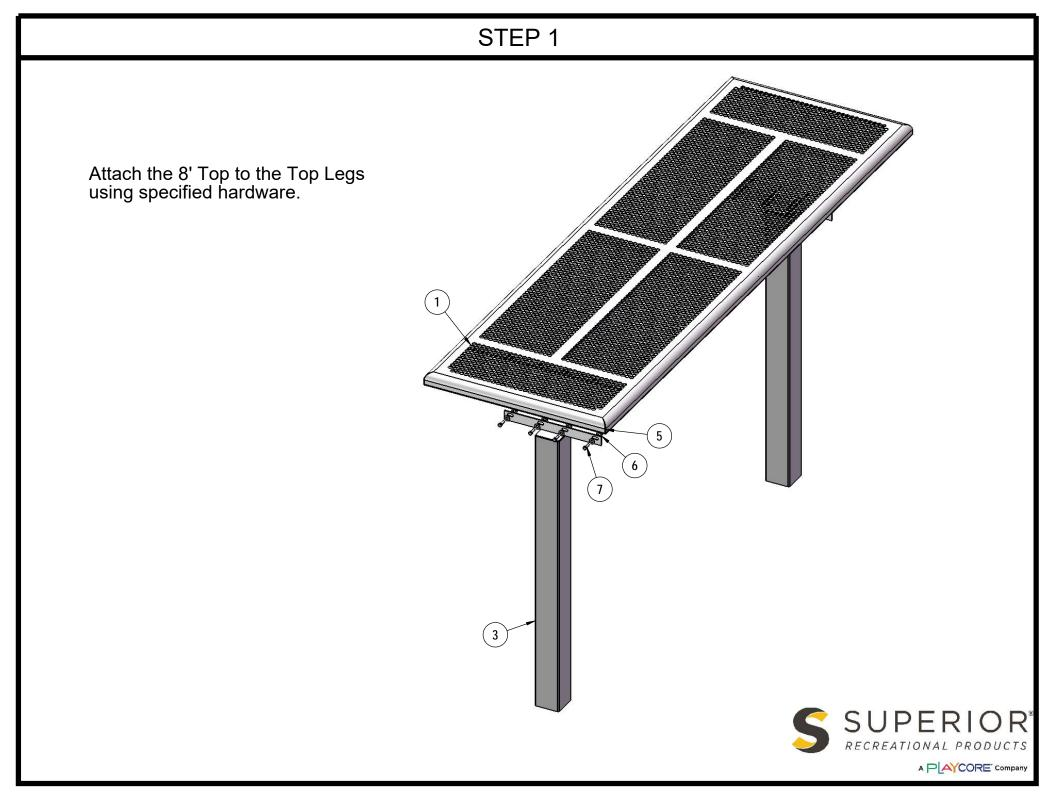
Hardware: All stainless steel hardware fasteners.

Dimensions: 8' permanent picnic table walk-through design. Top is 30-1/8" wide x 96-1/8" long and is 30" high. Seats are 12-1/8" wide x 96-1/8" long and 18" high. Outside to outside dimension is 64" x 96-1/8".

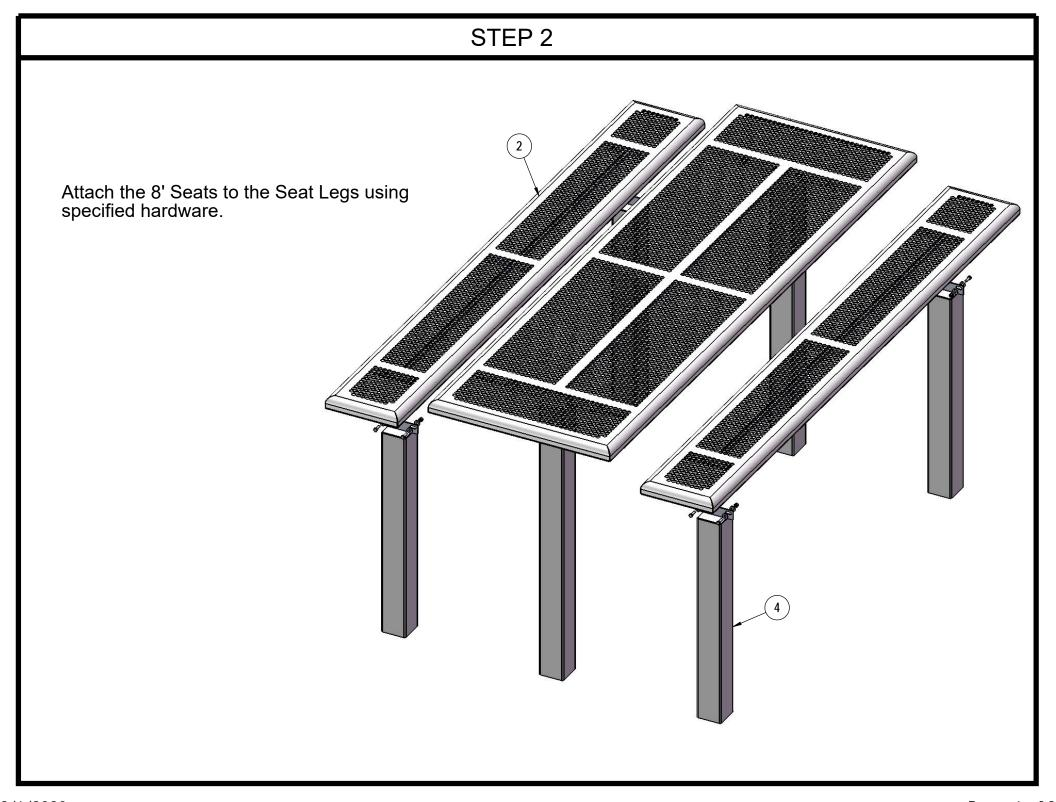


## **COMPONENTS DESCRIPTION** ITEM NO. PartNo QTY T-PR96-T 8' Punched Rolled Top T-PR96-S 8' Punched Rolled Seat 2 3 P-V349S-T Vinyl S top leg 2 P-V349S-S Vinyl S Seat leg 4 4 SUPERIOR\* RECREATIONAL PRODUCTS 5 33-03-0012 5/16" Kep Nut (SS) 16 33-02-0007 5/16" SS Washer 32 6 A PLAYCORE Company 16 33-05-0029 5/16" x 1" Machine Bolt (SS)

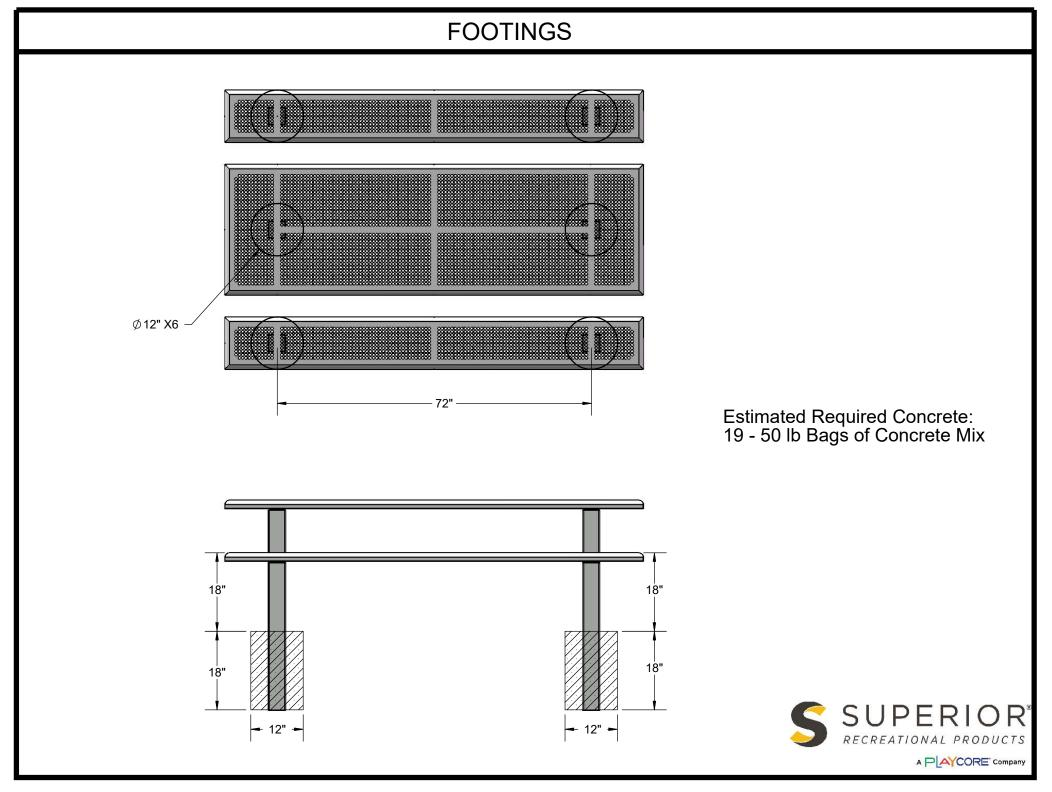
3/6/2020 Page 4 of 8



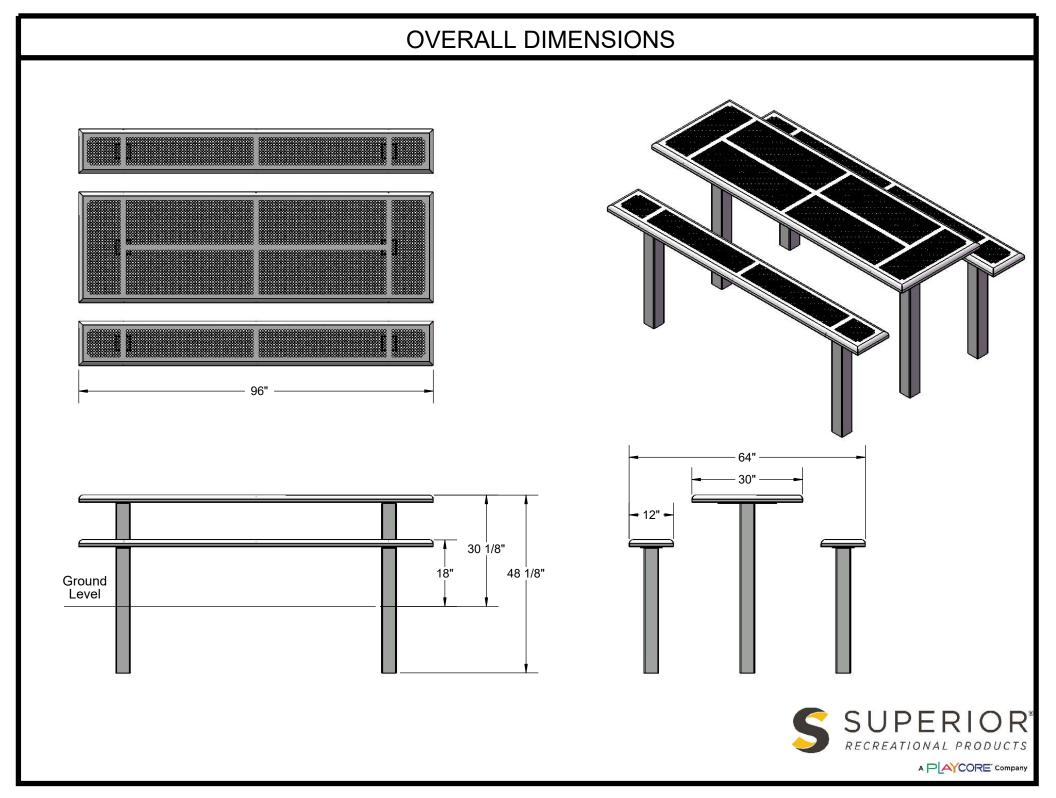
3/6/2020 Page 5 of 8



3/6/2020 Page 6 of 8



3/6/2020 Page 7 of 8



3/6/2020 Page 8 of 8