

3/6/2019 Page 1 of 7

HARDWARE



5/16" X 1" Machine Bolt



5/16" Washer



5/16" Kep Nut



PRODUCT SPECIFICATIONS

T8PERF4-4SM 8' SURFACE MOUNT PICNIC TABLE WALK-THROUGH DESIGN

Top & Seats: 1" radius edge, fabricated from 14 gauge sheet steel. Holes are precision punched at 5/8" diameter. 7 gauge x 1-1/2" flat bar center support and mounting bracket understructure. Electrically MIG welded.

Coating: Oven fused functionalized polyethylene copolymer-based thermoplastic. Fluidized bed coating application with superior mechanical performance, impact resistance and UV-stability.

Frame: 4 x 4 x 11 gauge structural steel square tubing. Legs are capped with a 4 x 4 x 3/16" steel flat bar. Surface mount plates are fabricated from a 1/4" flat plate. Seat and top mounting points 7 gauge x 1-1/2" die stamped steel flat bar. All electrically MIG welded.

Frame Coating: Electrostatic powder coated application oven cured.

Hardware: All stainless steel hardware fasteners.

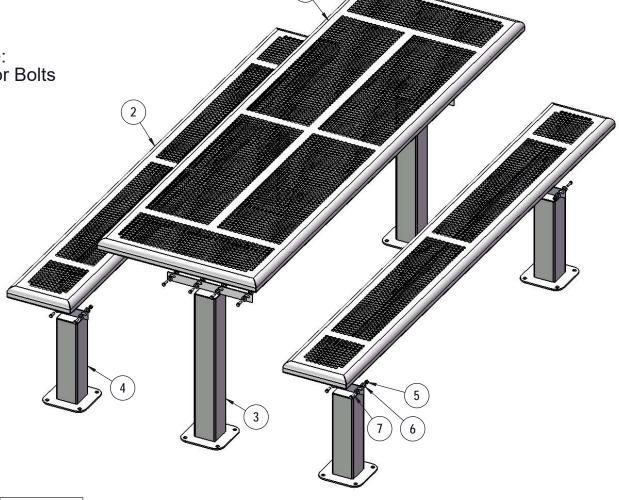
Dimensions: 8' surface mount picnic table walk-through design. Top is 30-1/8" wide x 96-1/8" long and is 30" high. Seats are 12-1/8" wide x 96-1/8" long and 18" high. Outside to outside dimension is 64" x 96-1/8".



3/6/2019 Page 3 of 7

COMPONENTS





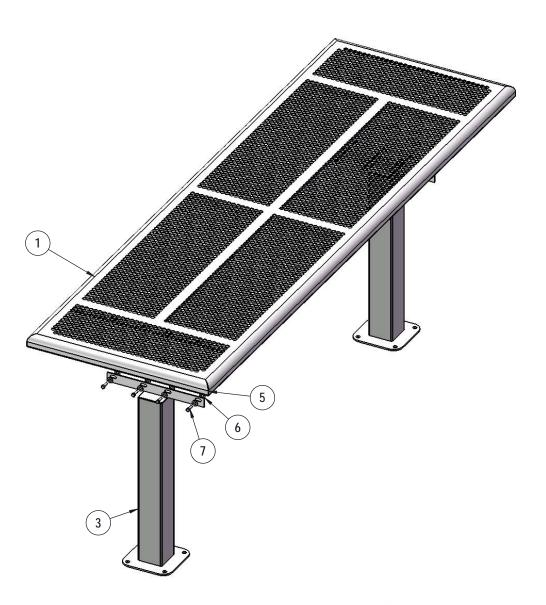
ITEM NO.	PartNo	DESCRIPTION	QTY
1	T-PR96-T	8' Punched Rolled Top	1
2	T-PR96-S	8' Punched Rolled Seat	2
3	P-V349SM-T	Vinyl SM top leg	2
4	P-V349SM-S	Vinyl SM seat leg	4
5	33-03-0012	5/16" Kep Nut (SS)	16
6	33-02-0007	5/16" SS Washer	32
7	33-05-0029	5/16" x 1" Machine Bolt (SS)	16



3/6/2019 Page 4 of 7

STEP 1

Attach the 8' Top to the Top Legs using specified hardware.

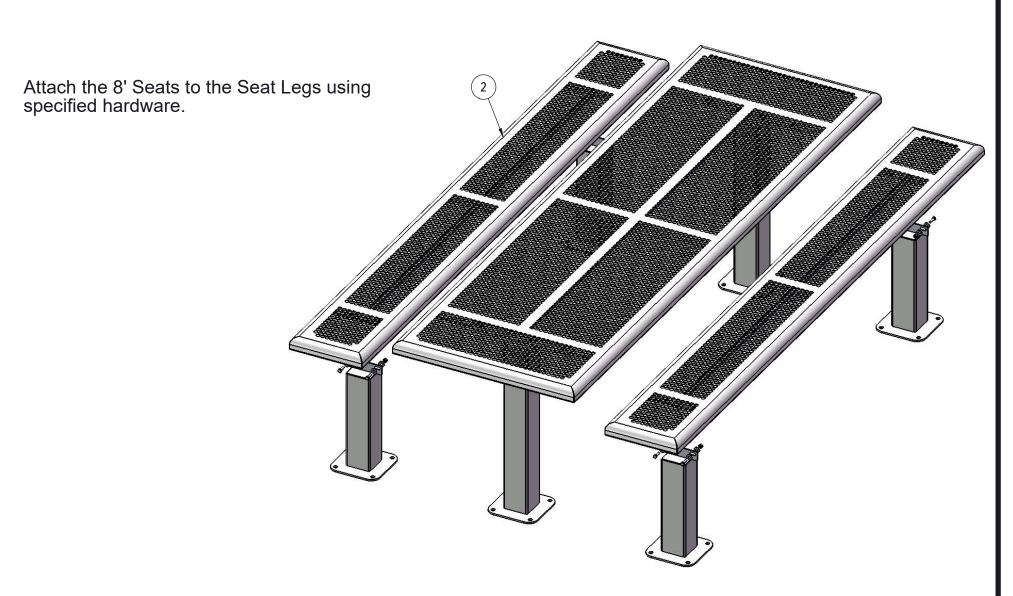






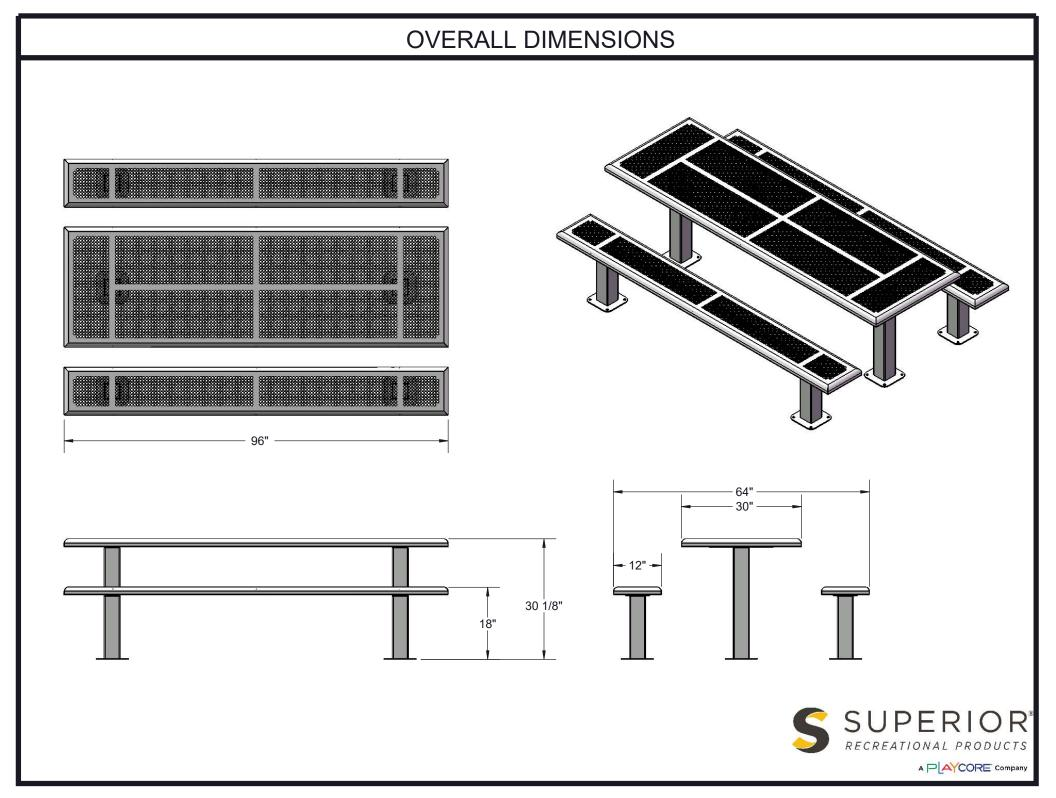
3/6/2019 Page 5 of 7

STEP 2





A PLAYCORE Company



3/6/2019 Page 7 of 7