

3/5/2019 Page 1 of 8

# **HARDWARE**



5/16" X 1" Machine Bolt



5/16" Washer



5/16" Kep Nut



3/5/2019 Page 2 of 8

## PRODUCT SPECIFICATIONS

### T8PERFDBLPEDHDCPS 8' INGROUND PICNIC DESIGN

Top & Seats: Top and seats shall have a 1-1/2" radius edge, fabricated from a 14 ga. steel plate. Holes are precision punched at 5/8" diameter. 7 gauge x 1-1/2" flat bar center support and mounting bracket understructure. Electrically MIG welded.

Coating: Oven fused functionalized polyethylene copolymer-based thermoplastic. Fluidized bed coating application with superior mechanical performance, impact resistance and UV-stability.

Frame: 4 x 4 x 11 gauge structural steel square tubing. Tubing is capped with a 4 x 4 x 3/16" steel flat bar. Arms are supported with 6" x 6" x 1/4" steel flat bar gussets. Seat and top mounting points 7 gauge x 1-1/2" die stamped steel flat bar. All electrically MIG welded.

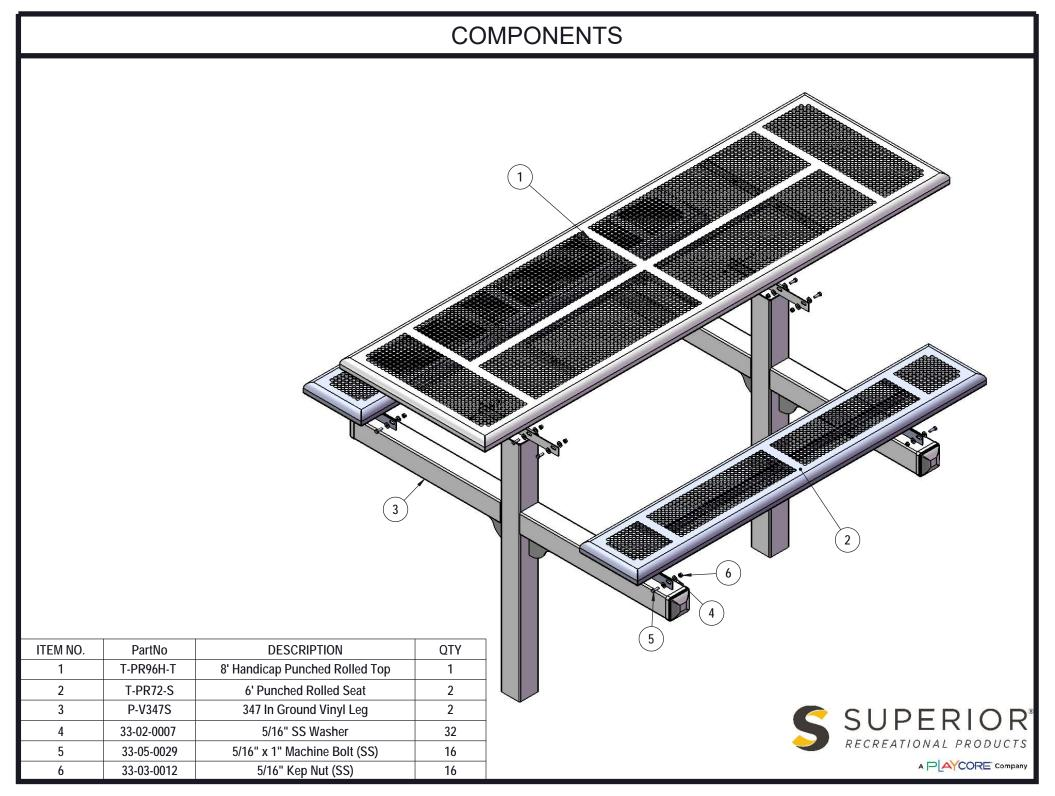
Frame Coating: Electrostatic powder coated application oven cured.

Hardware: All stainless steel hardware fasteners.

Dimensions: 8' accessible permanent picnic table design. Top is 30-1/8" wide x 96-1/8" long and is 30" high. Seats are 12-1/8" wide x 72-1/8" long and 18" high. Outside to outside dimension is 64" x 96-1/8". The table top over hangs the frame 21" on both ends.



3/5/2019 Page 3 of 8



3/5/2019 Page 4 of 8

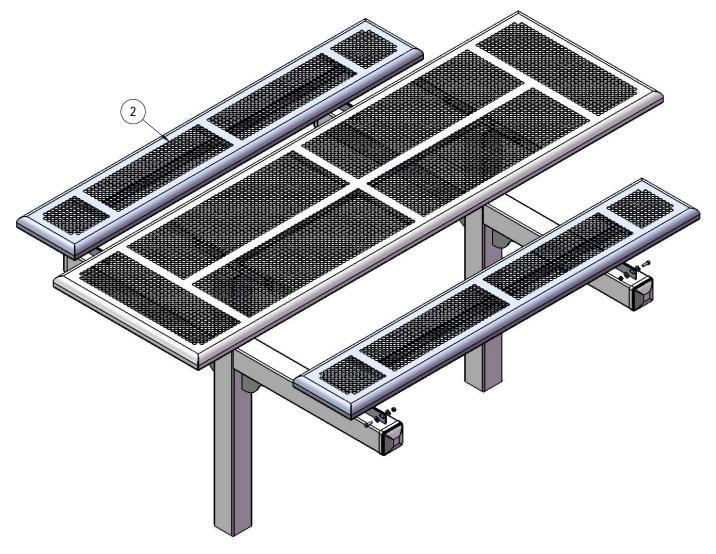
# STEP 1 Attach the 8' Top to theLegs using specified hardware. (3) SUPERIOR\* RECREATIONAL PRODUCTS

3/5/2019 Page 5 of 8

A PLAYCORE Company

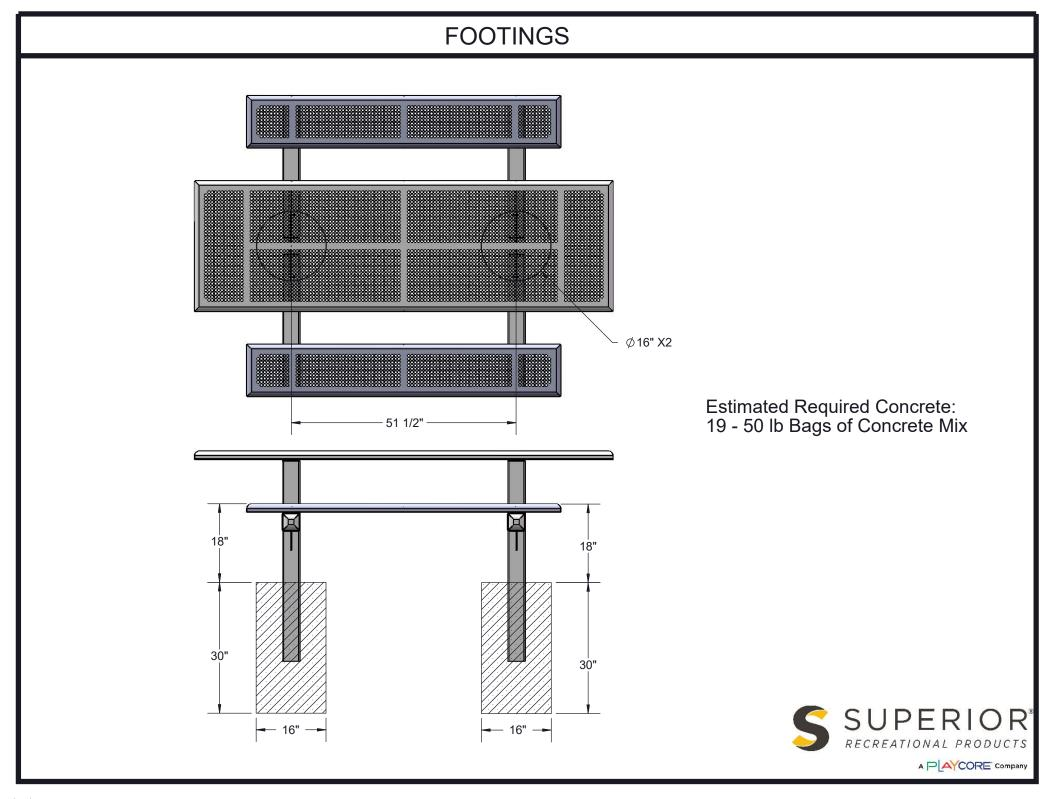
# STEP 2

Attach the 6' Seats to the Legs using specified hardware.

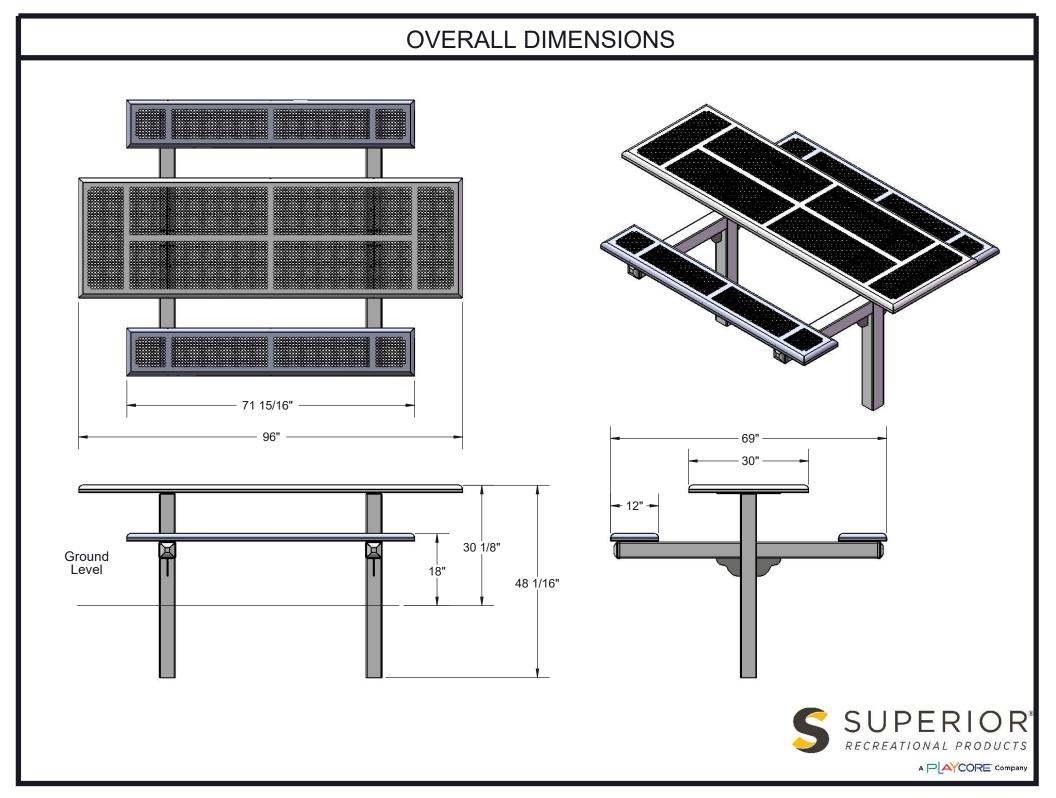




A PLAYCORE Company



3/5/2019 Page 7 of 8



3/5/2019 Page 8 of 8