

1/10/2020 Page 1 of 8

HARDWARE



5/16" x 1" Machine Bolt



5/16" Washer



5/16" Washer



1/10/2020 Page 2 of 8

PRODUCT SPECIFICATIONS

T8RCDBLPEDS RECTANGULAR INGROUND TABLE

Seat & Back: 2" x 2" x 1/8" formed angle frame with 1-1/2" radius corners. 3/4" #9 steel expanded metal. 7 gauge x 1-1/2" flat bar center support and mounting bracket understructure. Electrically MIG welded.

Coating: Oven fused functionalized polyethylene copolymer-based thermoplastic. Fluidized bed coating application with superior mechanical performance, impact resistance and UV-stability.

Frame: 4 x 4 x 11 gauge structural steel square tubing. Tubing is capped with a 4 x 4 x 3/16" steel flat bar. Arms are supported with 6" x 6" x 1/4" steel flat bar gussets. Seat and top mounting points 7 gauge x 1-1/2" die stamped steel flat bar. All electrically MIG welded.

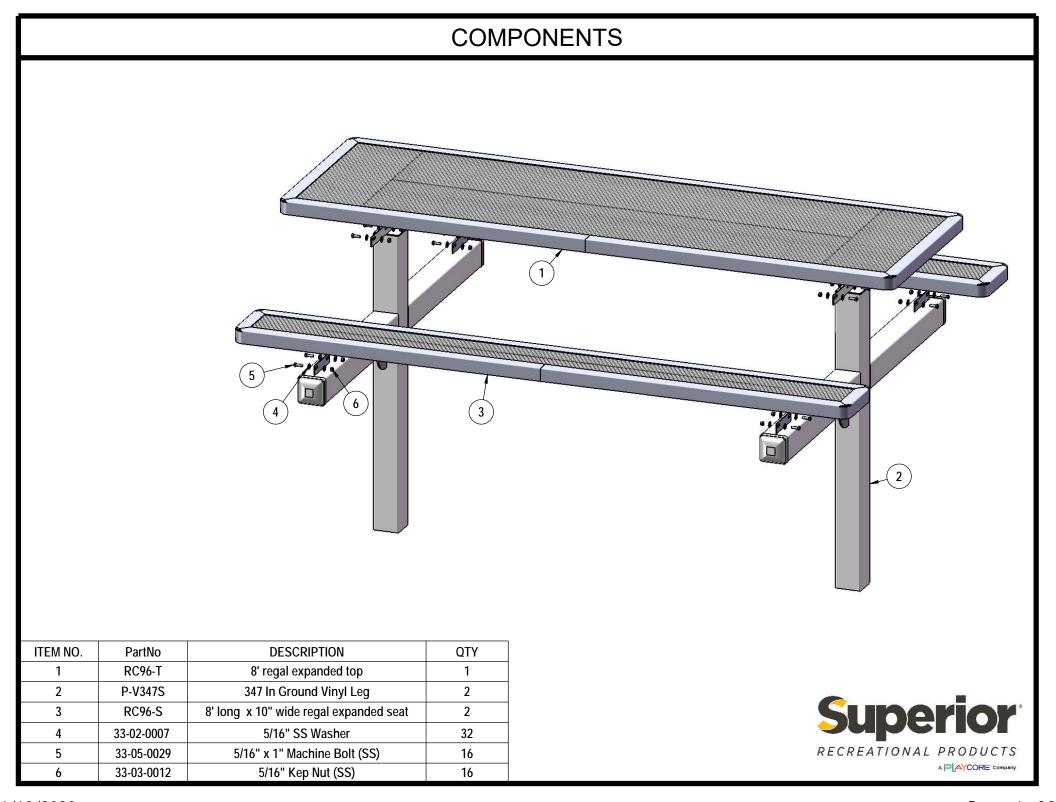
Frame Coating: Electrostatic powder coated application oven cured.

Hardware: All stainless steel hardware fasteners.

Dimensions: Top is 30" wide x 96" long x 30" high. Seats are 10" wide x 96" long x 18-1/8" high. Outisde to outside dimensions are 67" x 96".

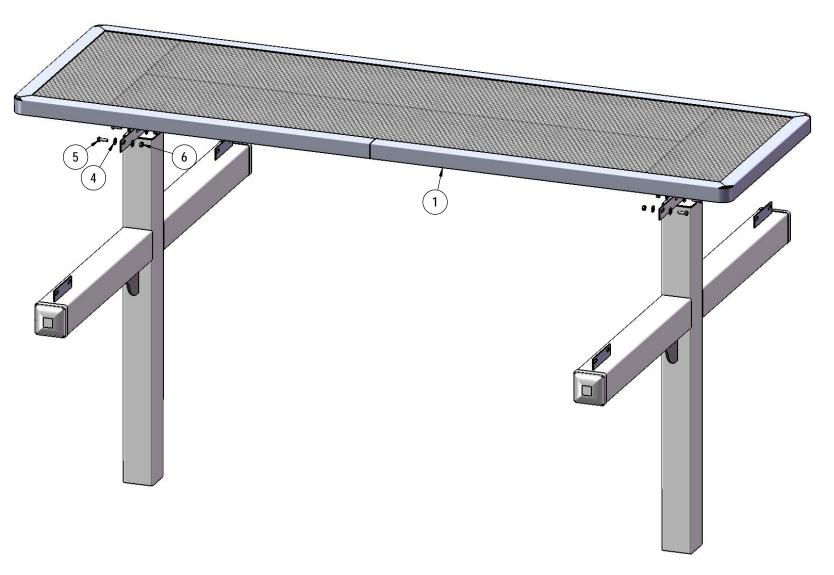


1/10/2020 Page 3 of 8



1/10/2020 Page 4 of 8

STEP 1

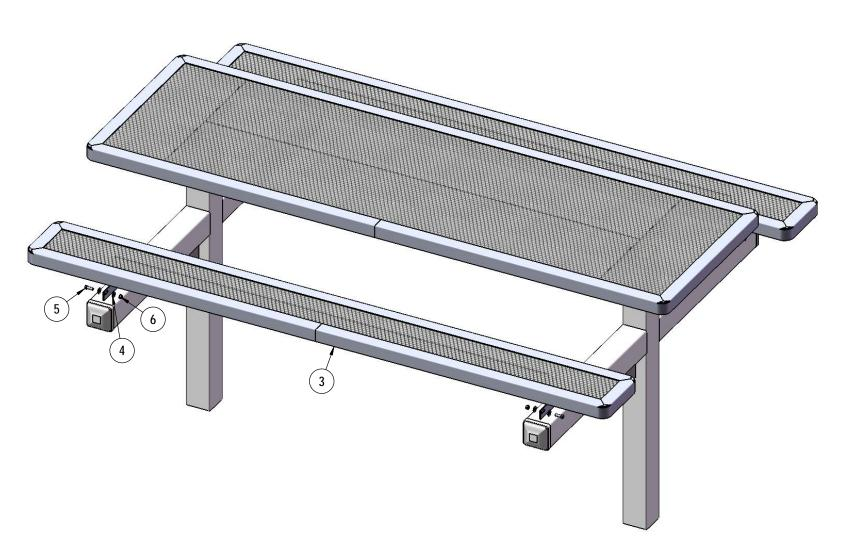


Attach the top to the post assemblies as shown using specified hardware.



1/10/2020 Page 5 of 8

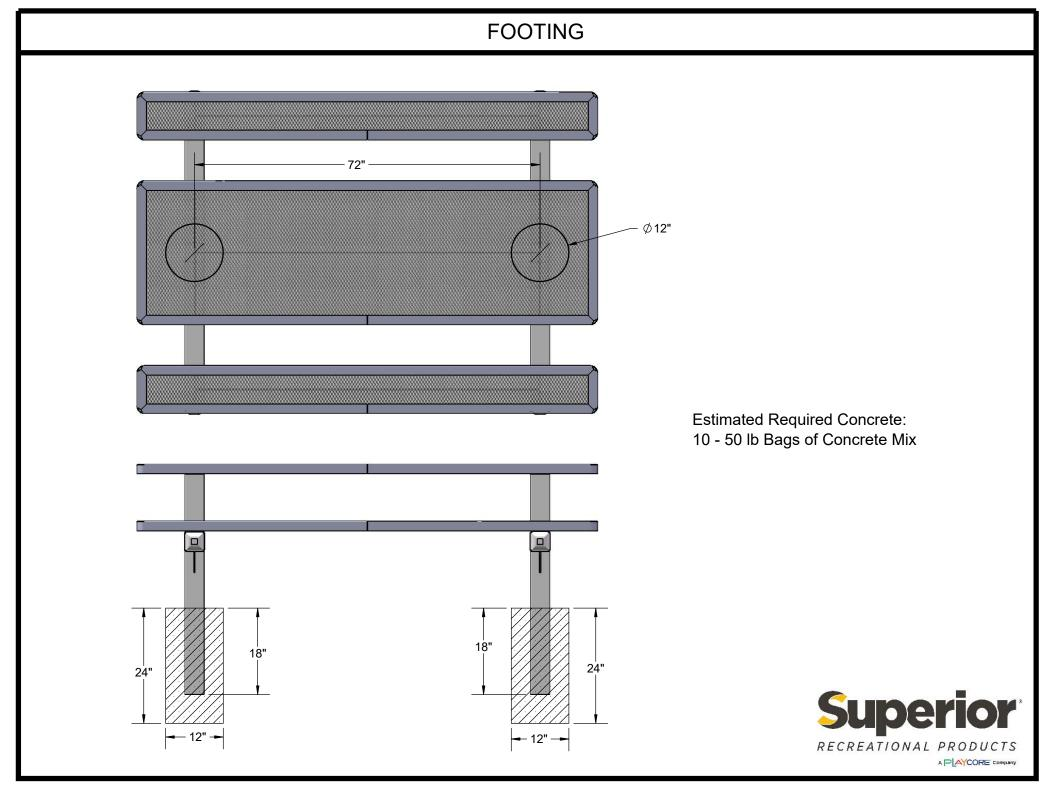
STEP 2



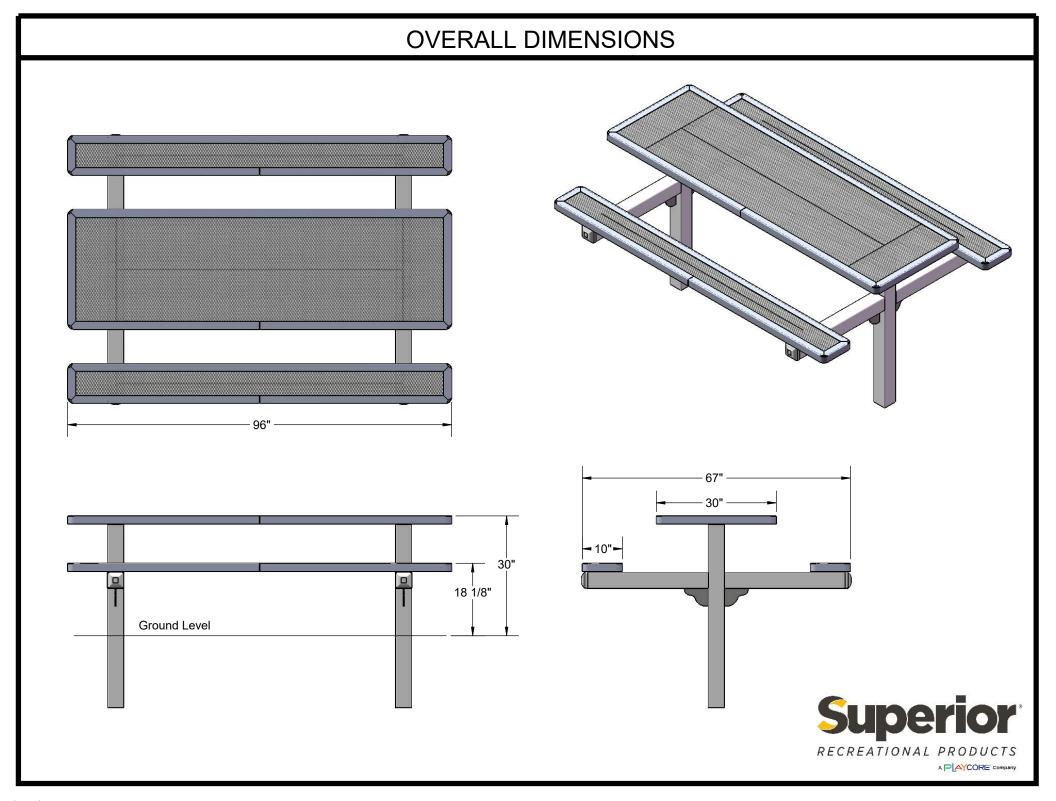
Repeat step 1 for the seats.



1/10/2020 Page 6 of 8



1/10/2020 Page 7 of 8



1/10/2020 Page 8 of 8