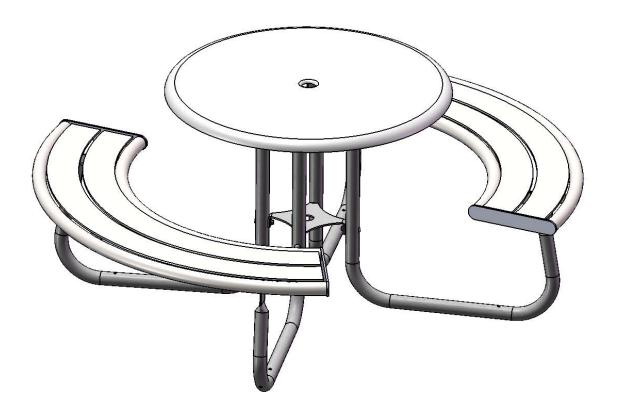
# Site Amenities-

BY SUPERIOR RECREATIONAL PRODUCTS



Model # TS36AC

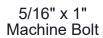


Page 1 of 8

1/3/2019

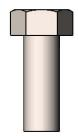
### **HARDWARE**







5/16" Washer



3/8" x 1" Machine Bolt



3/8" Washer



5/16" x 2-1/4" Carraige Bolt



5/16" Kep Nut

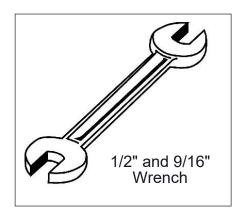


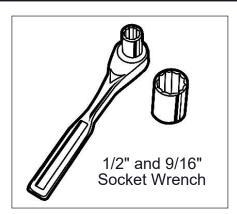
3/8" Kep Nut

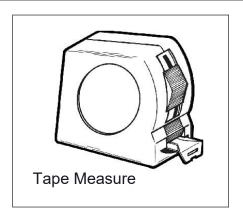


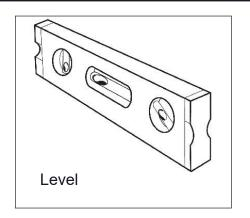
1/3/2019 Page 2 of 8

### TOOLS REQUIRED











#### PRODUCT SPECIFICATIONS

## TS36AC ACADIA PORTABLE SOLID TABLE w/2 ROUND SEATS

Top & Seats: Top is 11 gauge steel flat, spun to form. The understructure/attachment plates are fabricated from 7 gauge x 1-1/2" flat bar. Seats are fabricated from 1-5/8" x 13ga steel tube and 1/4" flat steel plate with 1/4" flat steel understructure/attachment plates. All electrically MIG welded.

Coating: Steel is sandblasted to near white condition. Coated with zinc rich epoxy primer and top coated with electrostatic powder coat, oven cured.

Frame: Table Legs are 1-5/8" OD x 13ga steel tubing. Seat attachment points are 10 gauge precision punched tabs. Top attachment points are 10 gauge x 1-1/2" steel flat bar. All electrically MIG welded.

Frame Coating: Steel is sandblasted to near white condition. Coated with zinc rich epoxy primer and top coated with electrostatic powder coat, oven cured.

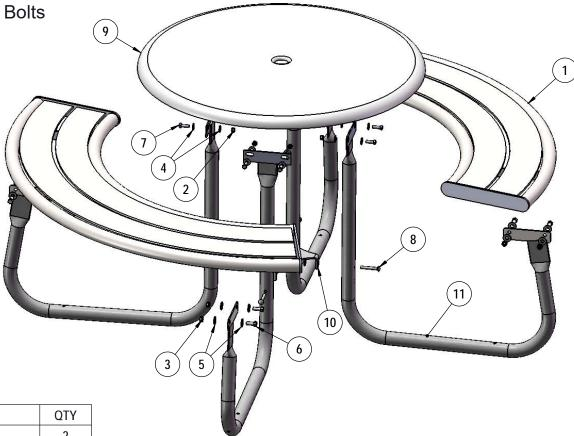
Hardware: All stainless steel hardware fasteners.

Dimensions: Top is 36" round x 30" high. Seats are 60" long x 12" wide x 18" high. Outside diameter of the 2 seat table is 68-1/2".



### COMPONENTS

Recommended Surface Mount Hardware: 5/16" x 5" Concrete Expansion Anchor Bolts (Not Included)

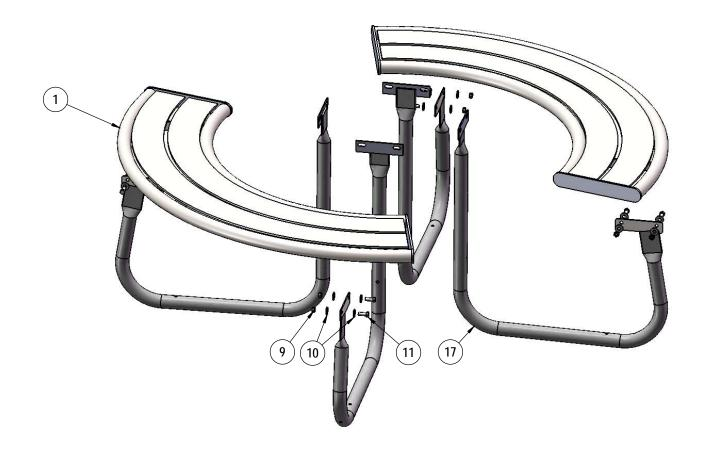


ITEM NO.	PartNo	DESCRIPTION	QTY
1	P-01-04-0388	Hartford Table Seat	2
2	33-03-0012	5/16" Kep Nut (SS)	12
3	33-03-0013	3/8" Kep Nut (SS)	8
4	33-02-0007	5/16" SS Washer	20
5	33-02-0008	3/8" Flat Washer (SS)	16
6	33-06-0056	3/8" x 1" Machine Bolt (SS)	8
7	33-05-0029	5/16" x 1" Machine Bolt (SS)	8
8	33-06-0053	5/16" x 2-1/4" Carriage Bolt (SS)	4
9	P-SN36-TU	36" Round Solid Spun Top with umbrella hole	1
10	P-01-04-0078	Spreader plate	1
11	P-01-04-0402	Hartford Leg- Welded	4
		<u> </u>	



A PLATCORE company

### STEP 1

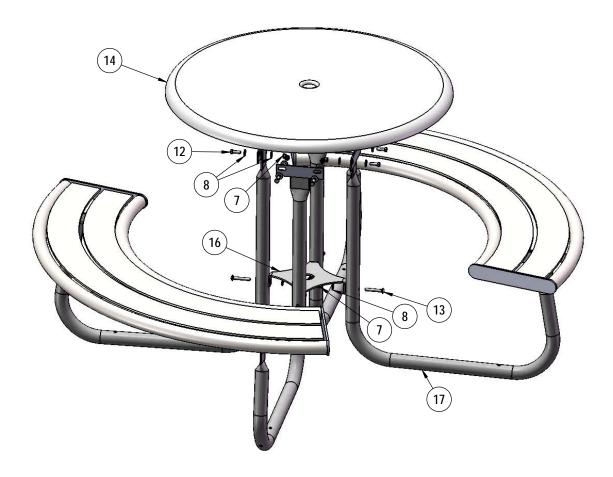


Attach the Seats to the Table Legs using the specified hardware.



1/3/2019 Page 6 of 8

### STEP 2



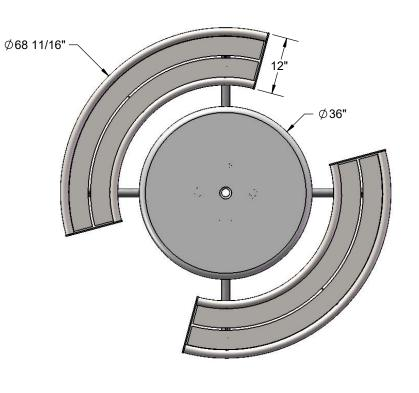
Attach the Spun top and Spreader Plate to the Table Legs using the specified hardware.



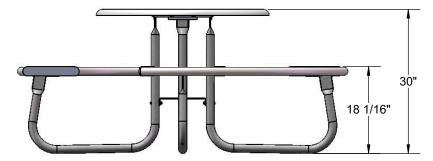
A PLAYCORE Company

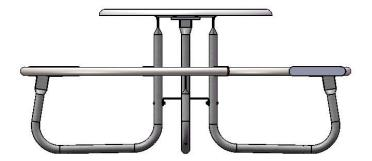
1/3/2019 Page 7 of 8

### **OVERALL DIMENSIONS**











A PLAYCORE Company

1/3/2019 Page 8 of 8