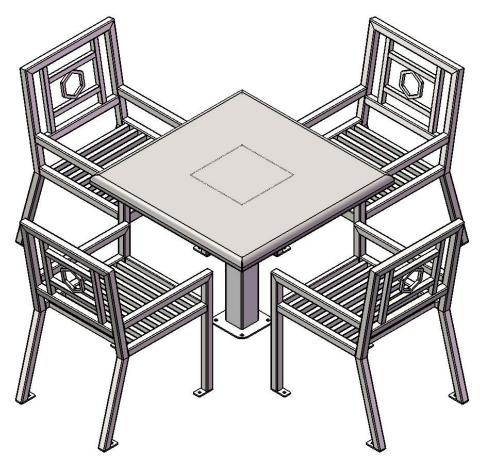
-Site Amenities-

BY SUPERIOR RECREATIONAL PRODUCTS



Model # TS36BC-CBC-SET



1/3/2019 Page 1 of 6

HARDWARE



5/16" x 1" Machine Bolt



5/16" Washer

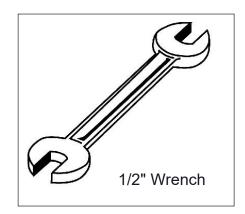


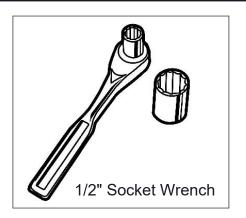
5/16" Kep Nut

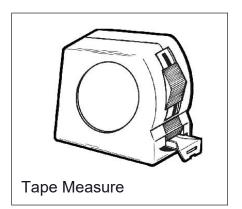


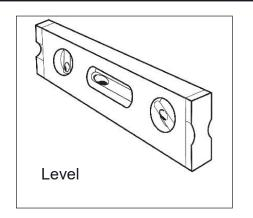
1/3/2019 Page 2 of 6

TOOLS REQUIRED











PRODUCT SPECIFICATIONS

TS36BC-CBC-SET BISCAYNE SURFACE MOUNT SOLID TABLE W/ 4 SEATS

Top & Chairs: 11 gauge steel flat, spun to form. Top is additionally supported with 7 gauge x 1-1/2" flat bar. Seats are fabricated with 2" x1" rectangular and 1" square 11 gauge steel tubing. All electrically MIG welded.

Coating: Electrostatic powder coated application oven cured.

Frame: Table support column is 4" x 4" x 11 gauge pre-galvanized structural steel tubing. Seat backs and legs are fabricated from 1-1/2" square 11 gauge steel tubing. Table top attachment structure is fabricated from 1-1/2" x 1-1/2" x 7 gauge structural steel flat bar. Table surface mount plates are 8" x 8" x 1/4" thick. Seat surface mount plates are 1-1/2" x 3" x 1/4" thick. All electrically MIG welded.

Frame Coating: Steel is sandblasted to near white condition. Coated with zinc rich epoxy primer and top coated with electrostatic powdercoat, oven cured.

Hardware: All stainless steel hardware fasteners.

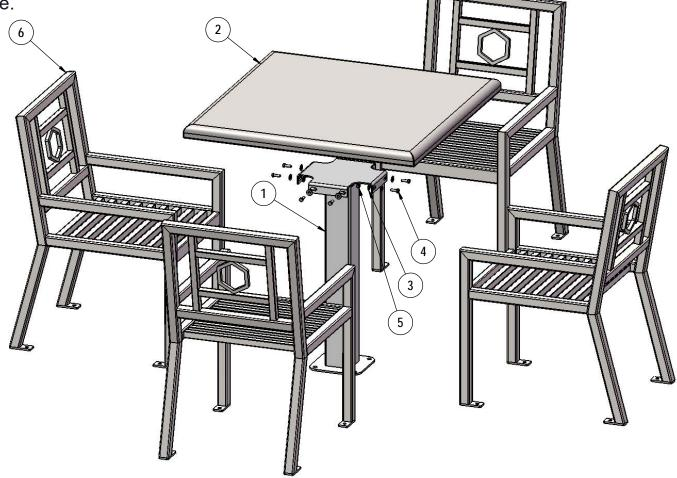
Dimensions: Top is 36" square x 30" high. Seats are 21" long x 25-3/4" wide x 36" high. Outside to outside dimensions of 4 seats table is 86" x 86".



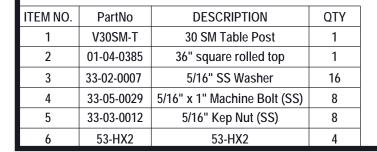
1/3/2019 Page 4 of 6

COMPONENTS

Attach the 36" Square Table to the Table Post as shown using the specified hardware.

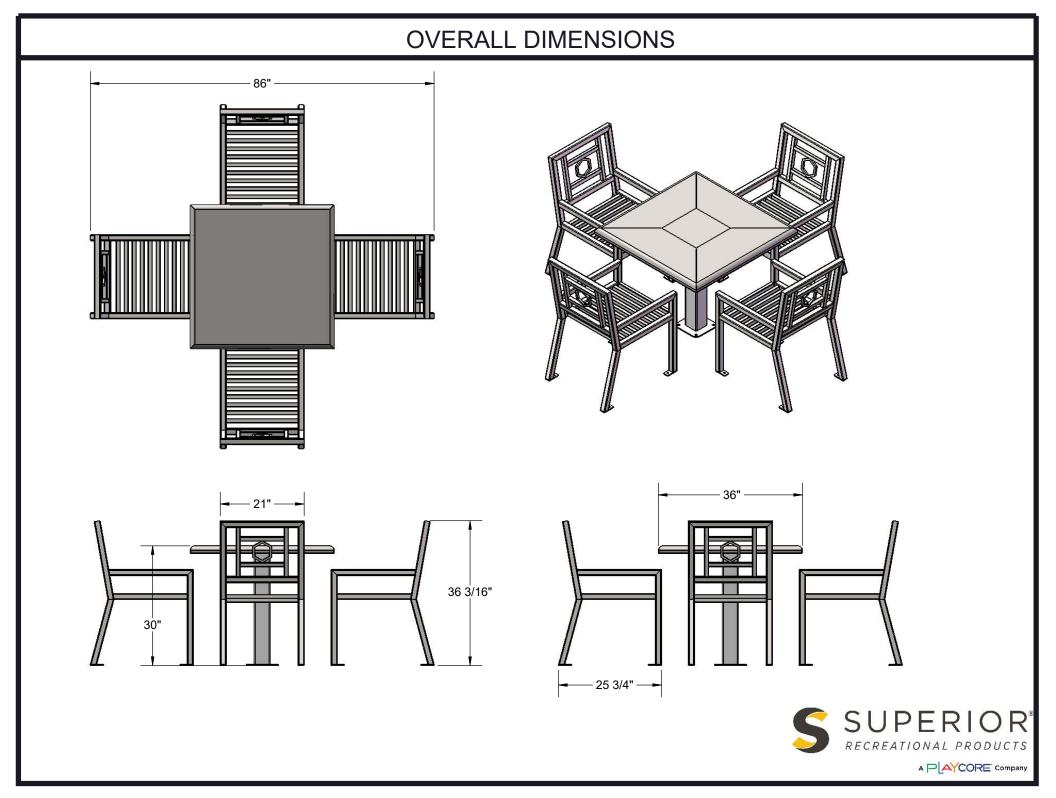


Recommended Surface Mount Hardware: 3/8" x 3" Concrete Expansion Anchor Bolts (Not Included)





1/3/2019 Page 5 of 6



1/3/2019 Page 6 of 6