-Site Amenities-

BY SUPERIOR RECREATIONAL PRODUCTS



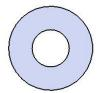
Model # TS46RACS-3



HARDWARE



5/16" X 1" Machine Bolt



5/16" Washer



5/16" Kep Nut



3/15/2019 Page 2 of 9

PRODUCT SPECIFICATIONS

TS46RACS-3 46" ROUND PORTABLE TABLE WITH 4 SEATS

Top & Seats: 11 gauge die formed angle frame 1"x1-7/8" with 3" radius on the seat corners. A 12 gauge piece of sheet steel is precision punched with a 5/8" hole to create the punched hole pattern. The understructure/attachment plates are fabricated from 7 gauge x 1-1/2" flat bar. Top is additionally supported to the outer frame with 7 gauge x 1-1/2" flat bar. Electrically MIG welded.

Coating: Oven fused functionalized polyethylene copolymer-based thermoplastic. Fluidized bed coating application with superior mechanical performance, impact resistance and UV-stability.

Frame: 1-5/8" O.D. x 14 gauge pre-galvanized structural steel tubing. Brace attachment points are 1-1/2"x2"x3/16" steel flat bar. Cross braces 1" O.D. x 16 gauge pre-galvanized structural steel tubing. Top is attached with 7 gauge 2"x2" die formed angle. Seat mounting points are 7 gauge x 1-1/2" die stamped steel flat bar. Legs are bent over a mandrel through the bend radius producing a wrinkle free bend. All electrically MIG welded.

Frame Coating: Electrostatic powder coated application oven cured.

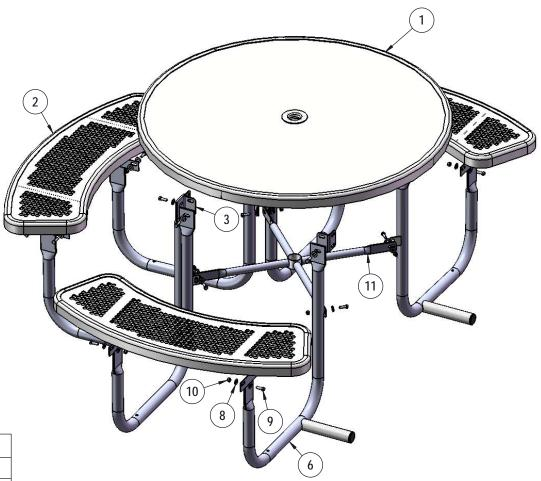
Hardware: All stainless steel hardware fasteners.

Dimensions: Top is 46" round x 30-1/8" high. Seats are 12" wide x 41-1/2" long x 18-1/4" high. Outside to outside dimensions of seat table is 64-11/16" x 83-1/4".



3/15/2019 Page 3 of 9

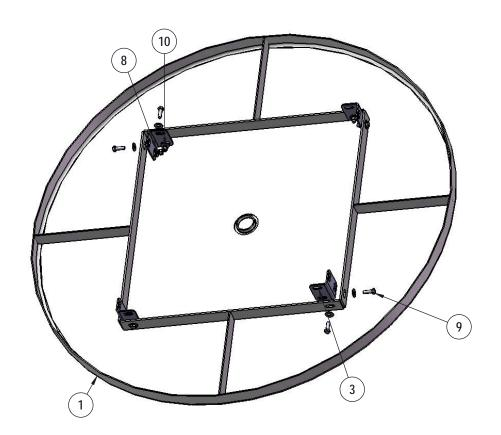
COMPONENTS



ITEM NO.	PartNo	DESCRIPTION	QTY
1	T-SD46RD-T	46" Round Solid Top	1
2	T-P36RD-S	3' Punched Round Seat	3
3	P-01-04-0121	358 Extension Tab	4
4	P-V358-L	358 Vinyl Leg L	2
5	P-V358-R	358 Vinyl Leg R	2
6	P-01-04-0441	358 Vinyl Leg RH	1
7	P-01-04-0440	358 Vinyl Leg LH	1
8	33-02-0007	5/16" SS Washer	60
9	33-05-0029	5/16" x 1" Machine Bolt (SS)	30
10	33-03-0012	5/16" Kep Nut (SS)	30
11	P-01-04-0122	358 Crossbrace w/ Umbrella Tube	1

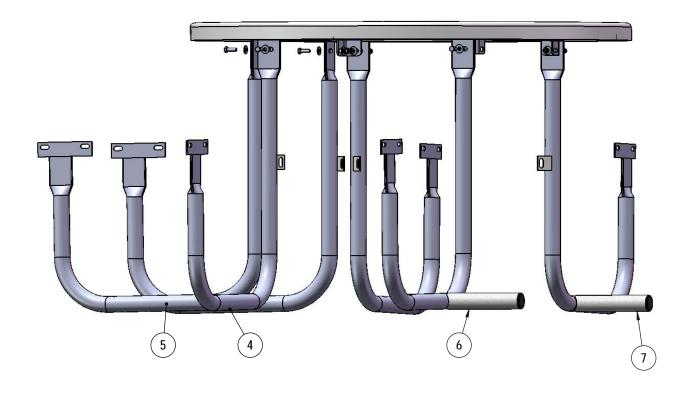


Attach the Extension Tabs to the 46" Round Top using specified hardware.





3/15/2019 Page 5 of 9



Attach the Legs to the Extension Tabs using specified hardware.



3/15/2019 Page 6 of 9



Attach the Crossbrace between the table legs as shown using specified hardware.



A PLAYCORE Company

3/15/2019 Page 7 of 9

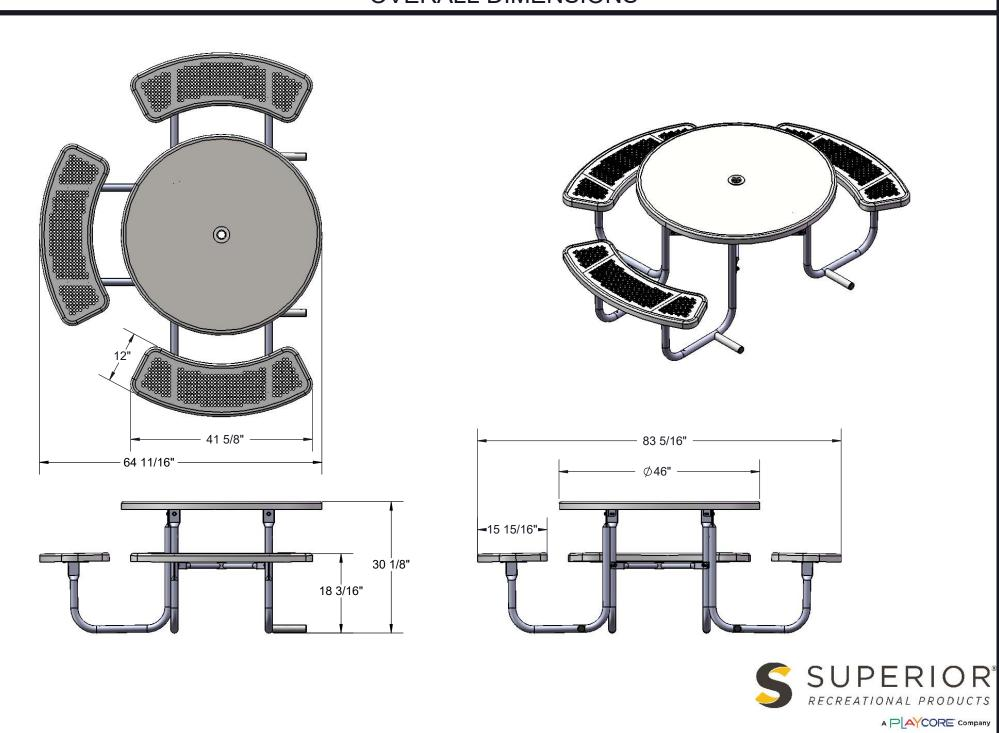


Attach the 3' Seats to the Legs using specified hardware.



A PLAYCORE Company

OVERALL DIMENSIONS



3/15/2019 Page 9 of 9