





Wall Rack

Bike owners like this option as well for garage and home storage. The rubber coating keeps bikes from getting scratched. Two bikes can be hung up and locked securely, as the Wall Rack is fully U-Lock compatible. The Wall Rack keeps bikes off the ground and out of the way, and provides a secure, space-efficient way to store them.





Shares nicely.

The Wall Rack is an ideal solution for indoor car parking stalls





FINISH OPTIONS

PVC Dip



Submittal Sheet



1" OD 11 gauge tube

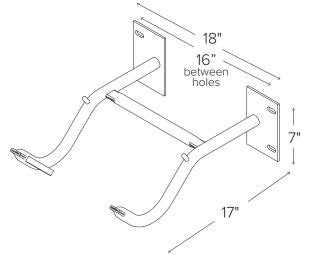
Black Rubber Dip (plastisol)

2 Bikes

CAPACITY

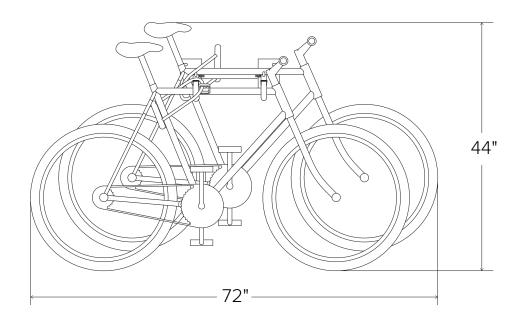
MATERIALS

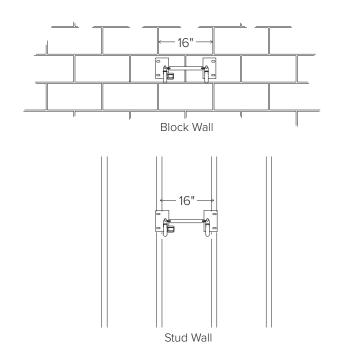
FINISHES

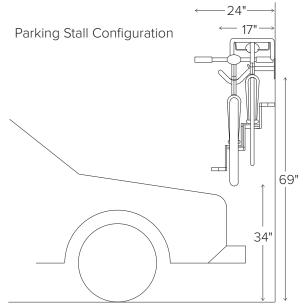






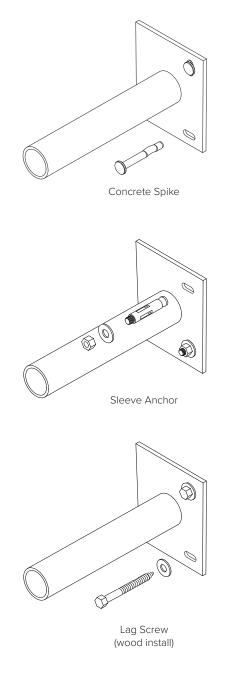






Wall Racks cannot be stacked on top of each other







Titen Anchor



Wedge Anchor



TOOLS NEEDED

Tape Measure Marker or Pencil Masonry Drill Bit Drill (Hammer drill recommended) Hammer Wrench or ratchet 9/16" Level

RECOMMENDED BASE MATERIAL

Solid concrete is the best base material. Brick, block, and wood stud walls may be acceptable. Metal stud walls are not an acceptable material for installation. Before installing make sure nothing is behind the wall that could be damaged by drilling and that the base material is strong enough to support a fully loaded rack. Tell your Dero representative what kind of base material you are installing the Wall Rack into so the proper anchors can be shipped with the rack.

